### GLOBAL BLOBAL BL

Ī

1811

H

翻曲



# The 2017 Government Report

The government report is designed to help government officials better understand the challenges they face as they create and improve their Business Immigration and Residence & Citizenship schemes. Every year we highlight key trends and analyze the inner workings of programs around the world. This year's government report will include key insights on Citizenshipby-Investment and Innovative Start-up schemes and how to make them more efficient.

### **OUR EXPERTIZE**

What distinguishes STC's approach to program-building is that we focus on understanding a country's economy and how to better serve its objectives through Business Immigration or Residence & Citizenship programs. We are essentially focused on helping countries achieve sustainable economic growth, rather than just channelling foreign investment. Our vast annual database and research enables us to gain a deeper understanding of how an economy should function. Our expertise enables us to advise governments on a wide range issues, from Citizenshipby-Investment schemes to Brain-Drain focused programs. We have adapted economic principles to program building that have yet to be used by others, and introduced ground-breaking concepts (such as our use of post-landing programs to multiply the overall economic benefits of Business Immigration programs).



# Content





Addressing critics







## GLOBAL RESIDENCE Government Report 2017







30. Application Processing Time

71. Post -Landing settlement programs



# **Types of Programs**

The difference between Business Immigration programs and Residence & Citizenship schemes are not always clear and can overstep at some points. Residence and Citizenship will emphasize the capital of the investor and his relocation will lean

## **RESIDENCE & CITIZENSHIP**

Donation		Donation to the go
Living Cost		Proof of sufficient minimum tax cont
Real Estate	General	Purchase or long-t
Investor	Targeted	Purchase or long-t specific properties
Passive Investor	Low Risk	Invest in governme deposit for an esta
	At Risk	Invest passively in fund for an establi
Business	Passive	Invest in an existir
Investor	Active	Buy an existing bu involved with the c
Entrepreneur	Active	Start a business w
Innovative Start-up	Active	Start an innovative

### **BUSINESS IMMIGRATION**

Additional sch	emes that w	ve have developed th			
Trade AgentActiveFacilitate trade a					
		governments.			
Export Agent	Active	Annually export a c			

towards partial. A Business Immigration scheme, on the other hand, will emphasize the investor's business ability, and his relocation will lean towards complete.

vernment or an authorized fund.

means of subsistence. Can be associated with a ribution.

erm lease of a property.

erm lease of a property in specific areas or/and .

ent bonds, guaranteed government fund or bank ablished number of years.

a business venture or a privately run investment shed number of years.

ng business (shares of a private or public company).

isiness (partial or complete ownership) and is actively operation.

with the condition of job creation.

ve business.

hat would fall into Business Immigration d contracts between local and foreign companies/

certain amount of local goods.

# **Key Indicators**

Before building a business immigration scheme, a government needs to establish its needs. Key indicators are used to assess whether an economy will need an injection of capital, job creation, a lowering of the national debt, etc. We must stress that these data are for demonstration purposes; as a government, you will gather your own data based on the relevant area of influence, like metropolitan regions or groups of rural areas. Immigration policies should preferably target specific regions in order to be more efficient. Policies that are applied to a country as a whole are very inefficient as a solution.

### CAPITAL INJECTION INTO THE PROPERTY MARKET

Real Estate schemes are usually very attractive for HNWI, as they retain ownership of the investment and because the property can also serve a purpose. Nevertheless, it's not something that should normally be in place. We will not discuss at length how important it is to have an affordable property market in order for your economy to remain

### competitive.

Business immigration schemes will usually require the foreigner to live or work in the country and will eventually acquire some sort of accommodation in the territory. Therefore, most business immigration schemes will affect your property market. They are only a few cases where a Real Estate scheme can be interesting for a country:

- You need to strengthen the property market in certain areas and the program will only apply to specific regions. The program will usually last for a finite period of time, and you will need to keep close watch on real estate prices to make sure the market doesn't overheat. This can be a shortterm solution to address certain cities suffering from population decreases and maintain a stable property market.
- Taxes related to real estate are a significant proportion of your government revenue. This is usually the case for jurisdictions where

no taxes are levied on income. The property tax or transfer tax/stamp duty is high, and foreigners buying a property amounts to a significant cash contribution.

• You segregate properties on offer to the foreign investor so that the

### **REAL ESTATE INDEX**

AngolaLuarAnguillaTheAntigua and BarbudaSaint BarbudaArgentinaBuer BuerAustraliaBrisk	orra la Vella 8,4 nda 20,5 Valley 4,3 t John's 8,2 nos Aires 13,4	2 44% 2 290% 2 56% 2 102%	2.56% 3.51% 7.88% 8.07% 6.26%	3% of rental value* \$882.65 15% of rent paid 0.75% 0.3%	5% 4%* 2% 17.5%*	10% 13% 15%*	12.225% 0%* 0%
AngolaLuarAnguillaTheAntigua and BarbudaSaint BarbudaArgentinaBuerAustraliaBrisk AustraliaAustraliaMelt AustraliaAustraliaSydr AustriaAzerbaijanBaku	nda 20,5 Valley 4,3 t John's 8,2 nos Aires 13,2	2 290% 2 56% 2 102%	7.88% 8.07%	15% of rent paid 0.75%	2%	15%*	
AnguillaTheAntigua and BarbudaSaint BarbudaArgentinaBuer BuerAustraliaBrist BristAustraliaMelt AustraliaAustraliaSydr AustriaAzerbaijanBaku	Valley 4.3 t John's 8,2 nos Aires 13,4	2 56% 2 102%	8.07%	0.75%			0%
Antigua and Barbuda Saint Barbuda Buen Augentina Buen Australia Brisk Australia Melk Australia Sydr Austria Vien Azerbaijan Baku	t John's 8,2 nos Aires 13,4	2 102%			17.5%*		
Barbuda Argentina Buer Australia Brisk Australia Melt Australia Sydr Austria Vien Azerbaijan Baku	nos Aires 13,2		6.26%	0.3%		\$2500*	0%
AustraliaBriskAustraliaMeltAustraliaSydrAustriaVienAzerbaijanBaku	0.			Ŭ	10%	0%	0%
Australia Melt Australia Sydr Austria Vien Azerbaijan Baku		11 332%	3.68%	0.95%*	5.3%	35%	0%
Australia Sydr Austria Vien Azerbaijan Baku	bane 6,9	7 53%	5.49%	0.5654%*	3.75%	Income Tax	0%
Austria Vien Azerbaijan Baku	bourne 7,6	2 57%	4.74%	0.6665%*	5.5%	Income Tax	0%
Azerbaijan Baku	ney 12,3	94%	4.18%	0.9935%*	4.05%	Income Tax	0%
	ina 13,7	72 83%	2.58%	0.6%	3.5%	Income Tax*	0%
Bahamas Nass	u 19,9	94 231%	5.6%	0.4%	0%	25%	0%
	sau 4,3	7 41%	16.93%	0.625%*	10%	0.5% of rental Income Tax*	
Bahrain Man	iama 3,8	7 33%	11.82%	10% of rental Income Tax	1.7%	0%	0%
Bangladesh Chitt	tagong 8,3	3 127%	4.02%	12% of rental value	8%	Income Tax	15%
Bangladesh Dhal	ka 14,0	6 192%	3.16%	12% of rental value	8%	Income Tax	15%
Barbados Bridg	getown 14,5	53 166%	3.86%	0.45%*	3.5%*	15%	0%
Belgium Brus	ssels 7,4	2 47%	5.33%	1.62% of Rental Income Tax*	12.5%	Income Tax*	0%
Bermuda Ham	hilton 6,0	7 56%	11.43%	12% of rent value*	4%*	8%*	0%
Bolivia La P		6 113%	5.9%	0.115369%	3%	13%	0%

sales don't mingle with the rest of your property market. Properties are usually in the form of luxury villas or condos that are only accessible through the program and through licensed promoters. Government Report 2017

COUNTRY	CITY	PRICE TO INCOME	MORTGAGE AS % OF INCOME	GROSS RENTAL YIELD	PROPERTY TAX RESIDENTIAL (HOME)	TRANSFER TAX RESIDENTIAL	RENTAL INCOME TAX ON RESIDENTIAL PROPERTY	CAPITAL GAIN TAX ON MAIN RESIDENCE
Brazil	Belo Horizonte	18,46	264%	4.04%	1.97%	3%	Income Tax	Income Tax
Brazil	Brasilia	15,76	208%	3.37%	0.3%	3%	Income Tax	Income Tax
Brazil	Rio de Janeiro	20,85	272%	4.66%	1.0658%	2%	Income Tax	Income Tax
Brazil	Sao Paulo	18,99	253%	4.37%	1.015%	3%	Income Tax	Income Tax
British Virgin Islands	Road town	9,29	60%	6.15%	50\$+1.5% of rental value	12%	1.5%	
Bulgaria	Sofia	9,19	77%	5.35%	730\$+0.5515%	2.5%	10%	0%
Cambodia	Phnom Penh	21,27	224%	8.52%	0.1%	4%	10%	0%
Canada	Montreal	6,55	43%	5.18%	0.8265%	1.5%*	Income Tax	0%
Canada	Toronto	8,46	55%	5.09%	0.688%	1.25%*	Income Tax	
Canada	Vancouver	13,17	86%	4.04%	0.3166%	2%*	Income Tax	0%
Cape Verde	Praia	21,2	229%	5.38%	0.31875%	1.5%	Income Tax	1%
Cayman Islands	George Town	3,82	31%	16.7%	0%	7.5%	0%	0%
Chile	Santiago	12,02	94%	4.65%	1.168%	0.2%	Income Tax	50% of Income Tax
China	Beijing	33,69	269%	2.18%	1.2%*	3%*	Income Tax*	30%*
China	Changsha	5,35	42%	4.16%	1.2%*	3%*	Income Tax*	30%*
China	Chengdu	12,97	103%	2.6%	1.2%*	3%*	Income Tax*	30%*
China	Chongqing	6,31	48%	4.12%	1.2%*	3%*	Income Tax*	30%*
China	Foshan	10,13	79%	3.52%	1.2%*	3%*	Income Tax*	30%*
China	Guangzhou	25,1	214%	2.13%	1.2%*	3%*	Income Tax*	30%*
China	Hangzhou	19,13	156%	2.44%	1.2%*	0%*	Income Tax*	30%*
China	Nanjing	24,29	192%	1.83%	1.2%*	3%*	Income Tax*	30%*
China	Ningbo	23,88	174%	2.38%	1.2%*	0%*	Income Tax*	30%*
China	Qingdao	25	166%	2.79%	1.2%*	3%*	Income Tax*	30%*
China	Shanghai	32,59	262%	1.99%	1.2%*	3%*	Income Tax*	30%*
China	Shenyang	11,6	96%	3.95%	1.2%*	3%*	Income Tax*	30%*
China	Shenzhen	43,96	355%	1.29%	1.2%*	3%*	Income Tax*	30%*
China	Suzhou	18,08	143%	2.35%	1.2%*	3%*	Income Tax*	30%*
China	Tianjin	25,12	218%	2.53%	1.2%*	3%*	Income Tax*	30%*
China	Wuhan	12,23	98%	2.21%	1.2%*	3%*	Income Tax*	30%*
China	Wuxi	19,03	164%	3.85%	1.2%*	3%*	Income Tax*	30%*
Colombia	Bogota	21,31	316%	4.67%	0.65%*	1.5%*	Income Tax	
Colombia	Cali	12,36	165%	5.92%	0.6%*	3.5%	Income Tax	0%
Colombia	Medellin	16,07	221%	4.28%	1.5%*	2%	Income Tax	
Comoros	Moroni	41	587%	4.36%	3000F	15%	15%	20%
Costa Rica	San Jose	9,67	116%	8.42%	0.25%	1.5%	Income Tax	
Croatia	Split	17,87	147%	2.43%	0%	5%*	12%	0%
Cyprus	Nicosia	5,09		5.68%		5.28%	Income Tax+ 3%	20%*
Czech Republic	Prague	14,38	87%	3.51%	3.5\$/m2*	4%	15%	0%
Denmark	Copenhagen	8,36	53%	5.28%	340\$+3.4% of land value	0.6%	Income Tax	
Dominica	Roseau	6,5	52%	12.9%	1.25%	10%*	Income Tax	0%
Dominican republic	Santo Domingo	13,83	183%	7.71%	1%*	3%	27%	25%

COUNTRY	СІТҮ	PRICE TO INCOME	MORTGAGE AS % OF INCOME	GROSS RENTAL YIELD	PROPERTY TAX RESIDENTIAL (HOME)	TRANSFER TAX RESIDENTIAL	RENTAL INCOME TAX ON RESIDENTIAL PROPERTY	CAPITAL GAIN TAX ON MAIN RESIDENCE
Ecuador	Quito	15,2	188%	6.58%	0.65%	1%	Income Tax	10%
Egypt	Cairo	11,5	152%	7.12%	10% of rental value	2.5%	1/2 of Income Tax	
El Salvador	San Salvador	14,47	154%	6.16%	\$230	3%	Income Tax	10%
Ethiopia	Addis Ababa	21,51	270%	11.23%	5\$	6%	Income Tax	15%
Fiji	Suva	7,78	70%	18.81%	2.47%	3%	Income Tax	0%
Finland	Helsinki	10,4	60%	3.28%	0.37%	4%*	34%	0%
France	Nice	11,62	75%	3.08%	25.54% of rental valuation*	5.81%	27.57%	0%
France	Paris	16,65	103%	2.64%	35.86% of Rental valuation*	5.81%	27.57%	
Georgia	Tbilisi	12,54	156%	7.96%	1%	0%	Income Tax	0%
Germany	Berlin	8,99	54%	3.6%	2.835% of land value	6%	Income Tax	12%*
Germany	Frankfurt	8,84	55%	3.61%	1.75%	6%	Income Tax	12%*
Germany	Munich	12,46	72%	2.91%	1.8725%	3.5%	Income Tax	12%*
Greece	Athens	10,33	80%	4.32%	15€/m2 + 0.5%	3.75%	Income Tax*	0%
Grenada	Saint George's	11,67	120%	8.18%	2.5%	5%*	0.5%*	0.75%*
Guatemala	Guatemala City	7,8	91%	8.73%	0.9%	3%	7%	10%
Honduras	San Pedro Sula	9,1	120%	7.19%	0.35%	1.5%	Income Tax	10%
Honduras	Tegucigalpa	9,95	118%	7.14%	0.35%	1.5%	Income Tax	10%
Hong Kong	Hong Kong	36,36	227%	2.24%	0%	4.25%	15%	0%
Hungary	Budapest	11,72	95%	5.13%	\$6.37/m2	4%	16%	0%*
Iceland	Reykjavik	6,6	63%	7.77%	0.2%	0.2%	12.5%*	0%
India	Bangalore	8,18	96%	3.46%	20% of rental value	10%	Income Tax	0%
India	Chennai	12,41	150%	2.27%	12.4% of rental value	8%	Income Tax	0%
India	Delhi	15,04	182%	2.41%	20% of rental value	8%	Income Tax	0%
India	Hyderabad	6,98	84%	4.44%	30% of rental value	8%	Income Tax	0%
India	Kolkata	11,16	130%	3.64%	40% of rental value	7%	Income Tax	0%
India	Mumbai	33,21	389%	1.96%	38.67% of rental value	10%	Income Tax	
Indonesia	Jakarta	16,51	202%	5.76%	0.2%	10%	10%	0%*
Iran	Tehran	15,04	305%	6.64%	0.2%*`	5%	Income Tax	0%
Iraq	Baghdad	8,83	153%	4.89%	10% of rental value	9%*	20%	0%
Ireland	Dublin	7,94	57%	6.14%	0.15%	1%*	Income Tax*	0%
Isle of Man	Douglas	5,87	53%	5.92%	0.4%*	0%	20%	0%
Italy	Milan	17,1	113%	2.84%	2.24€/m2+0.68%*	2%	15%	0%
Italy	Rome	21,52	141%	2.49%	3.8€/m2 + 0.6%*	2%	15%	0%
Japan	Tokyo	20,03	114%	1.93%	1.55%*	3%	Income Tax	20%
Jersey	Saint Helier	14,42	106%	4.11%	1.85 % of Rateable value	2.5%*	20%	0%
Jordan	Amman	8,4	82%	7.02%	15% of rental value	9%	Income Tax	0%
Kazakhstan	Almaty	12,41	222%	5.38%	1.5%	0%	10%	0%
Kenya	Nairobi	60,99	1082%	1.35%	0.6%	4%	10%	0%
Kuwait	Kuwait City	13,28	108%	3.54%	0%	0%	0%	0%
Laos	Vientiane	28,44	245%	9.19%	0%*	1%	10%	5%
Latvia	Riga	10,59	71%	4.99%	0.6%	2%*	10%	0%

Government Report 2017

COUNTRY	СІТҮ	PRICE TO INCOME	MORTGAGE AS % OF INCOME	GROSS RENTAL YIELD	PROPERTY TAX RESIDENTIAL (HOME)	TRANSFER TAX RESIDENTIAL	RENTAL INCOME TAX ON RESIDENTIAL PROPERTY	CAPITAL GAIN TAX ON MAIN RESIDENCE
Lebanon	Beirut	15,25	141%	5.87%	14% of rental value	6%	10%	10%
Libya	Tripoli	5,04	42%	13.78%	0%	0%	10%	10%
Liechtenstein	Vaduz	3,51	41%	6.92%	0%*	0%*	Income Tax	12.5%*
Luxembourg	Luxembourg City	11,7	71%	3.85%	1.75% of rental evaluation	10%*	Income Tax	0%
Macau	Macau	30,12	201%	1.56%	10% of rental value	3%	12%	
Malaysia	Kuala Lumpur	8,92	68%	5.21%	4% of rental value	3%	Income Tax	0%
Malta	Valletta	27,43	222%	2.1%		5%	15%	
Mauritius	Port Louis	9,33	100%	5.07%	28% of rental value	10%	15%	0%
Mexico	Mexico City	9,92	123%	6.65%	1.2%	3%	Income Tax - 35%	
Monaco	Monaco	49,69	338%	2.75%	0%	6.5%	1%	0%
Mongolia	Ulaanbaatar	14,5	180%	10.81%	1%	2%	10%	2%
Morocco	Casablanca	14,58	120%	4.81%	17.5% of rental value*	5%*	Income Tax	20%*
Morocco	Dakhla	24	252%	5.9%	17.5% of rental value*	5%*	0%*	0%*
Netherlands	Amsterdam	10,12	64%	5.11%	0.049% + €440	2%	30%*	0%
New Zealand	Auckland	9,86	77%	4.22%	\$350+ 0.25%*	0%*	Income Tax	
Nicaragua	Managua	3,86	39%	17.74%	1%	4%	10%	30%
Nigeria	Lagos	10,64	217%	10.76%	0.132%	15%	10%	10%
Norway	Oslo	10,48	66%	3.46%	0.2%	0.7%	24%	24%
Oman	Muscat	3,6	28%	8.74%			5%	
Pakistan	Karachi	8,5	115%	6.33%	18% of rental value	7.5%	20%	0%
Pakistan	Lahore	13,61	172%	3.07%	18% of rental value	7.5%	20%	
Panama	Panama City	12,66	105%	11.5%	2.1%	2%		10%
Paraguay	Asuncion	10,05	142%	7.31%	1%	1.8%	Income Tax	Income Ta
Peru	Lima	14,79	181%	6.16%	1%	3.3%	5%	5%
Philippines	Manila	13,6	147%	6.5%	2%	1.5%		
Portugal	Lisbon	14,34	92%	4.25%	0.8%*	6%	28%	0%
Qatar	Doha	6,36	49%	9.33%			10%	
Romania	Bucharest	10,91	86%	5.28%	0.26%	1.5%	16%	0%
Russia	Moscow	20,92	296%	4.01%	1.4%*	\$1000	13%	
Russia	Saint Petersburg	14,44	205%	5.26%	1%	\$1000	13%	0%
Saint Kitts and Nevis		12,5	164%	6.54%	0.2%	22%*	0%	
Saint Lucia	Castries	4,16	50%	8.55%	5% of rental value	5%*	Income Tax + 2% of contract value	0%
Saudi Arabia	Jeddah	3,52	29%	8.03%	0%	0%	20%	0%
Saudi Arabia	Riyadh	2,41	18%	9.02%	0%	0%	20%	0%
Seychelles	Victoria	28,34	284%	21.98%	0%*	6.5%	25%*	0%
Singapore	Singapore	21,2	132%	2.74%	16% of rental valuation	5%*	Income Tax + 4.4%*	0%
Slovakia	Bratislava	11,27	68%	4.79%	€7/m2 + 1.15% of land value		Income Tax	
South Africa	Cape Town	6,01	72%	7.94%	0.6397%	11%*	Income Tax	0%*

COUNTRY	CITY	PRICE TO INCOME	MORTGAGE AS % OF INCOME	GROSS RENTAL YIELD	PROPERTY TAX RESIDENTIAL (HOME)	TRANSFER TAX RESIDENTIAL	RENTAL INCOME TAX ON RESIDENTIAL PROPERTY	CAPITAL GAIN TAX ON MAIN RESIDENCE
South Africa	Johannesburg	2,8	33%	11.53%	0.6916%	11%*	Income Tax	0%*
South Korea	Busan	8,54	61%	2.55%	0.7%	5%	Income Tax	0%
South Korea	Seoul	18,07	124%	2.13%	0.68%	5%	Income Tax	0%
Spain	Barcelona	11,83	76%	4.02%	0.75%*	10%	Income Tax	0%*
Spain	Madrid	11,22	68%	4.1%	0.51%*	6%	Income Tax	0%*
Sri Lanka	Colombo	22,94	316%	5.67%	35% of rental value	4%	18%	0%
Sweden	Stockholm	15,47	92%	2.66%	0.75%*	4.25%	30%	22%
Switzerland	Geneva	10,8	64%	3.18%	0.1%*	3%	Income Tax	0%*
Switzerland	Lausanne	10,74	64%	2.87%	0.15%*	3.3%	Income Tax	14%
Switzerland	Zurich	10,05	58%	2.96%	0%*	0.15%	Income Tax	35%
Syria	Aleppo	53,57	620%	3.27%	50% of rental value	25%	Income Tax	15%
Syria	Damascus	37,75	360%	3.16%	50% of rental value	25%	Income Tax	15%
Taiwan	Kaohsiung	7,39	45%	1.83%	1.2%*	6.1%*	Income Tax	10%*
Taiwan	Taichung	18,02	115%	1.42%	1.2%*	6.1%*	Income Tax	10%*
Taiwan	Taipei	15,12		1.59%	1.2%*	6.1%*	Income Tax	10%*
Tanzania	Dar es Salaam	10,07	184%	13.7%	0.15%	1%	10%	10%
Thailand	Bangkok	19,92	162%	4.2%	12.5% of rental value	3%	Income Tax - 30%	
Tunisia	Tunis	12,11	115%	4.6%	0.3%	5%	70% of Income Tax	10%
Turkey	Istanbul	12,41	166%	4.66%	0.6%	4%	1/2 of Income Tax	
Turks and Caicos Islands	Cockburn Town	6,67	35%	8.1%	0%	10%	0%	0%
Turks and Caicos Islands	Providenciales	9.47	81%	6.11%		6.5%		
UAE	Abu Dhabi	4,79	37%	10.15%	3% of rental Value	2%	0%	0%
UAE	Dubai	5,76	43%	9.39%	5% of rent valuation*	4%		
UK	London	27,09	186%	2.48%	£1862.40	10%	Income Tax	0%
Ukraine	Kiev	22,91	531%	5.48%	1%	1%	19.5%	
Uruguay	Montevideo	19,49	198%	4.67%	0.5%*	4%	10.5%	12%
US Virgin Islands	Charlotte Amalie	5,68	41%	5.67%		2%	Income Tax	20%
USA	Boston	7,7	55%	5.49%	1.059%	0.456%	Income Tax	20%
USA	Los Angeles	5,88	42%	8.14%	1.205%	0.56%	Income Tax	20%
USA	Miami	6,47	48%	7.69%	1.28%	6%	Income Tax	20%
USA	New York	12,67	92%	5.1%	1.925%	2.82%	Income Tax	20%
USA	San Francisco	12,13	86%	6.28%	1.18%	0.86%	Income Tax	20%
Uzbekistan	Tashkent	16,46	274%	6.97%	2.5%	0%*	7.5%	Income Tax
Vanuatu	Port Vila	34	306%	7.17%	5.5% of rental valuation	7%	6.25%*	0%
Venezuela	Caracas	252	5857%	3.3%	0.48%	1.1%	Income Tax	
Venezuela	Maracaibo	163	5400%	3.28%	0.48%	1.1%	Income Tax	0%
Vietnam	Hanoi	37,15	388%	3.65%	0.15%	0.5%	Income Tax	Income Tax
Vietnam	Ho Chi Minh City	21,67	224%	4.84%	0.15%	0.5%	Income Tax	Income Tax

### **GLOBAL RESIDENCE** Government Report 2017

### You can access the full index and notes at http://globalresidenceindex.com/hnwi-index/real-estate-index/

### CAPITAL INJECTION INTO THE PRIVATE SECTOR

Facilitating access to capital for the private sector can take many forms. It can be done via Active or Passive investment schemes, depending who assumes the risk (the investor or your government). Being first on the lists below is not necessary a good thing; capital can also be too accessible. We suggest Switzerland as a standard to follow.



### **VENTURE CAPITAL AVAILABILITY**

In your country, how easy is it for start-up entrepreneurs with innovative but risky projects to obtain equity funding? [1 = extremely difficult; 7 = extremely easy]

RANK	COUNTRY	SCORE
1	Qatar	4,9
2		4,8
3	Singapore	4,8
4	US	4,7
5	Finland	4,6
6	Malaysia	4,6
7	UAE	4,5
8	Luxembourg	4,4
9	India	4,4
10	Norway	4,3
11	Hong Kong	4,3
12	UK	4,2
13	Taiwan	4,2
14	China	4,2
15	Sweden	4,1
16	New Zealand	4,1
17	Switzerland	4,1
18	Bahrain	3,8
	Belgium	
19 20	Indonesia	3,8
20		3,8
	Germany	3,8
22	Panama Netherlands	3,8
23		3,7
24	Jordan Estonia	3,6
25		3,6
26	Japan	3,6
27	Iceland	3,6
28	France	3.5
29	Lebanon	3,5
30	Oman Thailand	3.5
31		3,5
32	Saudi Arabia Canada	3.5
33		3,4
34	Czech Republic	3,4
35	Ethiopia	3,4
36	Tajikistan	3,3
37	Rwanda	3,3
38	Ireland	3,2
39	Peru	3,2
40	Kuwait	3,2
41	Spain	3,2
42	Chile	3,2
43	Vietnam	3,2
44	Australia	3,2
45	Liberia	3,2
46	Austria	3,1

RANK	COUNTRY	SCORE
47	Bulgaria	3,1
48	Azerbaijan	3,1
49	Slovakia	3,1
50	Macedonia	3
51	Lithuania	3
52	Malta	3
53	South Africa	3
54	Guatemala	3
55	Bhutan	3
56	Sri Lanka	3
57	Mexico	3
58	Denmark	3
59	Portugal	3
60	Hungary	3
61	Brunei	3
62	Mauritius	3
63	Lao	2,9
64	Kenya	2,9
65	Philippines	2,9
66	Cambodia	2,9
67	Montenegro	2,9
68	Pakistan	2,9
69	Colombia	2,8
70	Honduras	2,8
71	Uruguay	2,8
72	Botswana	2,8
73	Armenia	2,8
74	Cape Verde	2,8
75	Slovenia	2,8
76	South Korea	2,7
77	Côte d'Ivoire	2,7
78	Turkey	2,7
79	Latvia	2,7
80	Bolivia	2,7
81	Nepal	2,7
82	Poland	2,7
83	Senegal	2,6
84	Namibia	2,6
85	Algeria	2,6
	Kyrgyz Republic	2,6
87	Russian	2,6
	Mali	2,6
89	Madagascar	2,6
90	Paraguay	2,6
91	Morocco	2,6
	Kazakhstan	2,6

RANKCOUNTRYSCORE93Tanzania2.694Georgia2.695Brazil2.596Congo DR2.597Uganda2.598Egypt2.599Dominican Republic2.5100El Salvador2.5101Bosnia and Herzegovina2.4102Gambia2.4103Cameroon2.4104Serbia2.4105Ghana2.4106Croatia2.3107Jamaica2.3108Venezuela2.3109Costa Rica2.3110Iran2.3111Tunisia2.3112Barbados2.3113Mozambique2.3114Burundi2.2115Ecuador2.2116Zambia2.2117Cyprus2.2118Gabon2.2120Argentina2.1121Nicaragua2.1122Trinicad and Tobago2.1123Ukraine2.1124Albania2125Romania2.1126Lesotho2.1127Sierra Leone2.1128Mauritania2130Nigeria2131Italy2132Chad2133Moldova2134Mongolia1			
94         Georgia         2.6           95         Brazil         2.5           96         Congo DR         2.5           97         Uganda         2.5           98         Egypt         2.5           99         Dominican Republic         2.5           100         El Salvador         2.5           101         Bosnia and Herzegovina         2.5           102         Gambia         2.4           103         Cameroon         2.4           104         Serbia         2.4           105         Ghana         2.3           106         Croatia         2.3           107         Jamaica         2.3           108         Venezuela         2.3           109         Costa Rica         2.3           110         Iran         2.3           111         Tunisia         2.3           112         Barbados         2.3           113         Mozambique         2.3           114         Burundi         2.2           115         Ecuador         2.2           116         Zambia         2.2           117         C	RANK	COUNTRY	SCORE
95         Brazil         2.5           96         Congo DR         2.5           97         Uganda         2.5           98         Egypt         2.5           99         Dominican Republic         2.5           100         El Salvador         2.5           101         Bosnia and Herzegovina         2.5           102         Gambia         2.4           103         Cameroon         2.4           104         Serbia         2.4           105         Ghana         2.4           106         Croatia         2.3           107         Jamaica         2.3           108         Venezuela         2.3           109         Costa Rica         2.3           110         Irunisia         2.3           111         Tunisia         2.3           112         Barbados         2.3           113         Mozambique         2.3           114         Burundi         2.2           115         Ecuador         2.2           116         Zambia         2.2           117         Cyprus         2.2           118         <	93	Tanzania	2,6
96         Congo DR         2,5           97         Uganda         2,5           98         Egypt         2,5           99         Dominican Republic         2,5           100         El Salvador         2,5           101         Bosnia and Herzegovina         2,5           102         Gambia         2,4           103         Cameroon         2,4           104         Serbia         2,4           105         Ghana         2,4           106         Croatia         2,3           107         Jamaica         2,3           108         Venezuela         2,3           109         Costa Rica         2,3           110         Iran         2,3           111         Tunisia         2,3           112         Barbados         2,3           113         Mozambique         2,3           114         Burundi         2,2           115         Ecuador         2,2           116         Zambia         2,2           117         Cyprus         2,2           118         Gabon         2,2           119         B	94	Georgia	2,6
97         Uganda         2.5           98         Egypt         2.5           99         Dominican Republic         2.5           100         El Salvador         2.5           101         Bosnia and Herzegovina         2.5           102         Gambia         2.4           103         Cameroon         2.4           104         Serbia         2.4           105         Ghana         2.4           106         Croatia         2.3           107         Jamaica         2.3           108         Venezuela         2.3           109         Costa Rica         2.3           110         Iran         2.3           111         Tunisia         2.3           112         Barbados         2.3           113         Mozambique         2.3           114         Burundi         2.2           115         Ecuador         2.2           116         Zambia         2.2           117         Cyprus         2.2           118         Gabon         2.2           119         Bangladesh         2.2           120 <t< td=""><td>95</td><td>Brazil</td><td>2,5</td></t<>	95	Brazil	2,5
98Egypt2.599Dominican Republic2.5100El Salvador2.5101Bosnia and Herzegovina2.5102Gambia2.4103Cameroon2.4104Serbia2.4105Ghana2.4106Croatia2.3107Jamaica2.3108Venezuela2.3109Costa Rica2.3110Iran2.3111Tunisia2.3112Barbados2.3113Mozambique2.3114Burundi2.2115Ecuador2.2116Zambia2.2117Cyprus2.2118Gabon2.2119Bangladesh2.2120Argentina2.1122Trinidad and Tobago2.1123Ukraine2.1124Albania2.1125Romania2.1126Lesotho2.1127Sierra Leone2.1128Mauritania2129Benin2130Nigeria2133Moldova2134Mongolia1.9135Greece1.8136Malawi1.7137Zimbabwe1.7		Congo DR	2,5
99         Dominican Republic         2,5           100         El Salvador         2,5           101         Bosnia and Herzegovina         2,5           102         Gambia         2,4           103         Cameroon         2,4           104         Serbia         2,4           105         Ghana         2,4           106         Croatia         2,3           107         Jamaica         2,3           108         Venezuela         2,3           109         Costa Rica         2,3           110         Iran         2,3           111         Tunisia         2,3           112         Barbados         2,3           113         Mozambique         2,3           114         Burundi         2,2           115         Ecuador         2,2           116         Zambia         2,2           117         Cyprus         2,2           118         Gabon         2,2           119         Bangladesh         2,2           120         Argentina         2,1           122         Trinidad and Tobago         2,1	97	Uganda	2,5
100El Salvador2.5101Bosnia and Herzegovina2.4102Gambia2.4103Cameroon2.4104Serbia2.4105Ghana2.4106Croatia2.3107Jamaica2.3108Venezuela2.3109Costa Rica2.3110Iran2.3111Tunisia2.3112Barbados2.3113Mozambique2.3114Burundi2.2115Ecuador2.2116Zambia2.2117Cyprus2.2118Gabon2.2119Bangladesh2.2120Argentina2.1122Trinidad and Tobago2.1123Ukraine2.1124Albania2.1125Romania2.1126Lesotho2.1127Sierra Leone2.1128Mauritania2130Nigeria2131Italy2133Moldova2134Mongolia1.9135Greece1.8136Malawi1.7137Zimbabwe1.7		Egypt	2,5
101         Bosnia and Herzegovina         2,5           102         Gambia         2,4           103         Cameroon         2,4           104         Serbia         2,4           105         Ghana         2,4           106         Croatia         2,3           107         Jamaica         2,3           108         Venezuela         2,3           109         Costa Rica         2,3           110         Iran         2,3           111         Tunisia         2,3           112         Barbados         2,3           113         Mozambique         2,3           114         Burundi         2,2           115         Ecuador         2,2           116         Zambia         2,2           117         Cyprus         2,2           118         Gabon         2,2           119         Bangladesh         2,2           119         Bangladesh         2,2           120         Argentina         2,1           122         Trinidad and Tobago         2,1           123         Ukraine         2,1           124	99	Dominican Republic	2,5
102       Gambia       2.4         103       Cameroon       2.4         104       Serbia       2.4         105       Ghana       2.4         106       Croatia       2.3         107       Jamaica       2.3         108       Venezuela       2.3         109       Costa Rica       2.3         100       Iran       2.3         110       Iran       2.3         111       Tunisia       2.3         112       Barbados       2.3         113       Mozambique       2.3         114       Burundi       2.2         115       Ecuador       2.2         116       Zambia       2.2         117       Cyprus       2.2         118       Gabon       2.2         119       Bangladesh       2.2         120       Argentina       2.1         121       Nicaragua       2.1         122       Trinidad and Tobago       2.1         123       Ukraine       2.1         124       Albania       2.1         125       Romaria       2.1	100	El Salvador	2,5
103       Cameroon       2.4         104       Serbia       2.4         105       Ghana       2.4         106       Croatia       2.3         107       Jamaica       2.3         108       Venezuela       2.3         109       Costa Rica       2.3         110       Iran       2.3         111       Tunisia       2.3         112       Barbados       2.3         113       Mozambique       2.3         114       Burundi       2.2         115       Ecuador       2.2         116       Zambia       2.2         117       Cyprus       2.2         118       Gabon       2.2         119       Bangladesh       2.2         119       Bangladesh       2.2         120       Argentina       2.1         121       Nicaragua       2.1         122       Trinidad and Tobago       2.1         123       Ukraine       2.1         124       Albania       2.1         125       Romaria       2.1         126       Lesotho       2.1	101	Bosnia and Herzegovina	2,5
104         Serbia         2.4           105         Ghana         2.4           106         Croatia         2.3           107         Jamaica         2.3           108         Venezuela         2.3           109         Costa Rica         2.3           110         Iran         2.3           111         Tunisia         2.3           112         Barbados         2.3           113         Mozambique         2.3           114         Burundi         2.2           115         Ecuador         2.2           116         Zambia         2.2           117         Cyprus         2.2           118         Gabon         2.2           119         Bangladesh         2.2           120         Argentina         2.1           121         Nicaragua         2.1           122         Trinidad and Tobago         2.1           123         Ukraine         2.1           124         Albania         2.1           125         Romania         2.1           126         Lesotho         2.1           127         Sierra	102	Gambia	2,4
105Ghana2.4106Croatia2.3107Jamaica2.3108Venezuela2.3109Costa Rica2.3110Iran2.3111Tunisia2.3112Barbados2.3113Mozambique2.3114Burundi2.2115Ecuador2.2116Zambia2.2117Cyprus2.2118Gabon2.2120Argentina2.1121Nicaragua2.1122Trinidad and Tobago2.1123Ukraine2.1124Albania2.1125Romania2.1126Lesotho2.1127Sierra Leone2.1128Mauritania2129Benin2130Nigeria2131Italy2132Chad2133Moldova2134Malawi1,7135Greece1.8136Malawi1,7137Zimbabwe1,7	103	Cameroon	2,4
106         Croatia         2,3           107         Jamaica         2,3           108         Venezuela         2,3           109         Costa Rica         2,3           110         Iran         2,3           111         Tunisia         2,3           112         Barbados         2,3           113         Mozambique         2,3           114         Burundi         2,2           115         Ecuador         2,2           116         Zambia         2,2           117         Cyprus         2,2           118         Gabon         2,2           119         Bangladesh         2,2           120         Argentina         2,2           121         Nicaragua         2,1           122         Trinidad and Tobago         2,1           123         Ukraine         2,1           124         Albania         2,1           125         Romania         2,1           126         Lesotho         2,1           127         Sierra Leone         2,1           128         Mauritania         2           130         <	104	Serbia	2,4
107         Jamaica         2.3           108         Venezuela         2.3           109         Costa Rica         2.3           110         Iran         2.3           111         Tunisia         2.3           112         Barbados         2.3           113         Mozambique         2.3           114         Burundi         2.2           115         Ecuador         2.2           116         Zambia         2.2           117         Cyprus         2.2           118         Gabon         2.2           119         Bangladesh         2.2           120         Argentina         2.2           121         Nicaragua         2.1           122         Trinidad and Tobago         2.1           123         Ukraine         2.1           124         Albania         2.1           125         Romania         2.1           126         Lesotho         2.1           127         Sierra Leone         2.1           128         Mauritania         2           129         Benin         2           130         N	105	Ghana	2,4
108         Venezuela         2.3           109         Costa Rica         2.3           110         Iran         2.3           111         Tunisia         2.3           112         Barbados         2.3           113         Mozambique         2.3           114         Burundi         2.2           115         Ecuador         2.2           116         Zambia         2.2           117         Cyprus         2.2           118         Gabon         2.2           119         Bangladesh         2.2           120         Argentina         2.2           121         Nicaragua         2.1           122         Trinidad and Tobago         2.1           123         Ukraine         2.1           124         Albania         2.1           125         Romania         2.1           126         Lesotho         2.1           127         Sierra Leone         2.1           128         Mauritania         2           129         Benin         2           130         Nigeria         2           131         Ita	106	Croatia	2,3
109         Costa Rica         2.3           110         Iran         2.3           111         Tunisia         2.3           112         Barbados         2.3           113         Mozambique         2.3           114         Burundi         2.2           115         Ecuador         2.2           116         Zambia         2.2           117         Cyprus         2.2           118         Gabon         2.2           119         Bangladesh         2.2           120         Argentina         2.2           121         Nicaragua         2.1           122         Trinidad and Tobago         2.1           123         Ukraine         2.1           124         Albania         2.1           125         Romania         2.1           126         Lesotho         2.1           127         Sierra Leone         2.1           128         Mauritania         2           129         Benin         2           130         Nigeria         2           132         Chad         2           133         Moldova <td>107</td> <td>Jamaica</td> <td>2,3</td>	107	Jamaica	2,3
110         Iran         2.3           111         Tunisia         2.3           112         Barbados         2.3           113         Mozambique         2.3           114         Burundi         2.2           115         Ecuador         2.2           116         Zambia         2.2           117         Cyprus         2.2           118         Gabon         2.2           119         Bangladesh         2.2           120         Argentina         2.2           121         Nicaragua         2.1           122         Trinidad and Tobago         2.1           123         Ukraine         2.1           124         Albania         2.1           125         Romania         2.1           126         Lesotho         2.1           127         Sierra Leone         2.1           128         Mauritania         2           130         Nigeria         2           131         Italy         2           132         Chad         2           133         Moldova         2           134         Mongolia	108	Venezuela	2,3
111       Tunisia       2.3         112       Barbados       2.3         113       Mozambique       2.3         114       Burundi       2.2         115       Ecuador       2.2         116       Zambia       2.2         117       Cyprus       2.2         118       Gabon       2.2         119       Bangladesh       2.2         120       Argentina       2.2         121       Nicaragua       2.1         122       Trinidad and Tobago       2.1         123       Ukraine       2.1         124       Albania       2.1         125       Romania       2.1         126       Lesotho       2.1         127       Sierra Leone       2.1         128       Mauritania       2         129       Benin       2         130       Nigeria       2         131       Italy       2         132       Chad       2         133       Moldova       2         134       Mongolia       1,9         135       Greece       1,8         136 <td>109</td> <td>Costa Rica</td> <td>2,3</td>	109	Costa Rica	2,3
112         Barbados         2,3           113         Mozambique         2,3           114         Burundi         2,2           115         Ecuador         2,2           116         Zambia         2,2           117         Cyprus         2,2           118         Gabon         2,2           119         Bangladesh         2,2           120         Argentina         2,2           121         Nicaragua         2,1           122         Trinidad and Tobago         2,1           123         Ukraine         2,1           124         Albania         2,1           125         Romania         2,1           126         Lesotho         2,1           127         Sierra Leone         2,1           128         Mauritania         2           130         Nigeria         2           131         Italy         2           132         Chad         2           133         Moldova         2           134         Mongolia         1,9           135         Greece         1,8           136         Malawi	110		2,3
113       Mozambique       2,3         114       Burundi       2,2         115       Ecuador       2,2         116       Zambia       2,2         117       Cyprus       2,2         118       Gabon       2,2         119       Bangladesh       2,2         120       Argentina       2,2         121       Nicaragua       2,1         122       Trinidad and Tobago       2,1         123       Ukraine       2,1         124       Albania       2,1         125       Romania       2,1         126       Lesotho       2,1         127       Sierra Leone       2,1         128       Mauritania       2,1         129       Benin       2         130       Nigeria       2         131       Italy       2         132       Chad       2         133       Moldova       2         134       Mongolia       1,9         135       Greece       1,8         136       Malawi       1,7         137       Zimbabwe       1,7	111	Tunisia	2,3
114         Burundi         2.2           115         Ecuador         2.2           116         Zambia         2.2           117         Cyprus         2.2           118         Gabon         2.2           119         Bangladesh         2.2           120         Argentina         2.2           121         Nicaragua         2.1           122         Trinidad and Tobago         2.1           123         Ukraine         2.1           124         Albania         2.1           125         Romania         2.1           126         Lesotho         2.1           127         Sierra Leone         2.1           128         Mauritania         2           129         Benin         2           130         Nigeria         2           131         Italy         2           132         Chad         2           133         Moldova         2           134         Mongolia         1,9           135         Greece         1,8           136         Malawi         1,7           137         Zimbabwe	112	Barbados	2,3
115       Ecuador       2.2         116       Zambia       2.2         117       Cyprus       2.2         118       Gabon       2.2         119       Bangladesh       2.2         120       Argentina       2.2         121       Nicaragua       2.1         122       Trinidad and Tobago       2.1         123       Ukraine       2.1         124       Albania       2.1         125       Romania       2.1         126       Lesotho       2.1         127       Sierra Leone       2.1         128       Mauritania       2         129       Benin       2         130       Nigeria       2         131       Italy       2         132       Chad       2         133       Moldova       2         134       Mongolia       1,9         135       Greece       1,8         136       Malawi       1,7         137       Zimbabwe       1,7	113	Mozambique	2,3
116         Zambia         2,2           117         Cyprus         2,2           118         Gabon         2,2           119         Bangladesh         2,2           120         Argentina         2,2           121         Nicaragua         2,1           122         Trinidad and Tobago         2,1           123         Ukraine         2,1           124         Albania         2,1           125         Romania         2,1           126         Lesotho         2,1           127         Sierra Leone         2,1           128         Mauritania         2           130         Nigeria         2           131         Italy         2           132         Chad         2           133         Moldova         2           134         Mongolia         1,9           135         Greece         1,8           136         Malawi         1,7           137         Zimbabwe         1,7	114		2,2
117         Cyprus         2,2           118         Gabon         2,2           119         Bangladesh         2,2           120         Argentina         2,2           121         Nicaragua         2,1           122         Trinidad and Tobago         2,1           123         Ukraine         2,1           124         Albania         2,1           125         Romania         2,1           126         Lesotho         2,1           127         Sierra Leone         2,1           128         Mauritania         2           129         Benin         2           130         Nigeria         2           131         Italy         2           132         Chad         2           133         Moldova         2           134         Mongolia         1,9           135         Greece         1,8           136         Malawi         1,7           137         Zimbabwe         1,7	115	Ecuador	2,2
118Gabon2,2119Bangladesh2,2120Argentina2,2121Nicaragua2,1122Trinidad and Tobago2,1123Ukraine2,1124Albania2,1125Romania2,1126Lesotho2,1127Sierra Leone2,1128Mauritania2130Nigeria2131Italy2133Moldova2134Mongolia1,9135Greece1,8136Malawi1,7137Zimbabwe1,7	116	Zambia	2,2
119       Bangladesh       2,2         120       Argentina       2,2         121       Nicaragua       2,1         122       Trinidad and Tobago       2,1         123       Ukraine       2,1         124       Albania       2,1         125       Romania       2,1         126       Lesotho       2,1         127       Sierra Leone       2,1         128       Mauritania       2         129       Benin       2         130       Nigeria       2         131       Italy       2         132       Chad       2         133       Moldova       2         134       Mongolia       1,9         135       Greece       1,8         136       Malawi       1,7         137       Zimbabwe       1,7	117	Cyprus	2,2
120Argentina2,2121Nicaragua2,1122Trinidad and Tobago2,1123Ukraine2,1124Albania2,1125Romania2,1126Lesotho2,1127Sierra Leone2,1128Mauritania2130Nigeria2131Italy2133Moldova2134Mongolia1,9135Greece1,8136Malawi1,7137Zimbabwe1,7	118	Gabon	2,2
121         Nicaragua         2,1           122         Trinidad and Tobago         2,1           123         Ukraine         2,1           124         Albania         2,1           125         Romania         2,1           126         Lesotho         2,1           127         Sierra Leone         2,1           128         Mauritania         2           129         Benin         2           130         Nigeria         2           131         Italy         2           132         Chad         2           133         Moldova         2           134         Mongolia         1,9           135         Greece         1,8           136         Malawi         1,7           137         Zimbabwe         1,7	119	Bangladesh	2,2
122Trinidad and Tobago2.1123Ukraine2.1124Albania2.1125Romania2.1126Lesotho2.1127Sierra Leone2.1128Mauritania2129Benin2130Nigeria2131Italy2132Chad2133Moldova2134Mongolia1.9135Greece1.8136Malawi1.7137Zimbabwe1.7	120	Argentina	2,2
123       Ukraine       2,1         124       Albania       2,1         125       Romania       2,1         126       Lesotho       2,1         127       Sierra Leone       2,1         128       Mauritania       2         129       Benin       2         130       Nigeria       2         131       Italy       2         132       Chad       2         133       Moldova       2         134       Mongolia       1,9         135       Greece       1,8         136       Malawi       1,7         137       Zimbabwe       1,7	121	Nicaragua	2,1
124Albania2.1125Romania2.1126Lesotho2.1127Sierra Leone2.1128Mauritania2129Benin2130Nigeria2131Italy2132Chad2133Moldova2134Mongolia1.9135Greece1.8136Malawi1.7137Zimbabwe1.7	122	Trinidad and Tobago	2,1
125Romania2.1126Lesotho2.1127Sierra Leone2.1128Mauritania2129Benin2130Nigeria2131Italy2132Chad2133Moldova2134Mongolia1.9135Greece1.8136Malawi1.7137Zimbabwe1.7	123	Ukraine	2,1
126Lesotho2.1127Sierra Leone2.1128Mauritania2129Benin2130Nigeria2131Italy2132Chad2133Moldova2134Mongolia1.9135Greece1.8136Malawi1.7137Zimbabwe1.7	124	Albania	2,1
127       Sierra Leone       2,1         128       Mauritania       2         129       Benin       2         130       Nigeria       2         131       Italy       2         132       Chad       2         133       Moldova       2         134       Mongolia       1,9         135       Greece       1,8         136       Malawi       1,7         137       Zimbabwe       1,7	125	Romania	2,1
128     Mauritania     2       129     Benin     2       130     Nigeria     2       131     Italy     2       132     Chad     2       133     Moldova     2       134     Mongolia     1.9       135     Greece     1.8       136     Malawi     1.7       137     Zimbabwe     1.7	126	Lesotho	2,1
129Benin2130Nigeria2131Italy2132Chad2133Moldova2134Mongolia1.9135Greece1.8136Malawi1.7137Zimbabwe1.7	127	Sierra Leone	2,1
130         Nigeria         2           131         Italy         2           132         Chad         2           133         Moldova         2           134         Mongolia         1.9           135         Greece         1.8           136         Malawi         1.7           137         Zimbabwe         1.7	128	Mauritania	2
131       Italy       2         132       Chad       2         133       Moldova       2         134       Mongolia       1.9         135       Greece       1.8         136       Malawi       1.7         137       Zimbabwe       1.7	129	Benin	2
132     Chad     2       133     Moldova     2       134     Mongolia     1,9       135     Greece     1,8       136     Malawi     1,7       137     Zimbabwe     1,7	130	Nigeria	2
133     Moldova     2       134     Mongolia     1,9       135     Greece     1,8       136     Malawi     1,7       137     Zimbabwe     1,7	131	Italy	2
134         Mongolia         1.9           135         Greece         1,8           136         Malawi         1,7           137         Zimbabwe         1,7	132	Chad	2
135     Greece     1,8       136     Malawi     1,7       137     Zimbabwe     1,7	133	Moldova	2
136         Malawi         1,7           137         Zimbabwe         1,7	134	Mongolia	1,9
136         Malawi         1.7           137         Zimbabwe         1.7	135	Greece	1,8
		Malawi	1,7
	137	Zimbabwe	1,7
	138	Yemen	1,6

### **EASE OF ACCESS TO LOANS**

R/

In your country, how easy is it for businesses to obtain a bank loan? [1 = extremely difficult; 7 = extremely easy]

Source: World Economic Forum, Executive Opinion Survey. For more details, refer to Chapter 1.3 of [i] The Global Competitiveness Report

ANK	COUNTRY	SCORE		RANK
	New Zealand	5,7		47
	Qatar	5,6		48
	Singapore	5,5		49
		5,4		50
	Taiwan	5,4		51
		5,3		52
	US	5,3		53
	Panama	5,2		54
	Luxembourg	5,2		55
	Finland	5,2		56
	Norway	5,2		57
2	South Africa	5,2		58
3	Switzerland	5,2		59
1	Australia	5,1		60
5	Germany	5		61
	UAE	5		62
7	Belgium	5		63
		4,9		64
)	Austria	4,8		65
	Chile	4,8		65
L	Slovakia	4.7		67
	Guatemala	4.7		68
3	Bahrain	4.7		69
4	Canada	4.7		70
5	Malaysia	4.7		71
	Indonesia	4.7		72
7	Israel	4.7		73
7	Oman	4.7		74
9	Hungary	4,6		75
	Estonia	4,6		76
	Malta	4.5		77
	Iceland	4.5		78
3	Hong Kong	4.5		79
1	Thailand	4.5		80
5	Bolivia	4.5		81
6	China	4,5		82
7	Lebanon	4,4		83
	Peru	4,4		84
9	India	4,4		85
	Czech Republic	4,4		
1	Paraguay	4,4		87
	Kuwait	4,4		
3	Mauritius	4,3		89
4	Poland	4,3		
4 5	Macedonia	4,3		91
о 6	Philippines	4,3		
	- Huppines	4,3		0-

_	
	SCORE
	4,3
	4,3
	4,3
	4,3
	4,3
	4,2
	4,2
	4,2 4,1
	4,1
	4,1
	4,1
JUDUC	4,1
	4,1
	4,1
	4,1
	4,1
	4
	4
	4
	4
erzegovina	4
	3,9
	3,9
	3,9
	3,9
	3,8
	3,8
	3,8
	3,8
obago	3.7
	3,7
	3.7
	3,7
11 -	3,6
lic	3,6
	3,6
	3,6 3,6
	3,0
	3,6
	3,6
	3,6
	3,5
	3,5
	3,5

DANK	COLINITRY	SCORE
RANK	COUNTRY	SCORE
93	Mali	3,4
94	Zambia Croatia	3,4
95		3,4
96	Bangladesh	3,4
97	Montenegro	3,4
98	Cameroon Costa Rica	3,4
99	Senegal	3,3
100 101	Azerbaijan	3,3
101	Tunisia	3,3
102	Pakistan	3,3
103	Ghana	3,3
104	Mozambique	3,3 3,2
105	Albania	3,2
107	Cape Verde	3,2
107	Slovenia	3,2
100	Ecuador	3,1
110	Romania	3,1
111	Moldova	3,1
112	Ukraine	3
113	Barbados	3
114	Mongolia	3
115	Russian	3
116	Italy	3
117	Argentina	3
118	Gabon	3
119	Congo DR.	3
120	Gambia	2,9
121	Madagascar	2,9
122	Algeria	2,9
123	Nicaragua	2,8
124		2,8
125	Zimbabwe	2,8
126	Côte d'Ivoire	2,7
127	Malawi	2,7
128	Sierra Leone	2,6
129	Nigeria	2,6
130	Benin	2,6
131	Chad	2,6
132	Cyprus	2,6
133	Burundi	2,4
134	Mauritania	2,1
135	Yemen	2
136	Egypt	1,9
137	Greece	1,7
138	Lesotho	1,7

### **GOVERNMENT IS IN NEED OF DEBT RELIEF**

Most governments are in debt, and sometime also in deficit. If you need cheap loans or even cash contributions, it can be difficult or costly to obtain it. You can set up a passive investment program that channels funds towards a government fund, or set up a donation scheme. This

can also be done if you wish to lower your current debt and pay off more expensive debts contracted years before. In other cases, you might be looking for cash for large investment projects that your government is unable to find financing for.

### **GOVERNMENT BUDGET BALANCE** General government budget balance as a percentage of GDP

RANK COUNTRY

55 Slovak Rep

57 China

59 Australia

61 Rwanda

63 Bulgaria

65 Poland

67 Uganda

69 Malaysia

71 El Salvador

73 Finland

Mauritius

Uruguay

France

81 Macedonia

83 Tanzania

85 Bangladesh

87 Albania

89 Croatia

91 Mexico

RANK	COUNTRY	SCORE
1	Qatar	10,3
2	Norway	5,4
3	Congo DR	1,9
4	Hong Kong	1,5
5	Kuwait	1,2
6	Singapore	1,1
7	Luxembourg	1
	Nepal	1
9	Iceland	0,7
10	Germany	0,6
11	Estonia	0,5
12	New Zealand	0,3
13	Thailand	0,3
14	Cambodia	0,1
15	Lesotho	0,1
16	Dominican Republic	0,1
17	Philippines	0
18	South Korea	-0,2
19	Switzerland	-0,2
	Jamaica	-0,4
21	Lithuania	-0,7
22		-0,9
23	Turkey	-1
24	Georgia	-1,2
25	Ukraine	-1,2
	Zimbabwe	-1,2
27	Kyrgyz Republic	-1,3
28	Honduras	-1,4
29	Bosnia and Herzegovina	-1,4
30	Nicaragua	-1,4
31	Guatemala	-1,5
32	Romania	-1,5
33	Malta	-1,5
34	Latvia	-1,5
35	Botswana	-1,6
36	Ireland	-1,6
37	Austria	-1,6
38	Cyprus	-1,7
39	Canada	-1,7
40	Czech Republic	-1,9
41	Netherlands	-1,9
42	Denmark	-2
43	Mali	-2,1
44	Tajikistan	-2,2
		2.2
45	Hungary	-2,2



	SCORE
	-2,3
	-2,3
	-2,3
	-2,4
	-2,5
	-2,5
	-2,5
	-2,6
lic	-2,7
	-2,7
	-2,7
	-2,8
	-2,8
	-2,8
	-2,8
	-2,8
	-2,9
	-2,9
	-2,9
	-2,9
	-2,9
	-3
	-3
	-3,2
	-3,2
	-3.3
	-3,4 -3,4
	-3,4
	-3,5
	-3,5
	-3,5
	-3,6
	-3,7
	-3.7
	-3.7
	-3.7
	-3.7
	-3,9
	-4
	-4
	-4
	-4
	-4
	-4,1
	-4,2

RANK	COUNTRY	SCORE
93	Morocco	-4,3
94	Tunisia	-4,4
95	Sierra Leone	-4,4
96	Portugal	-4,4
97	UK	-4,4
98	Spain	-4,5
99	Senegal	-4,8
100	Cape Verde	-4,8
101	UAE	-4,9
102	Chad	-4,9
103	Armenia	-4,9
104	Ghana	-5
105	Japan	-5,2
106	Pakistan	-5,3
107	Ecuador	-5,3
108	Kazakhstan	-5,3
109	Cameroon	-5,8
110	Costa Rica	-5,8
111	Namibia	-5,9
112	Malawi	-5,9
113	Mozambique	-6
114	Sri Lanka	-6,1
115	Gambia	-6,5
116	Vietnam	-6,5
117	Bolivia	-6,6
118	Burundi	-6,9
119	India	-7,2
120	Montenegro	-7,4
121	Argentina	-7,4
122	Barbados	-7,7
123	Benin	-7,9
124	Zambia	-8,1
125	Mongolia	-8,3
126	Kenya	-8,4
127	Lebanon	-8,9
128	Trinidad and Tobago	-9,5
129	Brunei	-9,8
130	Brazil	-10,3
131	Yemen	-10,8
132	Egypt	-11,7
133	Liberia	-12
134	Bahrain	-15,1
135	Algeria	-15,3
136	Saudi Arabia	-16,3
137	Venezuela	-18,7
138	Oman	-20,4

### **GOVERNMENT DEBT**

### Gross general government debt as a percentage of GDP

Source: International Monetary Fund, [i]World Economic Outlook Database[i] (April 2016 edition) and [i]Article IV Consultation Staff Reports[i]

_		
RANK	COUNTRY	SCORE
1	Hong Kong	0,1
2	Brunei	3,1
3	Saudi Arabia	5,8
4	Algeria	8,7
5	Estonia	10,1
6	Kuwait	10,6
7	Nigeria	11,5
8	Chile	17,1
9	Iran	17,1
10	Russian	17,7
11	Botswana	17,8
12	Congo DR.	18,8
13	UAE	19,4
14	Oman	20,6
15	Luxembourg	21,8
16	Peru	23,1
17	Kazakhstan	23,3
18	Paraguay	23,8
19	Guatemala	24,3
20	Bulgaria	26,9
21	Namibia	27,2
22	Indonesia	27,3
23	Norway	27,9
24	Nepal	28,7
25	New Zealand	30,4
26	Nicaragua	31,2
27	Turkey	32,6
28	Cameroon	33,5
29	Cambodia	33,6
30	Bangladesh	34
31	Dominican Republic	34,3
32	Ecuador	34,5
33	Rwanda	34,6
34	Côte d'Ivoire	34,7
35	Latvia	34,8
36	Uganda	35,4
37	Madagascar	35,6
38	Qatar	35,8
39	Tajikistan	35,9
40	South Korea	35,9
41	Azerbaijan	36,1
42	Mali	36,3
43	Australia	36,8
44	Philippines	37,1
45	Benin	37,5
46	Taiwan	38,3

RANK	COUNTRY	SCORE
47	Burundi	38,4
48	Macedonia	38,6
49	Panama	38,8
50	Chad	39,3
51	Romania	39,4
52	Bolivia	39,7
53	Liberia	40
54	Tanzania	40,5
55	Czech Republic	40,9
56	Georgia	41,2
57	Moldova	42
58	Costa Rica	42,4
59	Lithuania	42,5
60	Thailand	43,1
61	China	43,9
62	Gabon	43,9
63	Sweden	44,1
64	Bosnia and Herzegovina	45,5
65	Switzerland	45,6
66	Denmark	45,6
67	Sierra Leone	46,1
68	Armenia	46,6
69	Honduras	47,4
70	Ethiopia	48,6
71	Venezuela	48,8
72	Colombia	49,4
73	South Africa	50,1
74	Trinidad and Tobago	51,1
75	Poland	51,3
76	Slovakia	52,6
77	Kenya	52,7
78	Zambia	52,9
79	Zimbabwe	53
	Mexico	54
81	Tunisia	54,5
	Argentina	56,5
83	Senegal	56,8
84	Malaysia	57,4
85	Mauritius	58,1
	El Salvador	58,9
87	Vietnam	59.3
	Lesotho	60
89	Uruguay	61,8
	Finland	62,4
91	Bahrain	63,3
92	Morocco	63,7

RANK	COUNTRY	SCORE
93	Malta	64
94	Lao	64,3
95	Pakistan	64,4
		64,6
97	Montenegro	66,4
98	India	67,2
99	Iceland	67,6
100	Netherlands	67,6
101	Yemen	68,6
102	Kyrgyz Republic	68,8
103	Germany	71
104	Albania	71,9
105	Ghana	73,3
106	Brazil	73,7
107	Sri Lanka	74,4
108	Mozambique	74,8
109	Hungary	75,5
110	Mongolia	76,5
111	Serbia	77,4
112	Mauritania	78,1
113	Ukraine	80,2
114	Slovenia	83,3
115	Malawi	83,4
116	Austria	86,2
117	Egypt	87,7
118	Croatia	87,7
119	UK	89,3
120	Canada	91,5
121	Gambia	91,6
122	Jordan	91,7
123	Ireland	95,2
124	France	96,8
125	Singapore	98,2
126	Spain	99
127	Barbados	103
128	US	105,8
129	Belgium	106,3
130	Cyprus	108,7
131	Bhutan	115,7
132	Cape Verde	119,3
133	Jamaica	124,3
134	Portugal	128,8
135	Italy	132,6
136	Lebanon	139,1
137	Greece	178,4
138		248,1

### INFLATION

### Annual percent change in consumer price index (year average)

Source: International Monetary Fund, [i]World Economic Outlook Database[i] (April 2016 edition)

ANK	COUNTRY	SCORE
	Albania	1,9
	Australia	1,5
	Austria	0,8
		1,8
	Barbados	0,5
	Belgium	0,6
	Cambodia	1,2
	Cameroon	2,8
	Canada	1,1
	China	1,4
	Congo DR	1
	Costa Rica	
	Côte d'Ivoire	1,2
	Dominican Republic	
	Guatemala	2,4
	Iceland	1,6
	Japan	0,8
	South Kore	0,7
	Malaysia	2,1
	Mali	1,4
	Malta	1,2
	Mauritius	1,3
	Mexico	2,7
	Montenegro	1,6
	Morocco	1,6
	Mozambique	2,4
	Norway	2,2
	Philippines	1,4
	Portugal	0,5
	Qatar	1,7
	Rwanda	2,5
	Saudi Arabia	2,2
	Serbia	1,4
	Sri Lanka	0,9
	Sweden	0,9
	Vietnam	0,7
7	Mauritania	0,5
8	Paraguay	2,9
9	Denmark Hong Kong	0,5
.0	Hong Kong	3
1	Botswana Gzach Dopublic	3
2	Czech Republic	0,3
3	New Zealand	0,3
4	Benin	0,3
5	Honduras	3,2
	Latvia	0,2

	SCORE
	0,2
	0,2
	0,1
	0,1
	0,1
	0,1
	0,1
	0,1
	0,1
	0,1
	0,1
	0,1
	0,1
	3,4
	3,4
	0
	3.5 -0,2
	3,6
	-0,2
	-0,3
	3,7
	-0,3
	-0,4
	-0,5
	-0,5
	-0,5
	-0,5
	4
	-0,6
	4
	-0,6
	4
	4
	4,1
	4,1
	-0,7
	-0,7
	-0,9
	4,3
	-0,9
	-0,9
lerzegovina	-1
	-1,1
	-1,1

RANK	COUNTRY	SCORE
93	Pakistan	4,5
94	Switzerland	-1,1
95	South Africa	4,6
96	Trinidad and Tobago	4,7
97	Jamaica	4,7
98	Lesotho	4,8
99	Algeria	4,8
100	Tunisia	4,9
101	India	4,9
102	Cyprus	-1,5
103	Colombia	5
104	Lao	5,3
105	Burundi	5,6
106	Tanzania	5,6
107	Tajikistan	5,8
108	Uganda	5,8
109	Zimbabwe	-2,4
110	Mongolia	5,9
111	Indonesia	6,4
112	Bangladesh	6,4
113	Kazakhstan	6,5
114	Kyrgyz Republic	6,5
115	Kenya	6,6
116	Gambia	6,8
117	Lebanon	-3,7
118	Nepal	7,2
119	Bhutan	7,2
120	Madagascar	7,4
121	Turkey	7,7
122	Liberia	7,7
123	Uruguay	8,7
124	Sierra Leone	9
125	Nigeria	9
126	Brazil	9
127	Moldova	9,6
128	Zambia	10,1
129	Ethiopia	10,1
130	Egypt	11
131	Iran	12
132	Russia	15,5
133	Ghana	17,2
134	Malawi	21,9
135	Yemen	30
136	Ukraine	48,7
137	Venezuela	121,7
138	Oman	-20,4

### A COUNTRY WITH A HIGH UNEMPLOYMENT RATE

Countries suffering from high unemployment rates are all keen on entrepreneur and start-up schemes. The question is, how keen is your government towards attracting job creators? What incentives are on offer? If your country suffers from high unemployment, entrepreneur schemes can relieve some of the pressure.

Source: World Bank OECD

COUNTRY	UNEMPLOYMENT	FOREIGN BORN UNEMPLOYMENT
Marshall Islands	36	
St. Martin (French part)	33,3	
Solomon Islands	31,4	
Kiribati	30,5	
Gambia, The	29,7	
Grenada	29	
Kosovo	27,5	
Lesotho	27,4	
West Bank and Gaza	27	
Macedonia, FYR	26,7	
South Africa	25,9	
Bosnia and Herzegovina	25,8	
Namibia	25,6	
Swaziland	25,3	
St. Kitts and Nevis	25	
Mozambique	24,4	
Tuvalu	24	
Greece	23.9	
Dominica	23	
Palau	23	
Nauru	23	
South Sudan	21	
Comoros	20	
St. Lucia	19,8	
Spain	19.4	
St. Vincent and the Grenadines	19.3	
Libya	19,2	
Gabon	18,5	
Botswana	18,4	
French Polynesia	17,9	
Montenegro	17,5	
Oman	17.5	
Yemen, Rep.	17,1	
Turks and Caicos Islands	17	

COUNTRY	UNEMPLOYMENT	FOREIGN BORN UNEMPLOYMENT
Armenia	16,8	
Serbia	16,5	
Albania	16,3	
Micronesia, Fed. Sts.	16,2	
Iraq	16	
Bahamas, The	15,3	
New Caledonia	14,9	
Tunisia	14,8	
Dominican Republic	14,4	
Syrian Arab Republic	14,3	
Antigua and Barbuda	14	
Sao Tome and Principe	13,6	
Croatia	13,5	
Jamaica	13.3	
Sudan	13.3	
Haiti	13,2	
Jordan	13,2	
Puerto Rico	12,6	
Egypt, Arab Rep.	12	
Cyprus	11.7	
Mauritania	11,7	
Georgia	11,6	
Italy	11,5	15.7
British Virgin Islands	11,5	
Brazil	11,5	
Barbados	11,4	
Guyana	11,4	
Iran, Islamic Rep.	11,3	
Portugal	11,2	14,8
Algeria	11,2	
Congo, Rep.	11,2	
Curacao	11	
Belize	11	
Kenya	11	

COUNTRY	UNEMPLOYMENT	FOREIGN BORN UNEMPLOYMENT
Guam	10,8	
Tajikistan	10,8	
Cabo Verde	10,5	
Turkey	10,3	12,8
Slovak Republic	10	13,6
France	10	17,4
Northern Mariana Islands	10	
Suriname	10	
Morocco	10	
American Samoa	10	
Latvia	9.9	
Colombia	9,9	
Senegal	9,5	
Greenland	9,4	
Cote d'Ivoire	9,3	
Lithuania	9,2	
Virgin Islands (U.S.)	9,1	
Finland	9	17,5
Costa Rica	9	
Ukraine	8,9	
Uzbekistan	8,9	
Channel Islands	8,7	
Slovenia	8,7	11,9
Sint Maarten (Dutch part)	8,6	
Turkmenistan	8,6	
Afghanistan		
Belgium	8,3	17
Uruguay	8,2	
Ireland	8,1	11,4
Mali	8,1	
Bulgaria	8	
San Marino		
Fiji	7,9	

COUNTRY	UNEMPLOYMENT	FOREIGN BORN UNEMPLOYMENT
Kyrgyz Republic	7,7	
Zambia	7,5	
Eritrea	7,3	
Equatorial Guinea	7,3	
Samoa	7,2	
Canada	7,1	7,4
Sweden	7,1	16,2
Aruba	7	
Bermuda	7	
Estonia	6,9	7,8
Venezuela, RB	6,9	
Central African Republic	6,9	
Lebanon	6,8	
Тодо	6,8	
Guinea	6,8	
Mongolia	6,7	
Malawi	6,7	
Chile	6,6	
Argentina	6,6	
Djibouti	6,6	
Angola	6,6	
Somalia	6,6	
Guinea-Bissau	6,5	
Romania	6,4	
El Salvador	6,3	
Honduras	6,3	
Poland	6,2	10,6
Netherlands	6,2	12
Austria	6,1	10,7
Denmark	6,1	12,2
Luxembourg	5,9	8,1
Nicaragua	5.9	
Philippines	5,9	
Pakistan	5,9	

COUNTRY	UNEMPLOYMENT	FOREIGN BORN UNEMPLOYMENT
Panama	5,8	
Ghana	5,8	
Chad	5,8	
Russian Federation	5.7	
Australia	5,7	6,2
Ethiopia	5,7	
Indonesia	5,6	
Israel	5,6	4,3
Saudi Arabia	5,5	
Ecuador	5,4	
Paraguay	5,4	
Vanuatu	5,4	
Malta	5,3	
Hungary	5,2	6,8
New Zealand	5,2	6
Kazakhstan	5,2	
Azerbaijan	5,1	
Zimbabwe	5,1	
Moldova	5	
Sri Lanka	5	
Nigeria	5	
United States	4,9	5
Peru	4,9	
Tonga	4,9	
Norway	4,8	10,4
United Kingdom	4,8	6,4
Switzerland	4,6	7,9
China	4,6	
Seychelles	4,5	
Cameroon	4,5	
Germany	4,3	7,7
Korea, Dem. People's Rep.	4,3	
Bangladesh	4,1	
Andorra	4	
Czech Republic	4	6,8
Cayman Islands	4	
Mexico	4	5,4
Liberia	4	
Timor-Leste	4	
Trinidad and Tobago	3,9	
Iceland	3,8	7

Faroe Islands2.5Papua New Guinea2.5Rwanda2.5Kuwait2.4Bhutan2.4Guatemala2.4Uganda2.3Liechtenstein2.2Vietnam2.2Madagascar2.1Monaco2Brunei Darussalam2Singapore1.8Burundi1.6Lao PDR1.5Bahrain1.3Isle of Man1.1Benin1Myanmar0.8Thailand0.5Gibraltar0.5Cambodia0.3	COUNTRY	UNEMPLOYMENT	FOREIGN BORN UNEMPLOYMENT
United Arab Emirates3.7Bolivia3.7Congo. Dem. Rep.3.6India3.5Hong Kong SAR, China3.4Malaysia3.3Maldives3.2Nepal3.2Japan3.1Sierra Leone3Burkina Faso3Cuba2.9Macao SAR, China2.7Tanzania2.6Niger2.6Faroe Islands2.5Papua New Guinea2.5Rwanda2.4Uganda2.3Liechtenstein2.2Vietnam2.2Madagascar2.1Monaco2Burundi1.6Lao PDR1.5Bahrain1.3Isle of Man1.1Berin1Manari0.8Thrailand0.6Belanus0.5Gibraltar0.3	Korea, Rep.	3.7	
Congo, Dem. Rep.         3.6           India         3.5           Hong Kong SAR, China         3.4           Malaysia         3.3           Maldives         3.2           Nepal         3.2           Japan         3.1           Sierra Leone         3           Burkina Faso         3           Cuba         2.9           Macao SAR, China         2.7           Tanzania         2.6           Niger         2.6           Faroe Islands         2.5           Papua New Guinea         2.5           Rwanda         2.5           Kuwait         2.4           Uganda         2.3           Liechtenstein         2.2           Vietnam         2.2           Madagascar         2.1           Monaco         2           Singapore         1.8           Burundi         1.6           Lao PDR         1.5           Bahrain         1.1           Benin         1           Myanmar         0.8           Thailand         0.6           Belarus         0.5           Gibraltar	United Arab Emirates	3,7	
India       3.5         Hong Kong SAR, China       3.4         Malaysia       3.3         Maldives       3.2         Nepal       3.2         Japan       3.1         Sierra Leone       3         Burkina Faso       3         Cuba       2.9         Macao SAR, China       2.7         Tanzania       2.6         Niger       2.6         Faroe Islands       2.5         Rwanda       2.5         Kuwait       2.4         Bhutan       2.4         Uganda       2.3         Liechtenstein       2.2         Vietnam       2.2         Madagascar       2.1         Monaco       2         Singapore       1.8         Burundi       1.6         Lao PDR       1.5         Bahrain       1.3         Isle of Man       1.1         Benin       1         Myanmar       0.8         Thailand       0.6         Belarus       0.5         Gibraltar       0.3	Bolivia	3.7	
Hong Kong SAR, China       3.4         Malaysia       3.3         Maldives       3.2         Nepal       3.2         Japan       3.1         Sierra Leone       3         Burkina Faso       3         Cuba       2.9         Macao SAR, China       2.7         Tanzania       2.6         Niger       2.6         Faroe Islands       2.5         Rwanda       2.5         Rwanda       2.5         Rwanda       2.4         Uganda       2.3         Liechtenstein       2.2         Vietnam       2.2         Madagascar       2.1         Monaco       2         Singapore       1.8         Burundi       1.6         Lao PDR       1.5         Bahrain       1.3         Isle of Man       1.1         Benin       1         Myanmar       0.8         Thailand       0.6         Belarus       0.5         Gibraltar       0.5	Congo, Dem. Rep.	3,6	
Malaysia       3.3         Maldives       3.2         Nepal       3.2         Japan       3.1         Sierra Leone       3         Burkina Faso       3         Cuba       2.9         Macao SAR, China       2.7         Tanzania       2.6         Faroe Islands       2.5         Papua New Guinea       2.5         Rwanda       2.5         Kuwait       2.4         Bhutan       2.4         Uganda       2.3         Liechtenstein       2.2         Vietnam       2.2         Monaco       2         Brunei Darussalam       2         Singapore       1.8         Burundi       1.6         Lao PDR       1.5         Bahrain       1.3         Isle of Man       1.1         Benin       1         Myanmar       0.8         Thailand       0.5         Gibraltar       0.5         Cambodia       0.3	India	3,5	
Maldives       3.2         Nepal       3.2         Japan       3.1         Sierra Leone       3         Burkina Faso       3         Cuba       2.9         Macao SAR, China       2.7         Tanzania       2.6         Niger       2.6         Faroe Islands       2.5         Papua New Guinea       2.5         Rwanda       2.5         Kuwait       2.4         Bhutan       2.4         Qganda       2.3         Liechtenstein       2.2         Vietnam       2.2         Monaco       2         Brunei Darussalam       2         Singapore       1.8         Burundi       1.6         Lao PDR       1.5         Bahrain       1.3         Isle of Man       1.1         Benin       1         Myanmar       0.8         Thailand       0.5         Gibraltar       0.5         Cambodia       0.3	Hong Kong SAR, China	3,4	
Nepal         3.2           Japan         3.1           Sierra Leone         3           Burkina Faso         3           Cuba         2.9           Macao SAR, China         2.7           Tanzania         2.6           Niger         2.6           Faroe Islands         2.5           Papua New Guinea         2.5           Rwanda         2.5           Kuwait         2.4           Uganda         2.3           Liechtenstein         2.2           Vietnam         2.2           Madagascar         2.1           Monaco         2           Brunei Darussalam         2           Singapore         1.8           Burundi         1.6           Lao PDR         1.5           Bahrain         1.3           Isle of Man         1.1           Benin         1           Myanmar         0.8           Thailand         0.5           Gibraltar         0.5	Malaysia	3,3	
Japan3.1Sierra Leone3Burkina Faso3Cuba2.9Macao SAR, China2.7Tanzania2.6Niger2.6Faroe Islands2.5Papua New Guinea2.5Kuwait2.4Bhutan2.4Quatemala2.3Liechtenstein2.2Vietnam2.2Madagascar2.1Monaco2Brunei Darussalam2Singapore1.8Burundi1.6Lao PDR1.5Bahrain1.3Isle of Man1.1Benin1Myanmar0.8Thailand0.5Gibraltar0.3	Maldives	3,2	
Sierra Leone3Burkina Faso3Cuba2.9Macao SAR, China2.7Tanzania2.6Niger2.6Faroe Islands2.5Papua New Guinea2.5Kwanda2.5Kuwait2.4Bhutan2.4Uganda2.3Liechtenstein2.2Vietnam2.2Madagascar2.1Monaco2Singapore1.8Burundi1.6Lao PDR1.5Bahrain1.3Isle of Man1.1Benin1Myanmar0.8Thailand0.5Gibraltar0.3	Nepal	3,2	
Burkina Faso3Cuba2.9Macao SAR, China2.7Tanzania2.6Niger2.6Faroe Islands2.5Papua New Guinea2.5Rwanda2.5Kuwait2.4Bhutan2.4Quatemala2.3Liechtenstein2.2Vietnam2.2Madagascar2.1Monaco2Brunei Darussalam2Singapore1.8Burundi1.6Lao PDR1.5Bahrain1.3Isle of Man1.1Benin1Myanmar0.8Thailand0.6Belarus0.5Gibraltar0.3	Japan	3,1	
Cuba         2.9           Macao SAR, China         2.7           Tanzania         2.6           Niger         2.6           Faroe Islands         2.5           Papua New Guinea         2.5           Rwanda         2.5           Kuwait         2.4           Bhutan         2.4           Uganda         2.3           Liechtenstein         2.2           Vietnam         2.2           Madagascar         2.1           Monaco         2           Brunei Darussalam         2           Singapore         1.8           Burundi         1.6           Lao PDR         1.5           Bahrain         1.3           Isle of Man         1.1           Myanmar         0.8           Thailand         0.6           Belarus         0.5           Gibraltar         0.3	Sierra Leone	3	
Macao SAR, China       2,7         Tanzania       2,6         Niger       2,6         Faroe Islands       2,5         Papua New Guinea       2,5         Rwanda       2,5         Kuwait       2,4         Bhutan       2,4         Guatemala       2,3         Liechtenstein       2,2         Vietnam       2,2         Monaco       2         Brunei Darussalam       2         Singapore       1,8         Burundi       1,6         Lao PDR       1,5         Bahrain       1,3         Isle of Man       1,1         Benin       1         Myanmar       0,8         Thailand       0,5         Gibraltar       0,3	Burkina Faso	3	
Tanzania       2.6         Niger       2.6         Faroe Islands       2.5         Papua New Guinea       2.5         Rwanda       2.5         Kuwait       2.4         Bhutan       2.4         Guatemala       2.4         Uganda       2.3         Liechtenstein       2.2         Vietnam       2.2         Monaco       2         Brunei Darussalam       2         Singapore       1.8         Burundi       1.6         Lao PDR       1.5         Bahrain       1.3         Isle of Man       1.1         Benin       1         Myanmar       0.8         Thailand       0.5         Gibraltar       0.3	Cuba	2,9	
Niger       2,6         Faroe Islands       2,5         Papua New Guinea       2,5         Rwanda       2,5         Kuwait       2,4         Bhutan       2,4         Guatemala       2,3         Liechtenstein       2,2         Vietnam       2,2         Madagascar       2,1         Monaco       2         Brunei Darussalam       2         Singapore       1,8         Burundi       1,6         Lao PDR       1,5         Bahrain       1,3         Isle of Man       1,1         Benin       1         Myanmar       0,6         Belarus       0,5         Gibraltar       0,3	Macao SAR, China	2,7	
Faroe Islands2.5Papua New Guinea2.5Rwanda2.5Kuwait2.4Bhutan2.4Guatemala2.4Uganda2.3Liechtenstein2.2Vietnam2.2Madagascar2.1Monaco2Brunei Darussalam2Singapore1.8Burundi1.6Lao PDR1.5Bahrain1.3Isle of Man1.1Benin1Myanmar0.8Thailand0.5Gibraltar0.5Cambodia0.3	Tanzania	2,6	
Papua New Guinea2.5Rwanda2.5Ruwait2.4Bhutan2.4Guatemala2.4Uganda2.3Liechtenstein2.2Vietnam2.2Madagascar2.1Monaco2Brunei Darussalam2Singapore1.8Burundi1.6Lao PDR1.5Bahrain1.3Isle of Man1.1Benin1Myanmar0.8Thailand0.5Gibraltar0.5Cambodia0.3	Niger	2,6	
Rwanda2.5Kuwait2.4Bhutan2.4Guatemala2.4Uganda2.3Liechtenstein2.2Vietnam2.2Madagascar2.1Monaco2Brunei Darussalam2Singapore1.8Burundi1.6Lao PDR1.5Bahrain1.3Isle of Man1.1Benin1Myanmar0.8Thailand0.5Gibraltar0.5Cambodia0.3	Faroe Islands	2,5	
Kuwait2.4Bhutan2.4Guatemala2.4Uganda2.3Liechtenstein2.2Vietnam2.2Madagascar2.1Monaco2Brunei Darussalam2Singapore1.8Burundi1.6Lao PDR1.5Bahrain1.3Isle of Man1.1Penin1Myanmar0.8Thailand0.5Gibraltar0.5Cambodia0.3	Papua New Guinea	2,5	
Bhutan2.4Guatemala2,4Uganda2,3Liechtenstein2,2Vietnam2,2Madagascar2,1Monaco2Brunei Darussalam2Singapore1.8Burundi1.6Lao PDR1.5Bahrain1.3Isle of Man1.1Benin1Myanmar0.8Thailand0.5Gibraltar0.5Cambodia0.3	Rwanda	2,5	
Guatemala2,4Uganda2,3Liechtenstein2,2Vietnam2,2Madagascar2,1Monaco2Brunei Darussalam2Singapore1,8Burundi1,6Lao PDR1,5Bahrain1,3Isle of Man1,1Benin1Myanmar0,8Thailand0,5Gibraltar0,5Cambodia0,3	Kuwait	2,4	
Uganda2,3Liechtenstein2,2Vietnam2,2Madagascar2,1Monaco2Brunei Darussalam2Singapore1.8Burundi1,6Lao PDR1,5Bahrain1.3Isle of Man1.1Benin1Myanmar0.8Thailand0.5Gibraltar0.5Cambodia0,3	Bhutan	2,4	
Liechtenstein2,2Liechtenstein2,2Vietnam2,2Madagascar2,1Monaco2Brunei Darussalam2Singapore1,8Burundi1,6Lao PDR1,5Bahrain1,3Isle of Man1,1Benin1Myanmar0,8Thailand0,5Gibraltar0,5Cambodia0,3	Guatemala	2,4	
Vietnam2.2Madagascar2.1Monaco2Brunei Darussalam2Singapore1.8Burundi1.6Lao PDR1.5Bahrain1.3Isle of Man1.1Benin1Myanmar0.8Thailand0.5Gibraltar0.3	Uganda	2,3	
Madagascar2,1Monaco2Brunei Darussalam2Singapore1.8Burundi1,6Lao PDR1,5Bahrain1,3Isle of Man1,1Benin1Myanmar0,8Thailand0,5Gibraltar0,5Cambodia0,3	Liechtenstein	2,2	
Monaco2Brunei Darussalam2Singapore1.8Burundi1.6Lao PDR1.5Bahrain1.3Isle of Man1.1Benin1Myanmar0.8Thailand0.6Belarus0.5Gibraltar0.3	Vietnam	2,2	
Brunei Darussalam2Singapore1.8Burundi1.6Lao PDR1.5Bahrain1.3Isle of Man1.1Benin1Myanmar0.8Thailand0.6Belarus0.5Gibraltar0.3	Madagascar	2,1	
Singapore1.8Burundi1.6Lao PDR1.5Bahrain1.3Isle of Man1.1Benin1Myanmar0.8Thailand0.6Belarus0.5Gibraltar0.3	Monaco	2	
Burundi 1,6 Lao PDR 1,5 Bahrain 1,3 Isle of Man 1,1 Benin 1 Myanmar 0,8 Thailand 0,6 Belarus 0,5 Gibraltar 0,5 Cambodia 0,3	Brunei Darussalam	2	
Lao PDR1.5Bahrain1.3Isle of Man1.1Benin1Myanmar0.8Thailand0.6Belarus0.5Gibraltar0.5Cambodia0.3	Singapore	1,8	
Bahrain1,3Isle of Man1,1Benin1Myanmar0,8Thailand0,6Belarus0,5Gibraltar0,5Cambodia0,3	Burundi	1,6	
Isle of Man 1,1 Benin 1 Myanmar 0,8 Thailand 0,6 Belarus 0,5 Gibraltar 0,5 Cambodia 0,3	Lao PDR	1,5	
Benin1Myanmar0,8Thailand0,6Belarus0,5Gibraltar0,5Cambodia0,3	Bahrain		
Myanmar0,8Thailand0,6Belarus0,5Gibraltar0,5Cambodia0,3	Isle of Man	1,1	
Thailand0,6Belarus0,5Gibraltar0,5Cambodia0,3	Benin	1	
Belarus0.5Gibraltar0.5Cambodia0.3	Myanmar	0,8	
Gibraltar0,5Cambodia0,3	Thailand	0,6	
Gibraltar0,5Cambodia0,3	Belarus	0,5	
-	Gibraltar		
	Cambodia	0,3	
0,2	Qatar	0,2	



### **THE RACE FOR TALENT**

In an advanced economy, the fuel for progress is talent. Your country's economy is made up of home-grown talent and imported talent. The logic is that the more talent you have, the more productive and competitive you will be. Home-grown talent starts with the education system, while imported talent starts with your immigration policies. There is balance you need to try to hold in order for your economy to receive adequate fuel for it to progress and to maintain an equitable social fabric. Obviously, your country might not have the pulling factor of certain countries on these lists.



### **COUNTRY CAPACITY TO ATTRACT TALENT**

To what extent does your country retain talented people? [1 = not at all—the best and brightest leave to pursue opportunities abroad; 7 = to a great extent—the best and brightest stay and pursue opportunities in the country]

RANK	COUNTRY	SCORE
1	Switzerland	6,3
2	UAE	6,1
3	UK	6
4	Singapore	6
5	USA	5,8
6	Qatar	5,8
7	Ireland	5,5
	Luxembourg	5,5
9	Hong Kong	5,4
10	Canada	5,1
11	Malaysia	5,1
12	Panama	5,1
13	Netherlands	5
14	Rwanda	4.9
15	New Zealand	4,9
16	Germany	4.7
17	Saudi Arabia	4,7
18	Norway	4.7
19	Australia	4.7
20	Bahrain	4,6
21	Malta	4,4
22	India	4.4
23	China	4,4
24	Chile	4,3
25	Barbados	4,3
26	Oman	4,3
27	Azerbaijan	4,3
28	Indonesia	4,2
29	Belgium	4,2
30	Sweden	4,1
31	Denmark	4,1
32	Mauritius	4
33	Iceland	4
34	Austria	4
35	Kenya	3,9
36	Botswana	3,9
37	Brunei	3,9
38	Israel	3,9
39	Zambia	3,9
40	Namibia	3,8
41	Liberia	3,8
42	Tajikistan	3,8
43	Ethiopia	3,8
44	Costa Rica	3,8
45	Ghana	3,8
46	Thailand	3.7

RANK	COUNTRY	SCORE
47	Peru	3,7
48	Côte d'Ivoire	3.7
49	South Korea	3,7
50	Nigeria	3,7
51	France	3,6
52	Kazakhstan	3,6
53	South Africa	3,6
54	Bhutan	3,6
55	Gambia	3,6
	Cambodia	3,6
57	Mozambique	3,6
	Tanzania	3,6
59	Gabon	3,5
	Trinidad and Tobago	3,5
61	Jordan	3,5
62	Taiwan	3,5
63	Mexico	3,5
64	Finland	3,5
65	Senegal	3,5
66	Dominican Republic	3,4
67	Lao	3,4
68	Morocco	3,4
69	Estonia	3,3
70	Czech Republic	3,3
71	Madagascar	3,3
72	Mali	3,3
73	Honduras	3,3
74	Vietnam	3,3
75	Guatemala	3,3
76	Philippines	3,2
77	Japan	3,2
78	Lesotho	3,2
79	Cape Verde	3,2
80	Ecuador	3,2
81	Portugal	3,2
82	Russia	3,2
83	Spain	3,1
84 85	Colombia Jamaica	3,1
86	Pakistan	3,1
87	Paraguay	3,1 3,1
07 88	Kuwait	3,1
89	Sierra Leone	3,1
90	Chad	3
90 91	Sri Lanka	3
91	Uganda	3

RANK	COUNTRY	SCOR
93	Ukraine	3
94	Cyprus	3
95	Malawi	3
96	Congo DR	2,9
97	Benin	2,9
98	Uruguay	2,9
99	Nicaragua	2,8
100	Bangladesh	2,8
101	Brazil	2,7
102	Armenia	2,7
103	Egypt	2,7
104	Argentina	2,6
105	Italy	2,6
106	Georgia	2,6
107	Turkey	2,6
108		2,6
109	Lebanon	2,6
110	Bulgaria	2,5
111	Lithuania	2,5
112	Montenegro	2,5
113	Nepal	2,5
114	Slovenia	
115	Mongolia	2,5
116	Poland	2,5
117	Bolivia	2,5
, 118	Latvia	2,4
119	Albania	2,4
120	Kyrgyz Republic	2,4
121	El Salvador	2,4
122	Hungary	2,4
123	Tunisia	
123	Zimbabwe	2,3
	Algeria	2,3
125 126		2,2
	Iran Romania	2,2
127		2,2
128	Macedonia Mauritania	2,2
129		2,1
130	Greece	2,1
131	Yemen	2
132	Slovak Republic	2
133	Croatia	1,9
134	Burundi	1,8
135	Bosnia and Herzegovina	1,7
136	Moldova	1,7
137	Serbia	1,7
138	Venezuela	1,3

### **COUNTRY CAPACITY TO RETAIN TALENT**

To what extent does your country retain talented people?

R/

extent—the best and brightest stay and pursue opportunities in the country]

NK	COUNTRY	SCORE
	Switzerland	6,1
	USA	5,6
	UAE	5,6
	Norway	5.5
	Qatar	5,5
	Singapore	5,5
	UK	5,4
	Malaysia	5,3
	Netherlands	5,2
	Hong Kong	5,2
	Finland	5,2
	Luxembourg	5,1
	Sweden	5
	Iceland	4,9
	Chile	4,9
	Canada	4,8
	Germany	4,8
	Ireland	4.7
	Saudi Arabia	4.7
	Rwanda	4.7
	Panama	4.7
	Denmark	4.7
	Belgium	4,6
	Austria	4,6
	Israel	4,5
	Australia	4,5
	Costa Rica	
	Bahrain	4,5 4,4
	Korea	
		4,4
	Malta New Zealand	4.4
		4,4
	India	4,3
	China	4,2
	Oman	4,2
	Indonesia	4,2
	Barbados	4,2
	Azerbaijan	4,1
	Japan	4,1
}	Taiwan	4,1
)	Guatemala	4
	Bhutan	4
	Thailand	3,9
}	Lao	3,9
Ļ	Tajikistan	3.9
5	Liberia	3,8
	Peru	3,8

### [1 = not at all—the best and brightest leave to pursue opportunities abroad; 7 = to a great

	SCORE
	3,8
	3,8
	3,8
	3,8
	3,8
	3,7
	3,7
	3,7
	3,7
	3,7
	3,7
	3,7
ic	3,6
obago	3,6
	3,6
	3,6
	3,6
	3,6
	3,5
	3,5
	3,5
	3,5
	3,5
	3,5
	3,5
	3,5
	3,5
	3,5
	3.5
	3,4
	3,4
	3,4
public	3,4
	3,3
	3,3
	3,3
	3,3
	3,3
	3,3
	3,3
	3,2
	3,2
	3,2
	3,2
	3,2
	3,2

RANK	COUNTRY	SCORE
	Gabon	
93	Slovenia	3,2
94		3,1
95	Uganda Ciarra Laona	3,1
96	Sierra Leone	3
97	Bangladesh	3
98	Jamaica	3
99	Poland	3
100	Georgia	3
101	Montenegro	3
102	Nicaragua	2,9
103	Mauritania	2,9
104	Egypt	2,9
105	Madagascar	2,9
106	Lithuania	2,9
107	Italy	2,9
108	Lebanon	2,8
109	Armenia	2,8
110	Tunisia	2,8
111	Benin	2,8
112	Chad	2,7
113	Nepal	2,7
114	Bolivia	2,7
115	Macedonia	2,7
116	Algeria	2,7
117	Albania	2,7
118	Latvia	2,6
119	Cameroon	2,6
120	El Salvador	2,6
121	Congo DR	2,6
122	Iran	2,6
123	Slovakia	2,6
124	Greece	2,6
125	Bulgaria	2,6
126	Kyrgyz Republic	2,5
127	Ukraine	2,5
128	Mongolia	2,5
129	Zimbabwe	2,4
130	Hungary	2,4
131	Burundi	2,2
132	Croatia	2,2
133	Romania	2,1
134	Bosnia and Herzegovina	1,9
135	Yemen	1,9
136	Moldova	1,9
137	Serbia	1,7
138	Venezuela	1,7

### SHORT TERM NEED OF QUALIFIED LABOR

To what extent does your country need additional qualified labor?

[1 = high demand; 10 = low demand]

Source: World Bank, OECD

COUNTRY	SHORT TERM NEED OF WORKERS
Belarus	1,20
Thailand	1,22
Qatar	1,24
Singapore	1,29
Monaco	1,30
St. Kitts and Nevis	6,37
Gibraltar	1,40
Macao SAR, China	1,41
Isle of Man	1,42
Hong Kong SAR, China	1,48
Liechtenstein	1,51
Japan	1,55
Korea, Rep.	1,61
Bahrain	1,63
Cuba	1,65
Andorra	1,77
Germany	1,79
Brunei Darussalam	1,80
Czech Republic	1,80
United Arab Emirates	1,81
Myanmar	1,83
Vietnam	1,87
Kuwait	1,91
Switzerland	1,92
Moldova	1,93
Malta	1,99
Cambodia	1,99
Faroe Islands	2,00
Hungary	2,01
China	2,02
Bhutan	2,05
Iceland	2,06
Cayman Islands	2,07
Trinidad and Tobago	2,08
Malaysia	2,13
Norway	2,16

COUNTRY	SHORT TERM NEEL OF WORKERS
United Kingdom	2,16
Poland	2,17
Austria	2,19
Luxembourg	2,21
United States	2,21
Korea, Dem. People's Rep.	2,23
Maldives	2,24
Russian Federation	2,31
Romania	2,31
Denmark	2,35
Netherlands	2,37
New Zealand	2,37
Australia	2,37
Estonia	2,41
Azerbaijan	2,42
Seychelles	2,43
Lao PDR	2,43
Mexico	2,47
India	2,47
Nepal	2,47
Canada	2,49
Bangladesh	2,49
Aruba	2,53
Bermuda	2,53
Sri Lanka	2,53
Chile	2,55
Bulgaria	2,57
Sweden	2,62
Mauritius	2,66
San Marino	2,67
Peru	2,71
Lebanon	2,73
Channel Islands	2,74
Slovenia	2,77
Bolivia	2,77
Guatemala	2 78

COUNTRY	SHORT TERM NEED OF WORKERS
Ukraine	2,78
El Salvador	2,79
Belgium	2,79
Kazakhstan	2,84
Indonesia	2,85
Panama	2,86
Lithuania	2,87
Ecuador	2,88
Finland	2,90
Paraguay	2,91
Nicaragua	2,91
Argentina	2,92
Slovak Republic	2,97
Saudi Arabia	2,97
Papua New Guinea	2,97
Ireland	2,99
Uruguay	3,01
Latvia	3,01
Virgin Islands (U.S.)	3,05
Venezuela, RB	3,08
Sint Maarten (Dutch part)	3,09
	3,09
Honduras	3,09
Portugal	3,11
Costa Rica	3,13
Rwanda	3.13
Mongolia	3.14
Benin	3.17
Philippines	3,21
Italy	3.23
Madagascar	3,25
France	3,27
Greenland	3,28
Cyprus	3.37
Fiji	3,38
British Virgin Islands	3,40

COUNTRY	SHORT TERM NEED
	OF WORKERS
Colombia	3,41
Vanuatu	3,41
Turkmenistan	3,42
Tonga	3,45
Djibouti	3,45
	3.47
Georgia	3.49
Sierra Leone	
Barbados	3,51
Pakistan	3,51
Northern Mariana Islands	3,53
Uzbekistan	
Puerto Rico	3,62
Iran, Islamic Rep.	3,63
Turkey	3,63
Kyrgyz Republic	3,64
Brazil	3,67
Suriname	3,67
Croatia	3,70
Zimbabwe	3,72
Tanzania	3,72
Morocco	3.73
Liberia	3,73
Burundi	3.79
Guam	3,79
American Samoa	3,80
Ghana	3,83
Cabo Verde	3,87
Cameroon	3,87
Burkina Faso	3,93
Ethiopia	3,94
Uganda	3,96
Samoa	4,01
Timor-Leste	4,07
Guyana	4,08
Central African Republic	4,08

COUNTRY
Belize
Jamaica
Algeria
Congo, Dem. Rep
Тодо
Eritrea
Guinea-Bissau
Antigua and Barb
Equatorial Guinea
Serbia
Nigeria
Bahamas, The
Tunisia
Guinea
New Caledonia
Armenia
Albania
Tajikistan
Malawi
Egypt, Arab Rep.
Montenegro
Dominican Repub
Niger
Turks and Caicos
Afghanistan
Chad
Haiti
Zambia
Spain
Cote d'Ivoire
Angola
Jordan
French Polynesia
Somalia
Kenya
Senegal

	SHORT TERM NEED OF WORKERS
	4,10
	4,13
	4,14
	4,22
	4,26
	4,26
	4,27
a	4,30
	4,33
	4,33
	4.33
	4.39
	4,43
	4.43
	4,45
	4,46
	4,49
	4,49
	4,51
	4,60
	4,70
	4,71
	4,72
ands	4,73
	4,73
	4,76
	4,77
	4,80
	4,81
	4,89
	4,92
	4,97
	4,98
	5,02
	5,03
	5,03

COUNTRY	SHORT TERM NEED OF WORKERS
Syrian Arab Republic	5,06
Oman	5,10
Mauritania	5,17
Mali	5,25
Congo, Rep.	5,27
St. Lucia	5,36
St. Vincent and the Grenadines	5,36
Micronesia, Fed. Sts.	5,44
Sudan	5,46
Libya	5,64
Sao Tome and Principe	5,65
Botswana	5,68
Greece	5,71
Bosnia and Herzegovina	6,03
Dominica	6,03
Palau	6,07
Iraq	6,07
Yemen, Rep.	6,09
Gabon	6,20
Macedonia, FYR	6,41
Nauru	6,67
Comoros	6,80
Tuvalu	6,83
South Africa	6,91
Kosovo	7,07
South Sudan	7,23
Swaziland	7,36
Grenada	7,37
Namibia	7,52
Lesotho	7,71
West Bank and Gaza	8,10
Mozambique	8,15
Kiribati	8,50
Solomon Islands	8,88
Gambia, The	9,37
Marshall Islands	9,50

# **Application Processing Time**

Application processing times can vary greatly from one scheme to another due

to the duration of background checks and the efficiency of the administrative units doing the work. The public sector will usually be less efficient than the private sector in certain aspects; this is why many governments don't mind delegating some of the process to the private sector.

COUNTRY	PROGRAM	TYPE OF RESIDENCY	APPLICATION PROCESSING TIME	PR PROCESSING TIME	CITIZENSHIP PROCESSING TIME
Andorra	Professional with International Outlook	Temporary	3 days	Unknown	6 months
Andorra	Residence without Work	Temporary	3 days	Unknown	6 months
Andorra	Self Employed	Temporary	3 days	Unknown	6 months
Anguilla	PPR- Investor	Permanent	2 months	Initial residence	20 months
Anguilla	PPR- Real Estate for retiree	Permanent	3 months	Initial residence	20 months
Antigua and Barbuda	CBI- Donation	Citizenship	4 months	Not applicable	Initial status
Antigua and Barbuda	CBI-Business Investment	Citizenship	4 months	Not applicable	Initial status
Antigua and Barbuda	CBI-Real Estate	Citizenship	4 months	Not applicable	Initial status
Argentina	Investor	Temporary	2 days	2 days	24 months
Argentina	Rentier	Temporary	2 days	2 days	24 months
Australia	Business Innovation	Temporary	9 months	9 months	3 months
Australia	Business Talent-Significant Business History	Permanent	9 months	Initial residence	3 months
Australia	Business Talent-Venture Capitalist Stream	Permanent	9 months	Initial residence	3 months
Australia	Entrepreneur Stream	Temporary	9 months	9 months	3 months
Australia	Investor	Temporary	9 months	9 months	3 months
Australia	Premium Investor	Temporary	9 months	9 months	3 months
Australia	Significant Investor	Temporary	9 months	9 months	3 months
Austria	Gainful employment Excepted	Temporary	4 weeks	4 months	6 months
Austria	Self Employed	Temporary	4 weeks	4 months	6 months
Bahamas	Business Investment	Permanent	3 months	Initial residence	1 month
Bahamas	PR- Real Estate purchase	Permanent	2 months	Initial residence	1 month
Barbados	Special Entry and Reside Permit	Permanent	1 month	Initial residence	12 months
Belgium	Self Employed	Temporary	7 months	5 months	24 months
Bermuda	New Business Work Permit	Temporary	2 weeks	Unknown	4 months
Bermuda	Residential Certificates	Temporary	4 months	Unknown	4 months
British Virgin Islands	Residency without employment	Temporary	2 weeks	3 days	6 months
British Virgin Islands	Self-Employed	Temporary	1 week	3 days	6 months
Bulgaria	Entrepreneur	Permanent	1 year and 3 month	Initial residence	15 months
Bulgaria	Entrepreneur- Temporary	Temporary	3 months	9 months	15 months
Bulgaria	Investor program	Permanent	1 year and 3 month	Initial residence	15 months
Bulgaria	Investor program-fast track option	Permanent	1 year and 3 month	Initial residence	6 months
Bulgaria	Investor program-Private Shares	Permanent	3 months	Initial residence	15 months
Bulgaria	Real Estate option	Temporary	3 months	9 months	15 months

Nevertheless, governments from leading nations usually like to keep things inhouse so they can have greater control over who comes in. We have listed the processing times of nearly 200 schemes.

TOTAL TIME TO PR	TOTAL TIME TO PASSPORT			
84.1 months	246.6 months			
84.1 months	246.6 months			
84.1 months	246.6 months			
2 months	83 months			
3 months	84 months			
Not applicable	4 months			
Not applicable	4 months			
Not applicable	4 months			
36.15 months	84.6 months			
36.15 months	84.6 months			
30 months	60.5 months			
9 months	60.5 months			
9 months	60.5 months			
66 months	81.5 months			
66 months	81.5 months			
30 months	60.5 months			
66 months	81.5 months			
64.8 months	126.85 months			
64.8 months	126.85 months			
3 months	125 months			
2 months	124 months			
1 month	97 months			
72 months	91 months			
120.4 months	64.6 months			
Not required	68.2 months			
300.5 months	67.4 months			
300.3 months	66.3 months			
15 months	91 months			
72 months	147.2 months			
15 months	90.2 months			
15 months	33.2 months			
3 months	78.2 months			
72 months	147.2 months			

COUNTRY	PROGRAM	TYPE OF RESIDENCY	APPLICATION PROCESSING TIME	PR PROCESSING TIME	CITIZENSHIP PROCESSING TIME
Cambodia	CBI- Donation	Citizenship	8 months	Not applicable	Initial status
Cambodia	CBI-Investment	Citizenship	8 months	Not applicable	Initial status
Canada	BC- Immigrant Entrepreneur	Temporary	4 months	6 months	12 months
Canada	Federal Start-up Visa - Angel Investor	Permanent	6 months	Initial residence	12 months
Canada	Federal Start-up Visa - Incubators	Permanent	6 months	Initial residence	12 months
Canada	Federal Start-up Visa- Venture Capitalist	Permanent	6 months	Initial residence	12 months
Canada	Ontario- Immigrant Entrepreneur	Temporary	6 months	6 months	12 months
Canada	Quebec Entrepreneur Program	Permanent	4 years	Initial residence	12 months
Canada	Quebec Investor Program	Permanent	5 years	Initial residence	12 months
Cape Verde	Citizenship by Investment	Citizenship	1 year	Not applicable	Initial status
Cayman Islands	Independent Means- Certificate of Direct Investment	Long Term	6 weeks	Not required	6 months
Cayman Islands	Independent Means-Certificate of Permanent Resi- dence	Permanent	6 weeks	Initial residence	6 months
Cayman Islands	Independent Means-Residence Certificate	Long Term	6 weeks	Not required	6 months
Cayman Islands	Independent Means-Residence Certificate Little Cayman or Brac	Long Term	6 weeks	Not required	6 months
Chile	Investor Capital Area	Temporary	3 months	6 months	12 months
Chile	Rentier Capital Area	Temporary	3 months	6 months	2 months
Comoros	CBI	Citizenship	2 months	Not applicable	Initial status
Costa Rica	Investor	Temporary	3 months	3 months	24 months
Costa Rica	Rentier	Temporary	3 months	3 months	24 months
Cyprus	CBI-Business	Citizenship	9 months	Not applicable	Initial status
Cyprus	CBI-Combination	Citizenship	9 months	Not applicable	Initial status
Cyprus	CBI-Financial assets	Citizenship	9 months	Not applicable	Initial status
Cyprus	CBI-Real Estate	Citizenship	9 months	Not applicable	Initial status
Czech Republic	Long term Visa- Business Reason	Temporary	4 months	2 months	6 months
Denmark	Start up (Self-employed)	Temporary	2 months	8 months	7 months
Dominica	CBI-Donation	Citizenship	2 months	Not applicable	Initial status
Dominica	CBI-Real Estate	Citizenship	2 months	Not applicable	Initial status
Fiji	Assured Income	Temporary	1 month	No PR	3 months
Fiji	Investor	Temporary	1 month	No PR	3 months
Fiji	Investor-7 years	Temporary	1 month	No PR	3 months
Finland	Self Employed	Temporary	4 months	3 months	9 months
France	CRCEE- Exceptional Economic Contribution	Temporary	2 months	4 months	20 months
France	Passport Talent- Entrepreneur	Temporary	4 months	4 months	20 months
France	Passport Talent- Innovator	Temporary	4 months	4 months	20 months
France	Passport Talent- Investor	Temporary	4 months	4 months	20 months
Germany	Self Employed	Temporary	2 months	2 months	6 months

TOTAL TIME TO PR	TOTAL TIME TO PASSPORT
Not applicable	8.8 months
Not applicable	8.8 months
16 months	64.05 months
6 months	54.05 months
6 months	54.05 months
6 months	54.05 months
18 months	66.05 months
47 months	95.05 months
58 months	106.05 months
Not applicable	12 months
97.4 months	68.8 months
1.4 months	68.8 months
97.4 months	68.8 months
97.4 months	68.8 months
21.3 months	75.5 months
21.3 months	65.5 months
Not applicable	2 months
42 months	111.4 months
42 months	111.4 months
Not applicable	9.1 months
Not applicable	9.1 months
Not applicable	9.1 months
Not applicable	9.1 months
66 months	130.2 months
58 months	117.6 months
Not applicable	2 months
Not applicable	2 months
No PR	64.2 months
No PR	64.2 months
No PR	64.2 months
55 months	124.05 months
126 months	82.8 months
104 months	84.8 months
104 months	84.8 months
104 months	84.8 months
64 months	104.2 months

COUNTRY	PROGRAM	TYPE OF RESIDENCY	APPLICATION PROCESSING TIME	PR PROCESSING TIME	CITIZENSHIP PROCESSING TIME
Gibraltar	HNWI Residence	Temporary	1 month	Not required	6 months
Greece	Golden Visa-Investor	Temporary	2 months	4 months	30 months
Greece	Golden Visa-Real Estate	Temporary	2 months	4 months	30 months
Grenada	CBI-NTF Contribution	Citizenship	3 months	Not applicable	Initial status
Grenada	CBI-Real Estate	Citizenship	3 months	Not applicable	Initial status
Hong Kong	Entrepreneur	Temporary	4 weeks	3 months	6 months
Hong Kong	Entrepreneur- Start-up Businesses	Temporary	4 weeks	3 months	6 months
Hungary	Settlement Permit- National Economic Interest	Permanent	3 months	Initial residence	5 months
Iceland	Work Permit	Temporary	3 months	3 months	5 months
Indonesia	Investor	Temporary	6 weeks	1 week	7 months
Ireland	Immigrant Entrepreneur Programme-Enterprise Investment	Temporary	4 months	7 months	7 months
Ireland	Immigrant Investor Programme-Endowment	Temporary	4 months	7 months	7 months
Ireland	Immigrant Investor Programme-Enterprise Invest- ment	Temporary	4 months	7 months	7 months
Ireland	Immigrant Investor Programme-Investment Funds	Temporary	4 months	7 months	7 months
Ireland	Immigrant Investor Programme-REIT	Temporary	4 months	7 months	7 months
Isle of Man	Tier 1-Investor	Temporary	1 day	6 months	6 months
Italy	Elective residence	Temporary	3 weeks	3 months	24 months
Italy	Self-Employed - Entrepreneur	Temporary	3 weeks	3 months	24 months
Italy	Self-Employed - Start-up	Temporary	1 month	3 months	24 months
Japan	Business Manager	Temporary	2 months	6 months	12 months
Jersey	High Value Residency	Temporary	2 weeks	6 months	6 months
Latvia	Individual Merchant	Temporary	1 week	2 weeks	12 months
Latvia	Invest Credit Institution	Temporary	1 week	2 weeks	12 months
Latvia	Investing Bond	Temporary	1 week	2 weeks	12 months
Latvia	Real Estate Owner	Temporary	1 week	2 weeks	12 months
Latvia	Share Capital	Temporary	1 week	2 weeks	12 months
Liechtenstein	Residency without gainful employment	Temporary	3 months	2 weeks	4 months
Luxembourg	Private Reasons	Temporary	3 months	6 months	8 months
Macau	Major Investment	Temporary	2 years	1.5 months	6 months
Malaysia	Investor	Temporary	2 months	Not required	12 months
Malaysia	Malaysia My Second Home-A50	Long term	4 months	Not required	12 months
Malaysia	Malaysia My Second Home-U50	Long term	4 months	Not required	12 months
Malta	Global Residence Programme	Permanent	1 month	Initial residence	1 month
Malta	Individual Investor Programme	Citizenship	1 year and 1 month	Not applicable	Initial status
Mauritius	Investor	Permanent	2 months	Initial residence	12 months
Mauritius	Property Development Scheme	Permanent	1 week	Initial residence	12 months

TOTAL TIME TO PR	TOTAL TIME TO PASSPORT			
Not required	85.4 months			
66 months	116.5 months			
66 months	116.5 months			
Not applicable	3 months			
Not applicable	3 months			
87.8 months	94 months			
87.8 months	94 months			
3 months	104.05 months			
54 months	92.4 months			
37.6 months	68.6 months			
71 months	72 months			
71 months	72 months			
71 months	72 months			
71 months	72 months			
71 months	72 months			
66.05 months	85.05 months			
63.6 months	145.6 months			
63.6 months	145.6 months			
64 months	146 months			
128 months	74.4 months			
66.4 months	85.4 months			
60.6 months	132.65 months			
60.6 months	132.65 months			
60.6 months	132.65 months			
60.6 months	132.65 months			
60.6 months	132.65 months			
63.4 months	367.05 months			
69 months	71.1 months			
109.5 months	115.55 months			
62 months	134.2 months			
Not required	136.2 months			
Not required	136.2 months			
1 month	62.2 months			
Not applicable	13.2 months			
2 months	38.2 months			
0.2 month	36.4 months			

COUNTRY	PROGRAM	TYPE OF RESIDENCY	APPLICATION PROCESSING TIME	PR PROCESSING TIME	CITIZENSHIP PROCESSING TIME
Monaco	Carte de Sejour	Temporary	6 weeks	Not required	24 months
Morocco	Carte de Sejour	Temporary	1 week	Not required	1 month
Netherlands	Innovative start-up	Temporary	4 months	7 months	12 months
Netherlands	Wealthy Foreign National (Foreign Investor)	Temporary	4 months	7 months	12 months
New Zealand	Entrepreneur	Temporary	6 months	6 months	5 months
New Zealand	Global Impact Entrepreneur	Temporary	4 weeks	6 months	5 months
New Zealand	Investor (2)	Temporary	10 months	6 months	5 months
New Zealand	Investor Plus (1)	Temporary	10 months	6 months	5 months
Norway	Self Employed	Temporary	8 months	10 months	11 months
Panama	Fixed Term Deposit Investment	Temporary	2 months	Direct transition	12 months
Panama	Forest Investor	Temporary	2 months	Direct transition	12 months
Panama	Investor Macro-Company	Temporary	2 months	Direct transition	12 months
Panama	Mixed Investment (Fixed Term & Real Estate)	Temporary	2 months	Direct transition	12 months
Panama	Nationals of specific Friendly Countries	Permanent	2 months	Initial residence	12 months
Panama	Real Estate Investment	Temporary	2 months	Direct transition	12 months
Panama	Rentier	Permanent	2 months	Initial residence	12 months
Panama	Retirement	Permanent	2 months	Initial residence	12 months
Peru	Investor	Temporary	6 weeks	1 week	12 months
Peru	Rentier	Temporary	6 weeks	1 week	12 months
Portugal	Golden Residency-10 Job Creation	Temporary	5 months	2 months	2 months
Portugal	Golden Residency-Artistic Investment	Temporary	5 months	2 months	2 months
Portugal	Golden Residency-Capital Investment	Temporary	5 months	2 months	2 months
Portugal	Golden Residency-Real Estate	Temporary	5 months	2 months	2 months
Portugal	Golden Residency-Research Investment	Temporary	5 months	2 months	2 months
Portugal	Golden Residency-Specific Capital Investment	Temporary	5 months	2 months	2 months
Portugal	Golden Residency-Specific Real Estate	Temporary	5 months	2 months	2 months
Romania	Residence for Commercial Activities	Temporary	6 weeks	6 months	12 months
Russia	Entrepreneur	Temporary	6 months	2 months	12 months
Russia	Investor	Temporary	6 months	2 months	12 months
Saint Kitts and Nevis	CBI-Real Estate Option	Citizenship	2 months	Not applicable	Initial status
Saint Kitts and Nevis	CBI-Sugar Industry Contribution	Citizenship	2 months	Not applicable	Initial status
Saint Lucia	CBI- Saint Lucia National Economic Fund	Citizenship	3 months	Not applicable	Initial status
Saint Lucia	CBI-Business	Citizenship	3 months	Not applicable	Initial status
Saint Lucia	CBI-Government Bonds	Citizenship	3 months	Not applicable	Initial status
Saint Lucia	CBI-Real Estate	Citizenship	3 months	Not applicable	Initial status
Seychelles	Investor	Temporary	3 days	Unknown	12 months
Singapore	GIP -Option A Business	Permanent	7 months	Initial residence	8 months

TOTAL TIME TO PR	TOTAL TIME TO PASSPORT			
Not required	145.6 months			
180.2 months	61.4 months			
71 months	76.2 months			
71 months	76.2 months			
36 months	71.2 months			
36.8 months	66 months			
40 months	75.2 months			
40 months	75.2 months			
54 months	103.4 months			
26 months	74.5 months			
26 months	74.5 months			
26 months	74.5 months			
26 months	74.5 months			
2 months	74.5 months			
26 months	74.5 months			
2 months	74.5 months			
2 months	74.5 months			
37.6 months	37.9 months			
37.6 months	37.9 months			
67 months	73.5 months			
67 months	73.5 months			
67 months	73.5 months			
67 months	73.5 months			
67 months	73.5 months			
67 months	73.5 months			
67 months	73.5 months			
67.4 months	109.8 months			
20 months	54.4 months			
20 months	54.4 months			
Not applicable	2 months			
Not applicable	2 months			
Not applicable	3 months			
Not applicable	3 months			
Not applicable	3 months			
Not applicable	3 months			
12.1 months	148.15 months			
7 months	39.2 months			

COUNTRY	PROGRAM	TYPE OF RESIDENCY	APPLICATION PROCESSING TIME	PR PROCESSING TIME	CITIZENSHIP PROCESSING TIME
Singapore	GIP -Option B Gip Fund	Permanent	7 months	Initial residence	8 months
Slovakia	Temporary Residence-Business	Temporary	3 months	3 months	24 months
South Korea	Big Investor	Permanent	2 months	Initial residence	24 months
South Korea	Investor - Guaranteed Investment	Temporary	6 months	1.5 months	24 months
South Korea	Investor - Real Estate	Temporary	6 months	1.5 months	24 months
South Korea	Investor - Risk-based Investment	Temporary	6 months	1.5 months	24 months
Spain	Investor- Public Debt	Temporary	1 month	3 months	24 months
Spain	Investor- Real Estate	Temporary	1 month	3 months	24 months
Spain	Investor- Shares or bank deposits	Temporary	1 month	3 months	24 months
Spain	Investor-Business Project	Temporary	1 month	3 months	24 months
Spain	Start-up	Temporary	1 month	3 months	24 months
Sweden	Self Employed	Temporary	4 weeks	1 month	6 months
Switzerland	Rentier	Temporary	3 months	Unknown	18 months
Switzerland	Self-Employed	Temporary	3 months	Unknown	18 months
Taiwan	Investor - Bonds	Permanent	6 months	Initial residence	24 months
Taiwan	Investor- Business	Permanent	6 months	Initial residence	24 months
Thailand	Investor	Permanent	6 weeks	Initial residence	12 months
Turks and Caicos Islands	PRC-Business	Permanent	2 months	Initial residence	4 months
Turks and Caicos Islands	PRC-Public Project	Permanent	2 months	Initial residence	4 months
Turks and Caicos Islands	PRC-Real Estate	Permanent	2 months	Initial residence	4 months
UAE	Business Investor	Temporary	1 week	No PR	12 months
UAE	Real Estate Investor-Land Licence	Temporary	2 weeks	No PR	12 months
UK	Tier 1 - Entrepreneur - 200K	Temporary	3 weeks	1 days	6 months
UK	Tier 1 - Entrepreneur - 50K	Temporary	3 weeks	1 days	6 months
UK	Tier1-Investor	Temporary	1 day	1 days	6 months
UK	Tier1-Investor 10M Option	Temporary	1 day	1 days	6 months
UK	Tier1-Investor 5M Option	Temporary	1 day	1 days	6 months
Uruguay	Retirement-Gov Bonds	Permanent	1 year	Initial residence	6 months
Uruguay	Retirement-Real Estate	Permanent	1 year	Initial residence	6 months
US Virgin Islands	EB-5	Temporary	18 months (10y China)	17 months	5 months
US Virgin Islands	EB-5 - Regional Center	Temporary	18 months (10y China)	17 months	5 months
USA	EB-5	Temporary	18 months (10y China)	17 months	5 months
USA	EB-5 - Regional Center	Temporary	18 months (10y China)	17 months	5 months
Vanuatu	Capital Investment Immigration Plan	Citizenship	3 months	Not applicable	Initial status

TOTAL TIME TO PR	TOTAL TIME TO PASSPORT			
7 months	39.2 months			
66 months	188.05 months			
2 months	86.1 months			
67.5 months	90.1 months			
67.5 months	90.1 months			
67.5 months	90.1 months			
64 months	145.05 months			
64 months	145.05 months			
64 months	145.05 months			
64 months	145.05 months			
64 months	145.05 months			
25.8 months	67 months			
151 months	169.4 months			
151 months	169.4 months			
6 months	90.05 months			
6 months	90.05 months			
1.4 months	73.45 months			
2 months	67 months			
2 months	67 months			
2 months	67 months			
No PR	252.25 months			
No PR	252.45 months			
36.65 months	66.65 months			
36.65 months	66.65 months			
60.1 months	78.1 months			
24.1 months	66.1 months			
36.1 months	66.1 months			
12 months	54.2 months			
12 months	54.2 months			
89 months	113.5 months			
89 months	113.5 months			
89 months	113.5 months			
89 months	113.5 months			
Not applicable	3.1 months			

### **APPLICATION PROCESSING TIMES**

The longest processing time goes to the Quebec Immigrant Investor and Entrepreneur programs, followed by the US EB-5, which takes close to 10 years to process Chinese applicants. Both suffer due to exceptional reasons, as the Quebec government processes an application in 8 months but must wait on Canada's federal government to finalize the process (more than 40 months). The US takes 18 months for non-Chinese applicants, but given that the vast majority of applicants are in fact Chinese, the average processing time is extremely long. This causes real problems, since the investment is already made and can often be returned before the applicant has even landed. On the opposite side, the UK has been able to deliver approvals in 24h (same day, sometimes) with its Super Premium Service. Long processing times put a negative weight on the value of the product. It's the equivalent of having to wait in line at the store. The richer you are, the less likely you'll want to wait. You would be willing to pay more in order not to wait in line. The negative effect on price



is felt, and thus reduces the overall value of your product.

Furthermore, wealthier applicants have lot more options, thus making your programs even less attractive to them. If your program values UHNWI more than HNWI, your long processing time will sabotage your overall output. When your processing time is spiraling out of control – as is the case for the US EB-5 and Quebec's Entrepreneur & Investor schemes – the first order of the day should

COUNTRY	PROGRAM
Australia	Investor
Bulgaria	Investor program
Canada	Quebec Investor Program
Ireland	Immigrant Investor Programme
Netherlands	Wealthy Foreign National (Foreign Investor)
New Zealand	Investor
Singapore	GIP
UK	Tier1-Investor
USA	EB-5

be to address it. Both programs are currently under review, and we sincerely hope they understand that their programs won't fulfill their promises unless they bring delivery times up to a respectable standard.

### **DUE DILIGENCE**

Due diligence on the wealth of applicants of immigrant investor programs is commonly done by governments. The duration of due diligence can also vary according to the depth of the research.

TYPE OF RESIDENCY	APPLICATION PROCESSING TIME
Temporary	9 months
Permanent	8 months (6 more for dependents)
Permanent	8 months (5y)
Temporary	4 months
Temporary	4 months
Temporary	10 months
Permanent	7 months
Temporary	1 day (under SPS)
Temporary	18 months (4y)

The most time-consuming process is the due diligence on the investor's assets and source of funds. Some country will only ask that due diligence be done on the amount invested, whereas others (like Canada) will want it to be done on the net worth of the investor. This is also the most painful part for both the investor and the immigration consultant. Many HNWI already have poor records of their finances, and the problem is compounded when the applicant comes from an emerging country where, 20 years ago, recordkeeping was sub-standard. This is not an insurmountable problem, as the Canadian programs were never short on takers, but the reality is that the majority of investors only prove what they are able to show, as long as it passes the minimum net worth requirement. So the question arises: is it worth doing the proof of fund assessment? Does it protect you? The fair answer is no not because it doesn't achieve its purpose, but because of the lack of consistency across the board. As stated previously, most HNWI can get away with declaring only a fraction of their wealth. But the main reason is that a HNWI may have more than one pathway to your country; increased screening on one of them doesn't mean he can't get in another way.

An HNWI can have many ways to get into a country:

- Apply as a Qualified worker or Talented worker
- Open a division of its existing company and get hired as a key employee
- Get approved by one of the Entrepreneur/Start-up schemes
- Get approved as a Self-employed person
- Get in thru an investor scheme

Out of those 5-6 (if not more) ways to get residence into your country, only the investor program might require a due diligence check on your source of funds. It's likely that none of the other pathways will require it. Many industry professionals know that, and if they think their client won't pass the due diligence check, they will advise him on another path to take. This is part of the reason why immigration consultants in countries like Canada have been vocal against the due diligence on net worth, as it's painful for them to do and it's not required for other immigration categories. Unfortunately, critics of the program arise when a shady character is caught abusing the program. In these cases, the government needs to be able to say it is doing its utmost in terms of due diligence, even if its costs the program in terms of efficiency. Nevertheless, a lot can still be done to modernize and improve the application process. At the end of the day, if the UK can process an application in 24h with a level of scrutiny and safekeeping deemed sufficient for them, why should other nations take months or years? If the UK model doesn't work for your government, we advise you to follow the model used by countries like Latvia, where different delivery times are charged at



different rates. For example:

- \$200 for a standard delivery time of 3 weeks
- \$500 for a standard delivery time of 1 week

Some applicants would much rather have the security of knowing sooner and are willing and able to pay much more to have their application processed in an expedited time. The delivery-time option can even be pinned down to parts of the process in cases where an Approval-in-Principle is given first and the Entry Permit is sent only after the investment is confirmed.

# **Addressing critics**

One main critic of Residence & Citizenship programs argues that you are selling something sacred, when it needs to be earned. This is partially true of Citizenshipby-Investment schemes, as you are exchanging naturalization for a donation or an investment. The "earned" can be debated, as in most cases the donation or investment is vital to the well-being of the small nation in question. Applicants are screened for good character – and in countries with high criminality, you can hardly say they are not welcome.

But the staunchest critics are usually heard in countries where there is no Citizenship by Investment, but rather a Residence by Investment scheme, like Canada's. You will see articles stating that "the government is selling citizenship to rich Chinese". These statements are important to address before they become common, as they usually stem from anti-immigrant sentiment or an antirich bias.

To understand why, let's look at the example of the Quebec Immigrant Investor program. It provides Permanent Residence, not Citizenship. The citizenship process is the same for everyone and there are no shortcuts for rich people so the response is: "No, a rich Chinese person cannot buy citizenship".

Furthermore, the QIIP doesn't "deal the PR for cash"; it requires an investment from "investors". Now, whether investment in a government fund with 0% return is the equivalent of donating cash is up for debate. Permanent residence is offered to many other categories of immigrants, and stating that Immigrant Investors are buying residency is to say that Qualified Workers are coming in for free, and Refugees are coming in as charity cases. Such opinions are short-sighted and reveal a lack of understanding about the immigration system. Transparency, and taking the time to address hostile views, are important. Investors and Qualified Workers are part of the Economic Immigration category, which solicits immigrants based on their "economic contribution". They come to address certain needs that the government has established.

A few years ago, in their review of the Canadian Immigrant Investor program, the federal government under the Conservative party issued a staunch critique of the program, blaming the lack of contributions from immigrant investors and singling them out as not doing enough. Experts in the field were quick to point out that the party was well halfway into its second term and it basically took them 7 years to come to that conclusion, whereas during that time these same immigrant investors were abiding by their rules and conditions. The Conservatives were blaming the individual when the problem was clearly systemic and did not realize that the blame could be laid entirely at their doorstep for being inactive for so many years. As a government, you have the most power to influence things inside your country; that power does not reside in the immigrant or the immigration consultant. It's your policies that dictate the playing field – and if something is repeatedly going wrong, it's nobody's fault but yours. What the Canadian government experienced at that time was the consequence of their lack of data tracking and review of their program. Such programs need to be reviewed each year to track performance and determine whether its objectives are still being met and the needs are still the same. A failure to do that will cause you to run off-course.

One criticism of Residence & Citizenship, which is entirely justified, is the high number of scandals plaguing some programs. This was the case for the Canadian Immigrant Investor program in

the 90s and the US EB-5 today. Both were due to very similar causes that go beyond a simple lack of oversight: the pace of growth of the demand, and loose standards of compliance for intermediaries. The pace of growth will be addressed in the next chapter. What we mean by 'loose standard of compliance' is that if anyone can come in and work your program as an intermediary, you are bound to get a lot of scams and scandals involving your program (such as funds defaulting, scammers pretending to be legitimate lawyers, criminal falsifying documents, pyramid schemes etc.) Again, when corruption is systemic, there is only one place to point the finger: at a lack of oversight. The preferred model today is not to police everyone, but to partner with larger, reputable firms that will play their part in the due diligence process – very much like the Canadian and Quebec Immigrant Investor programs did by partnering with a select few "Financial Intermediaries", most of them being Global Top 2000 companies. Applications had to go through them, and they were capable and responsible for filtering out the bad seeds. They played their role in performing a service and furthered the demand for the program. Scandals and scams were reduced significantly, as the intermediaries were the first line of defense.

# **Pacing Changes**

As much as positive impact can flow from a growing demand, there can also be negative impacts if the increase is not under control. Pacing change is about management of the supply and actions that might influence the demand. It answers why you need to avoid a sudden drop in demand and sharp increases.

### SUDDEN DROP IN DEMAND OR SUDDEN SHUTDOWN

We have always promoted annual tracking of program performance and progressive changes to immigration programs. In 2014, the UK increased its Tier 1 Investor program investment requirement from £1m to £2m, creating a collapse in demand from 1087 in 2014 to 192 in 2015.

### Applications approved

PROGRAM	2012	2013	2014	2015
Tier 1 Investor	701	1160 (+60%)	1087 (-6%)	192 (-82%)

Demand started picking up again in 2016, but the loss was significant. These types of drastic changes must be avoided – not only because of the loss of potential revenue as demand drops, but also because

of the destructive effect it has on the intermediaries working on your program and supplying you with candidates. Imagine being a firm processing 500 applications a year, then finding you are dealing with 100 the next year and 150 the year after that. Imagine the catastrophic consequences on your company finances. You most likely will need to reduce your staff, perhaps by fivefold. Your office space might not be easily downsized, and due to operating costs you might start losing money. As a government, part of your work, regardless of the Ministry you work for, is to ensure the private sector flourishes and not sabotage them. This is most often due to a lack of program oversight and performance tracking. This is one of the most basic inefficiencies plaguing business immigration programs: governments leaving their program unchanged for decades, and then suddenly wanting to update it.

The most obvious example of this is the US EB-5, which has remained very much the same since 1992. It's a sign of negligence to let a program remain unchanged for so long, to the point where drastic changes might be needed. An economie has emerged around the EB-5 that can be negatively impacted by any disturbances. In the mist of proposed reforms to the program, many industry professionals have issued pleas not to increase the investment amount from \$500.000 to \$1.350.000 for the TEA option. They point out that such a sharp change will completely destabilize the program and cause demand to collapse. If the changes were to unfold between one year and the next, it would indicate a lack of understanding of basic economic principles. The EB-5 is far from being a model program, but the economy that has developed around it via the use of Regional Centers has highly positive attributes and merits a certain degree of recognition. The expertise developed in the assessment of projects by some of the better Regional Centers has important economic benefits.

	2017	2018	2019	2020	2021
Investment Requirement	\$500,000	\$700,000	\$800,000	\$900,000	\$1m
Estimated Applications Received	14,000	9,000	8,500	8,500	8,500

These are fictional estimates for example purposes and are not the result of studies or calculations, we do not claim these fictional changes should be advertised for reforms of the EB-5 program

With the number of overall applicants reaching the 10,000 mark and the apparition of the Chinese backlog, the demand needs to either be reduced below the critical 10,000 mark or the problem addressed by changes in regulations. A country the size of the US can permit itself to go as far as 100,000 applicants a year, if they spread the settlement of investors across a dozen cities and if those investors are financially secure. Removing the 10,000-applicant ceiling will enable the industry to blossom further.

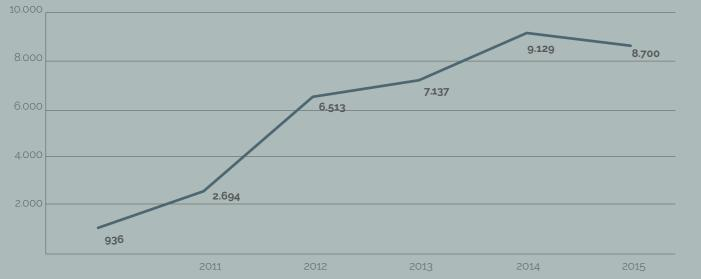
Nevertheless, to give you an example of how you might want to modify your program, we will create a fictitious example based on the EB-5 for you to understand how to pace changes. Let's say you want to increase the investment amount, but also decrease demand to below 10,000 in order to deplete your backlog.

Unless you are launching your new program and want your demand to grow, you should increase your investment amount annually, so you are never left having to make a significant increase in your investment requirement. Annual increases (as per inflation) can depend on the strength of your product and on the competition. During your annual review, you could also decide to freeze the investment amount for next year. CBI schemes, for example, face particularly tough competition, especially those whose main offering is visa-free travel to Europe. Since St Kitts & Nevis in 1984, many other CBIs have seen the light of day; some perish along the way. But it's also harder for St Kitts & Nevis to increase its prices when faced with mounting competition.

### SHARP INCREASES IN DEMAND AND PROGRAM LAUNCH

Good things can also have negative effects. Sharp demand increases can dramatically reduce quality of service when the increase is not accounted for. A drop in quality of service can be felt at the government level with increases in processing times, and from the private sector in cases like the EB-5.

We will return to the EB-5 to highlight the significant change in demand. The applications approved under the program skyrocketed after the closing of the Canadian Immigrant Investor program; the program approved 936 visas in 2010 and 6513 in 2012, a 600% increase in just 2 years.



**EB-5** Visa approved

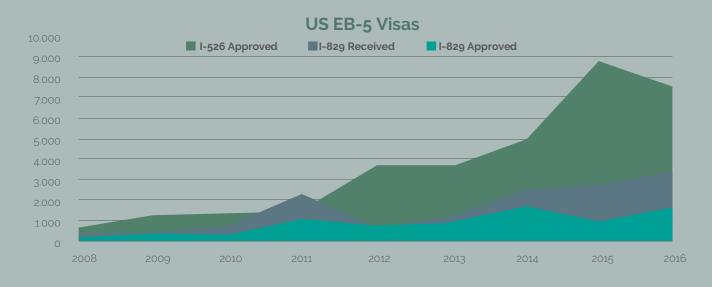
Such an increase saturated the market. Regional Centers were suddenly asked to find many more projects to finance, and such a drastic increase caused a lapse in service standards as the industry tried to adapt quickly. The private sector will never refuse more money coming their way; it's the responsibility of the government to estimate an adequate response time for the market. Simply imagine a barman having to serve 5 times the clientele he was accustomed to serving – imagine the delays, the error in orders and the overall reduction in service quality. You could bring in a busboy as barman, but it would require time for him to gain the expertise of a proper barman, and meanwhile the quality of your service would continue to be sub-standard. This is what has happened to the EB-5 from 2010 to today. Although the number of Regional Centers has increased, the program was saturated with applications. To satisfy the growing demand, Regional Centers had to find significantly more projects to finance, and one that met the irrational requirement of creating 10 jobs with a \$500,000 investment. It's improbable that this has initiated more investment projects from the private sector; instead, that projects turned to the EB-5 investors for part of their financing instead

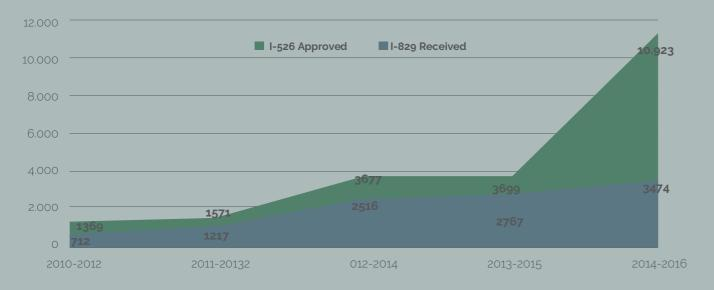
of finding it from other sources. It's possible that some good projects have emerged thanks to the EB-5 programs because they were deemed too risky by other sources of financing. But it's also a fact that some projects financed thru the EB-5 were too risky to warrant investment from reputable sources and ended up failing.

### **FOCUS ON THE EB-5 NUMBERS**

There are no reports we have found on the percentage of failed EB-5 TEA projects. When we look at the number of applicants for the conditional Green Card (I-526) and those petitioning to have those conditions removed (I-829), we see a large difference in numbers. The applicant is supposed to be able to send in his application to have his conditions removed at the end of his 2-year conditional Green Card. Approval of those applications can be delayed by a processing time that has varied over the years, from 12 months in 2014 to 18 months in 2017. Nevertheless, the time between approval of the I-526 and the petition for the I-829 should be separated by 2 years. Both sets of numbers have an important disparity that raises serious questions about the success rate of the investment projects. There were 15241 applications approved (I-526) for the program from 2010 to 2014, but only 10686 petitions have been received for permanent status from 2012 to 2016 (the period mirroring the initial applications). That is 30% less than what mirroring both periods should amount to. Both set of numbers might not correlate because of the delays and the fast pace of growth of the program during those years, but it should at least be an argument for

more precise tracking of the success rate. There is also a roughly 10% rate of denials for I-829 applications. The biggest batch of applications has been received since 2014, and it will be important for the US government to figure out the success rate after the boom in demand and whether applying for the Green Card under the EB-5 is becoming increasingly like a coin toss





### Petition by Entrepreneur to Remove Conditions

PERIOD	PETITIONS RECEIVED <sup>1</sup>	APPROVED <sup>2</sup>	DENIED <sup>3</sup>	PENDING <sup>4</sup>
FISCAL YEAR- Total				
2008	391	161	69	454
2009	437	350	57	735
2010	768	274	56	1,.167
2011	2.345	1,.067	46	2,395
2012	712	736	60	1,013
2013	1,217	844	44	1,345 '
2014	2,516	1,603	178	2,075
2015	2,767	1,067	11	4,049
2016	3.474	1,758	102	6,309
YEAR 2017 BY QUARTER				
Q1 October - December	752	95	17	7.072
Q2.January - March				
Q3.April - lune				
Q4.July - September				
D Data withheld to protect ap - Represents zero. The number of new petition: tracking system during the re	s received and entered into a	case- received in 2) The repo	eriod. ome petitions approved or previous reporting periods rt reflects the most up-to-	ŝ

### In the current saturated market,

Regional Centers usually backed by more experienced groups have thrived and their expertise has created significant gains for the American economy. Unfortunately, less well-performing Regional Centers have caused damage to the reputation of the program. In normal times, you would place a barrier to entry so Regional Centers are only reputable company with a proven track record. You would reduce the number of Regional Centers and allow the betterperforming Regional Centers to get bigger.

### **GLOBAL RESIDENCE Government Report 2017**

You would basically raise the standard of compliance to register as a Regional Center. This did not happen because of loose regulation and uncontrolled growth in demand. The private sector tends to be against more regulation, and this is justified when the government lacks the expertise and qualifications to do the job. But smart regulations can improve efficiency and channel wealth in the right direction. A program like the EB-5, if properly regulated from the start, could have accounted for much more economic benefit to the US.

# The Emergence of Innovative Start-up programs

With interest rates remaining low in Western countries, traditional passive investment schemes like immigrant investor programs have dropped in value. Access to capital has been enhanced in order to grow the economy. All efforts are directed toward growth, and many new immigration programs focusing on innovative start-ups have been implemented in the Developed world. The trend started in 2012, with the appearance of Start-up programs that solicited innovative entrepreneurs to relocate to their territory. The majority were unattractive, as they offered little to no incentives other than temporary residence. They asked for a lot while providing very little, thus the very low intake of applications.

It could be hard to see the difference between Start-up programs and Business

COUNTRY PROGRAM YEAR CREATED 2012 Federal Start-up Visa - Angel Investor Canada Hong Kong Entrepreneur - Start-up Businesses Spain UK Tier 1 - Entrepreneur - 50K Denmark Start-up (Self-employed) 2015 France Passport Talent - Innovator 2016 Immigrant Entrepreneur Programme - Enterprise Investment 2017

Investor, Entrepreneur or Self-Employed schemes. What separates Start-up programs from the more traditional schemes is that the focus is on "Talent"

### START-UP

Targets talented entrepreneurs, possibly in teams. Focus is on innovative ideas with high growth potential. Allows for third-party funding. Think of tech start-ups.

### **BUSINESS INVESTOR**

Targets wealthy businesspeople. Focus is on the injection of foreign capital into the economy. Whether is of no importance. Think of a an existing business or start one. HNWI investing in ownership of a private or publicly traded company.

### and the "Innovative ideas" of the entrepreneur.

### ENTREPRENEUR

Targets businesspeople looking to actively relocate into the country. Focus is on the investment and the experience of Will usually require job creation. Think of a small business like

### SELF-EMPLOYED

Targets professionals who can generate income from their own expertise. Focus on freelancers who can generate enough the investor is active or passive the candidate. They will either buy income to finance their livelihood. Think of a freelance consultant.



Applicants to Start-up programs are less likely to come from underdeveloped countries. It's unlikely that someone from Bhutan will be able to have an innovative business idea or the technical process to share with Switzerland, than vise-versa. This is why Start-up applicants will most likely come from developed economies or, at least, from emerging Global Cities like Shanghai or Mumbai. It's also more likely that your applicant will come from neighboring countries or from those with strong ties: for example, it's more likely that Chinese will try to go to Hong Kong than Amsterdam.

Many things can impact the success of your program other than just poor design. Inner competition (discussed in depth later in this report) is a big factor, as some applicants can simply bypass all your requirements by registering a company and then applying for temporary residence for its key employees.

Statistics about Start-up programs revealing limited impact, as intake is very low in most cases when compared to passive schemes. Statistics on Startup schemes active the last few years are usually not precise, as the breakdown of numbers is under typically a general category. There is some doubt that any start-up programs have reached 100 annual application approvals.

Intake has not reached the hundreds or thousands a year, unlike Residence & Citizenship schemes. Some programs, like Denmark's, do have quotas, limiting to 50 the number of applications approved. But in countries with 10% unemployment, innovative start-ups that create quality jobs would be welcomed in the thousands. So why is it so hard to increase those numbers? Competition is obviously a factor, but unlike Residence & Citizenship schemes - which are "attractive schemes" - the current start-up programs are "facilitating schemes". An "attractive scheme" is loaded with incentives to sway the investor into choosing your country as a destination. A "facilitating scheme" is intended to individuals who have chosen your country and only require a program to facilitate his immigration. An attractive scheme will be well publicized worldwide in the immigration industry and most likely offer commission-per-applicant referrals. Immigration professionals are more likely to promote a program that has more financial rewards for them if the quality of the product is similar. Even if this was the case and countries were starting to pay for commissionlike investor schemes, this might create

COUNTRY	PROGRAM	20	013	2	014	2	015	20	916	
		RECEIVED	APPROVED	RECEIVED	APPROVED	RECEIVED	APPROVED	RECEIVED	APPROVED	
Australia	Business Talent-Venture Capitalist Stream	211	94	252	192	300	159			Results are for Th
Canada	Federal Start-up Visa	2		32	4	61	26		40*	
Denmark	Start up (Self-employed)		38		46		27			
Hong Kong	Entrepreneur- Start-up Businesses				215		205		196	
Ireland	Immigrant Entrepreneur Programme-Enterprise Investment			8	4	21	13	44	23	
Italy	Self-Employed - Start-up					14	9*	19	11*	*An estimate, as (
Netherlands	Innovative start-up					40	10			
Spain	Startup						158		194	
UK	Tier 1 - Entrepreneur - 50K	2430	1160	1906	1087	2005	918	1607	816	

another problem. The issue with start-up programs is that they require ordinary industry professionals to acquire expertise that they are unlikely to have: an ability to evaluate the quality and feasibility of investment projects. Furthermore, the program marketing is not the same, as you might need to have presence at trade fairs and tech conventions. It will require your industry professional to team up with firms with that expertise unless they are part of a group large enough to possess those types of expertise in-house. Nevertheless, that expertise doesn't come cheap, and the financial package will need to be sufficiently compelling. To understand the level of expertise required, imagine the knowledge it takes to predict which tech project will pay off to the extent that it will generate revenue in the near future, create quality jobs and not go under after 5 years. This is not an

NOTE
The Business Talent category and don't seem to include many from the Venture Capitalist Stream.
*estimated
For the Entrepreneur stream
s only 20 applicants out of the 37 received a resident permit. Only 2 used the business incubators.
Total permits in circulation

For the entire Entrepreneur Category

easy feat, and investors make millions out of predicting these kinds of things. The actual commission for approved referrals will most likely need to be higher than passive investment schemes, as the valueadded work done by the intermediary is higher. You might also need to incentivize the industry professionals on the quality of the referrals, such that a start-up that has investment to create 30 quality jobs in the next 3 years will warrant a higher commission than one that creates 5 jobs.

Intermediaries are not the only ones in need of incentives. If I was to propose to your government millions in tax revenues and the creation of dozens of quality jobs, I will be asking you what you're willing to do for me; and temporary residence would be far from enough. There are not many earlystage start-ups in a position to relocate unless they are looking for something in particular – usually financing – but access to technology, tax incentives, qualified labour, mentoring, less red tape and better infrastructure can also form part of the reason. Which of these is your government is offering? What you have found is that some programs have finally evolved into offering a few of these incentives on top of what their country usually offers. Programs might include mentorship from experienced investors or incubators, special tax treatment, etc...



capital firm. The funding must be for the start-up, product commercialization or business development of a promising, high-value business idea. The venture capital firm must be a member of the Australian Private Equity and Venture Capital Association Limited (AVCAL).

### Objective

Meet the requirements of your venture capital agreement after you enter Australia and have a genuine and realistic commitment to continuously maintain ownership interest and engagement in your business and/or investment.

### **CANADA FEDERAL START-UP VISA - PERMANENT RESIDENCE**

Canada's Start-up Visa Program targets immigrant entrepreneurs with the skills and potential to build businesses in Canada that are innovative, can create jobs for Canadians and can compete on a global scale.

- venture capital funds; OR
- 2. Secure a minimum investment of \$75,000 if the investment comes from investors affiliated with one or more designated Canadian angel investor groups; OR
- 3. Be accepted into a designated Canadian business incubator program.

Provide a Letter of Support from a designated intermediary. Demonstrate sufficient funds to support yourself (12,300CAD + roughly 3,000CAD per dependent). Each applicant must hold at least 10 percent of the voting rights in the business, and the designated organization and the applicants must jointly hold more than 50 percent of the voting rights in the business.



- **BUSINESS TALENT-VENTURE CAPITALIST STREAM** PERMANENT RESIDENCE
- You must have received at least AUD1 million in funding from an Australian venture

1. Secure a minimum investment of \$200,000 from one or more designated Canadian

### DENMARK

### **START UP (SELF-EMPLOYED) - TEMPORARY RESIDENCE**

An entrepreneur with an innovative business idea that can contribute to growth and new employment in Denmark. Cannot be a restaurant, a retail shop, a small trade, import and export business or similar to an existing business in Denmark. Show your ability to support yourself. A bank statement showing DKK 311,412 with spouse and a child. Show your qualification in running that enterprise. You apply with a business plan, which is then evaluated by an independent panel of experts. If approved by the panel, you receive an approval letter that entitles you to apply for a work and residence permit here. The evaluation of your business plan is based on five criteria – click on them to learn how they are assessed.

- 1. How innovative is the business model?
- 2. How attractive is the market?
- 3. How capable is the applicant or team?
- 4. How scalable is the business model?
- 5. Can this start-up be recommended for Start-up Denmark?"

### Objective

You will need to apply for a revaluation by the expert panel at Start-up Denmark. Meet the conditions for your original residence permit.

### FRANCE

### PASSPORT TALENT- INNOVATOR TEMPORARY RESIDENCE

You must justify an innovative economic project, and be recognized by a public body. You need to provide documentation establishing the innovative nature of your economic project in France (in particular because of its nature, purpose and duration). Also documentation that establishes recognition of the project by a public body.

## HONG KONG

An applicant who wishes to establish or join a start-up business may also submit an application. The Immigration Department may consider the application favourably if the start-up business concerned is supported by a government-backed programme with a rigorous vetting and selection process, and the applicant is the proprietor or partner of the start-up company or a key researcher of the relevant project.

Examples of government-backed programmes include:

- 1. StartmeupHK Venture Programme administered by InvestHK;
- 2. Incu-App, Incu-Bio and Incu-Tech programmes administered by the Hong Kong Science and Technology Parks Corporation;
- 3. Cyberport Incubation Programme;
- 4. Small Entrepreneur Research Assistance Programme and Enterprise Support Scheme administered by the Innovation and Technology Commission; and

Photocopy of proof of the applicant's financial standing (e.g., bank statements) is required, as is a detailed 2-year investment plan that contains details of the proposed business activities, amount of investment, creation of local jobs, setting up of an office/ showroom/warehouse.etc.

### ENTREPRENEUR- START-UP BUSINESSES - TEMPORARY RESIDENCE

5. Design Incubation Programme administered by the Hong Kong Design Centre.

### IRELAND

### **IMMIGRANT ENTREPRENEUR PROGRAMME-ENTERPRISE INVESTMENT TEMPORARY RESIDENCE**

A high potential start-up in the innovation economy. The scheme is not intended for retail, personal services, catering or other businesses of this nature. While each application will have to be considered on its merits, the sort of businesses intended for this programme are those that are part of the innovation economy, in areas of high potential growth in the future. The State agencies will play a key role in evaluating the suitability of proposed business proposals for the programme. Applicants must have secured funding of a minimum of €50,000 from one or a combination of the following sources:

- 1. Their own resources.
- 2. A business loan.
- 3. Business Angel/Venture Capital funding.
- 4. Grant from an Irish State Agency.

The applicant must provide evidence of the funds that are to be used for the proposed start-up, the provenance of those funds and the ability of the applicant to transfer those funds to Ireland. If the applicant is applying in respect of an existing business enterprise that is relocating to Ireland, the most recent audited accounts for that business should be submitted in support of the application. In all cases, a comprehensive business plan for the innovation start-up proposal will be required for scrutiny by the Evaluation Committee. No initial job creation targets will be set, as it is recognised that such businesses can take some time to get off the ground. But it is understood that a high-potential start-up is expected to be capable of creating 10 jobs in Ireland.

### **Objective**

It is recognised that Start-up ventures have a high rate of failure. In the event of the venture failing, the immigration status of the participant will be reviewed and they will need to make an application to remain in Ireland on another basis. This could include a further application under the entrepreneur programme or an application for an employment permit or green card. Such applications would be subject to any immigration rules in place at the time.

### ITALY **SELF-EMPLOYED - START-UP - TEMPORARY RESIDENCE**

We refer specifically and explicitly to innovative start-ups to underscore that our target is not any and all new enterprises, but those whose business is closely linked to innovation and technology. The future company will have to qualify as an innovative start-up as defined by Decree 179/2012, that is: it will have to be incorporated as a limited company or a cooperative under Italian law domiciled in Italy or in any EU member state, as long as it has a branch in Italy. The innovative start-up status lasts for 5 years, providing that the business meets the following conditions: it does not list on a regulated market or multilateral trading system; its annual sales do not exceed 5 million euros; it does not distribute dividends. Moreover, to enjoy the status of an innovative start-up, your company will have to:

- 1. Be engaged solely or primarily in technological innovation;
- of a company or line of business;
- 3. Meet at least one of the following additional criteria:
  - a. Devote at least 15% of its expenditure to Research and Development (R&D);
  - b. Have at least one third of its team composed of PhD students or graduates, or of personnel who have been working in research for at least 3 years; alternatively, at least two-thirds should hold a Master's degree;
  - c. Be the owner, filer or licensee of a patent, industrial property right, or owner of original software registered with the Società Italiana degli Autori ed Editori (Italian Society of Authors and Publishers – SIAE).

No restrictions are applied with respect to the entrepreneur's age, the start-up's business sector, or the region of Italy where it will be located. A minimum investment of 50,000 establish their own innovative business, including cuts to red tape; innovative start-ups can be registered for free. No fees are due for the fulfillment of bureaucratic procedures. The financial resources may include funding from venture capital funds or other investors, the investors' own funds, and financing obtained through crowdfunding portals. Certain documents are required for the application: a certificate of minimum income for the previous year (e.g., income tax return), evidence (i.e., income tax return) that in the previous 12 months his or her income has been derived from lawful sources in his or her country of residence.

2. Not have been created from a corporate merger or division or following the divestment

Euro is required. Italy's Start-up Law has set up a vast range of tools to help entrepreneurs

### **NETHERLANDS INNOVATIVE START-UP - TEMPORARY RESIDENCE**

A residence permit as a 'start-up' gives ambitious starters a year to start an innovative company in the Netherlands. One condition in this regard is that they be supervised by a reliable supervisor (facilitator) in the Netherlands. Start-ups receive a great deal of support in the Netherlands to develop into successful enterprises. This is good for the entrepreneur, but also good for employment and the economy. The product or service is innovative if it has at least 1 of the following 3 aspects:

- 1. The product or service is new to the Netherlands; OR
- 2. It involves new technology for production, distribution or marketing; OR
- 3. It involves an innovative organisational procedure and method.

Examples include the following:

- 1. Business activities stimulated within the context of the Top Sector Policy.
- 2. Self-developed new products or services.
- 3. New product/market combinations.
- 4. Socially responsible enterprises.
- 5. An original approach to energy conservation.
- 6. An original approach to environmental/sustainability issues.
- 7. Smart and creative adaptions or combinations for the purpose of cross-sectoral applications.
- 8. A creative or innovative market approach.
- 9. Social innovation.

The start-up entrepreneur must have sufficient financial resources (€ 1,675.73 gross per month before social security, including holiday allowance) to be able to reside, live and set up a business in the Netherlands. The start-up entrepreneur must play an active role in the organisation. This means he is not merely a shareholder or financier. The step-by-step plan must detail the following:

- 1. The structure of the organisation.
- 2. The assigned roles and tasks.
- 3. The legal form of the company.
- 4. The personnel.
- 5. The purpose of the company.
- 6. A description of the proposed innovative product or service (see What makes a product or service innovative?).
- 7. A description of the planning and activities associated with setting up the company.
- 8. The Netherlands Enterprise Agency (RVO) evaluates the start-up and checks compliance with the step-by-step plan.

You must have received a statement from a facilitator in order to apply for Selfemployed.

# ZEALAND

**GLOBAL IMPACT ENTREPRENEUR - TEMPORARY RESIDENCE** The Global Impact Visa (GIVs) provides up to 400 individual pioneering entrepreneurs and investors to create and support innovation-based ventures and start-up teams from New Zealand. By partnering with local and international experts in innovation, and leveraging private-sector strengths, the New Zealand government is better positioned to accelerate innovation and grow New Zealand for all. The GIV is a threeyear open work visa that enables participants in the Edmund Hillary Fellowship to work and live in New Zealand. Participation in the programme provides Fellows with:

- 1. Access to a supportive local and global network of investors, advisors, partners and mentors;
- 2. A community of visionary entrepreneurial leaders and a diverse group of Fellows in each cohort:
- 3. Connection to centres of excellence in different regions of New Zealand;
- 4. Regular events, demo days, retreats learning and sharing opportunities, and a platform to tell your story;
- 5. Help to identify the best integration support for yourself and immediate family;
- 6. Access to investment and scaling opportunities in NZ and overseas; and
- 7. Access to top talent, universities, accelerators and incubators, policy makers, investment and Research & Development grants.

The entrepreneur application is for an individual or a team that is building and scaling global impact ventures in New Zealand, or ventures that can meaningfully engage with the New Zealand business or start-up ecosystem. You will need to show that you have the resources and financial ability to get your venture running during the first part of the programme. You can apply as a team. You can get a discount on the application fee. You must provide evidence of access to maintenance funds of \$36,000 for the first year. You must not apply for or accept welfare assistance while in New Zealand.

### SPAIN **START-UP - TEMPORARY RESIDENCE**

If you are a non-EU national willing to start up an innovative business of particular economic interest in Spain, you can take advantage of the Spanish migration scheme for entrepreneurs. There are neither minimum capital requirements nor a minimum number of jobs to create. The Spanish system is based on a case-by case-analysis. For this reason, business plans are required to understand whether the proposed activity has a special economic interest for Spain or not. Requirements:

- 1. The applicant's professional profile, his/her training and professional experience, as well as his/her involvement in the project.
- 2. Description of the project: the business activity to be performed, start-up date, location, planned legal form of the company, potential economic impact of the investment, description of the estimated number of jobs that may be created and their duties and qualifications, planned promotional activities and sales strategy.
- 3. Description of the product or service: the description shall be detailed and include the innovative aspects.
- 4. Market analysis: an assessment of the market and expected evolution, a description of possible competitors, an assessment of potential consumers and an analysis of supply and demand.
- 5. Financing: investment required, sources of financing and financial plan.
- 6. The added value for the Spanish economy.
- 7. Proof of sufficient resources.

### UK **TIER 1 - ENTREPRENEUR - 50K - TEMPORARY RESIDENCE**

Set up or take over the running of one business or more work for your business, including being self-employed. The Funds need to be held in one or more regulated financial institutions and free to spend ('disposable') on business in the UK. You can apply if you have access to £50,000 in investment funds from one or more of the following:

- 1. A UK entrepreneurial seed funding competition endorsed by the Department for International Trade (DIT); OR
- 2. A UK government department making funds available for the purpose of setting up or expanding a UK business; OR
- 3. A venture capital firm registered with the Financial Conduct Authority (FCA.

You can also apply if you've already invested £50,000 in a UK business. You must have invested the funds less than 12 months before you apply. You can form an 'entrepreneurial team' with one other Tier 1 (Entrepreneur) applicant and share the same investment funds. You will need sufficient funds to support yourself: £3,310 +£1,890 for each dependant. If you are making an initial application, you must provide a business plan that sets out your proposed business activities in the UK and how you expect to make your business succeed. No public funds or outside work allowed.

### Objective

2 full time jobs that have existed for at least 12 months. Registered as a director or as selfemployed no more than 6 months after the date you were given permission, can prove you've been self-employed or working as a director of a business 3 months before you apply. You can qualify for PR after 3 years if you:

- 1. Created 10 new full-time jobs; OR
- 2. Generated £5 million income; OR
- 3. Have had a net income from business activity of at least £5 million in a 3-year period.

The main aspect of Start-up is the focus on a certain type of business project, usually one that is innovative and brings a new idea or process into the market. Another possible aspect of a Start-up program is the vetting of the business idea by third parties that will either invest with you on the project or offer you resources (like incubators) to succeed. In many cases, Start-up programs allow for Venture Capitalist funding and Angel Investors. Canada launched in 2015 a Federal Investor Venture Capital Pilot Program that was taking a \$2m investment from foreign HNWI and placing it in a Venture Capitalist fund for 15 years. This was perhaps designed to complement the 2013 Federal Start-up Visa to fund start-

COUNTRY	PROGRAM	CLEAR THIRD-PARTY FUNDING	CLEAR POST LANDING SUPPORT
Australia	BT-Venture Capitalist Stream	Venture Capitalist	None clear
Canada	Federal Start-up Visa	VCs, Angel investors	Incubators
Denmark	Start up (Self-employed)	None clear	None clear
France	Innovator	A recognized public body	None
Hong Kong	Entrepreneur- Start-up Businesses	None clear	Incubators
Ireland	IEP-Enterprise Investment	VCs, Angel investors, business loan	Incubators
Italy	Self-Employed - Start-up	VCs, Angel investors, crowdfunding	None clear
Netherlands	Innovative start-up	Another (legal) person	Mentors, incubators
NZ	GIV	Investors thru the program	Edmund Hillary Fellowship
Spain	Start-up	None clear	None clear
UK	Tier 1 - Entrepreneur - 50K	Entrepreneur seeding funding, Government or VCs	Incubators

ups with the Immigrant Investor Venture Capitalist Fund. The IIVC fund was managed by the Business Development Bank of Canada, which in turn was one of the designated Venture Capitalist funders available for selection for the Start-up Visa. It's unclear if both programs were created with the idea of one funding the other. Nevertheless, none of the programs had the success they were hoping for, and the Investor Program was suspended after a year or so. But such links are clear in other programs that offer to be the link between investor and entrepreneurs. This is the case with New Zealand's Global Impact Program, which through the Edmund Hillary Fellowship will facilitate both investors and entrepreneurs and enable them to apply for temporary residence in New Zealand. The Global Impact Program is probably the most advanced in its design and can, on paper, provide a higher level of success. The program is new and we are unaware whether the different process runs efficiently or not. It seems to have all the ingredients for success, but it will depend on the integration of support for the entrepreneur (from project evaluation to financing to business mentoring). This is what the GIP claims to provide to participants:

- Access to a supportive local and global network of investors, advisors, partners and mentors;
- A community of visionary entrepreneurial leaders and a diverse group of Fellows in each cohort;
- Connection to centres of excellence in different regions of New Zealand
- Regular events, demo days, retreats learning and sharing opportunities, and a platform to tell your story;
- Help to identify the best integration support for yourself and immediate family;
- Access to investment and scaling opportunities in NZ and overseas;

 Access to top talent, universities, accelerators and incubators, policy makers, investment and Research & Development grants.

The only drawback of government-funded or non-profit organisations working as incubators is their ability and desire to grow. Public versus private makes the difference between dozens of investment projects versus hundreds seeing the light of day in a year. This is in addition to the ceiling on the level of expertise one can find someplace where salaries are capped, or when someone is offering it pro-bono. The non-profit intermediary is one that should be followed if your government is looking for a limited number of startups a year, preferably below 50. If you are looking to go above these numbers, you will most likely need to work with the private sector and make sure they are rewarded for their work. Seemingly, it would be hard to get the private sector on board if you are planning to have less than 50 applicants a year. It's important to understand the notion, because there is a critical mass of clients which is required by the private sector to make the work profitable. There is an entry barrier in the form of hiring and training staff, making marketing materials, keeping the service running and up-to-date, etc....



# Post -Landing settlement programs

What is a post-landing settlement program? It's a settlement program designed to complement an immigration program and focus on the immigrant's immediate life after they land. Its aim is to facilitate settlement, protect the interests of the immigrant and accelerate the newcomer's economic and social integration. It can be initiated prior his arrival and can last few years after landing. Settlement programs are common in Western countries with refugees. An organisation will care for the refugee, provide them with food and housing, help them find work, etc....

Post-landing settlement in business immigration is more focused on the economic integration of the applicant. That means getting them to produce for the economy has soon as possible – to get the applicant from being potential success to someone who actually performs in the economy. Going from potential to fulfillment takes time and resources, so the post-landing settlement program would come in and support the immigrant throughout this process in the hopes of accelerating it. There are significant financial gains in having your entrepreneurs reaching their potential sooner rather than later; it's rational to assume that a foreign entrepreneur needs

support to adapt to his new economic environment. Nevertheless, this didn't seem to make sense to policy-makers until recently.

Only today are we finally seeing programs for businesspeople that encompass the post-landing support for the immigrant. It's still very primitive, but evolution will most likely see the concept improve over the years.

In the last year or so, we have seen Startup programs with more support – in the form of incubators – than was present previously.



### **THE NETHERLANDS**

The start-up program is taking the first steps toward having post-landing support attached to its program as a requirement. Each applicant needs to have an authorized facilitator (business mentor). This facilitator is required to "provide the entrepreneur with a tailor-made package of support dependent on the specific needs of the start-up. The facilitator can, for example, offer help with operational management, marketing, research and investment acquisition for setting up an innovative business.

The supervisory trajectory lasts a



minimum of 3 months, during which the facilitator needs to release a statement to the government in order for the applicant to apply for a Self-Employed permit."

## **NEW ZEALAND**

New Zealand developed a new program called Global Impact. Designed to offer support to high-value innovative projects and potential to team entrepreneur and investors. "As a Fellow, you will receive access to a global network of investors, advisors, partners, mentors and innovation hubs, to help maximise your impact and give you the best chance of success. Through our individualised support, we can connect you with top talent, accelerators, centres of research excellence, and Research and Development grants."

Both the Netherlands Start-up program and the New Zealand Global Impact program are in the forefront in the building of business immigration programs with post-landing support. Many other start-up programs offer a sort of post-landing support by way of incubators or receive support from investors like Venture Capitalist funds or Angel Investors. Nevertheless, when in 2010 we pioneered the concept of post-landing settlement programs, it was not only for Business Immigrants, but also for most of the Residence & Citizenship schemes. When we built our first post-landing settlement program, we did so for the Quebec Immigrant Investor program in order to promote and facilitate active investment after the immigrant's landing. Although it was to be optional for the investor, a post-landing settlement program would be compulsory for the entrepreneur programs.

One interesting feature was built by South Korea: "The Immigrant Investor Support Center established by the Minister of Justice is located at the Inchon International Airport, the biggest gate to Korea. Foreign investors can visit and use the center at their convenience whenever they enter and leave Korea. The center provides One-Stop Service, supporting all necessary investment procedures in English and Chinese such as investment counseling, preliminary review, wiretransfer of investment money, and immigration clearance support."

## **Inner competition**

Many programs fail to take off because of competition posed by foreign programs. You are less likely to realize that your programs also compete with each other, sometime in an unhealthy way. For many years, Australia's Business Owner program was raking in thousands of applicants, whereas its Immigrant Investor was stuck trying to reach a hundred applications. Both were offering the same thing – namely, temporary residence – but one was asking for a few hundred thousand in active investment, and the other required

more than a million Australian dollars in passive investment. It made more sense to squeeze in the requirement set out by the Business Owner program than to apply to the more expensive Immigrant Investor program.

To understand inner competition, we can look at South Korea's range of Active Investment programs. In addition to what is listed below, South Korea also offers passive investment schemes and a Real Estate investment scheme for HNWI in the F-2 category, offering Temporary Residence. From the number of visas issued in 2016 in the active business range of programs, 96% have applied to the D-8-1 Corporate Investment program, while less than 1% applied to each of the other options. Even the Big Investor scheme that offers the Permanent Residence is not deemed attractive enough to deviate business investors away from the Corporate Investment. The reason the Corporate Investment scheme is so popular is its low investment requirement and openness let the investor pursue any type of business

PROGRAM	BIG INVESTOR (F-5-5)	INVESTOR - RISK-BASED INVESTMENT (F-2-5) (F-2-14)	CORPORATE INVESTMENT (D-8-1)	BUSINESS VENTURE INVESTMENT (D-8-2)	UNINCOR
ABOUT	A foreign investor who has invested US\$500,000 or more in accordance with the [Foreign Investment Promotion Act]	Foreigners invest more than the minimum amount of money in a development project in a less developed region notified by the Ministry of Justice in consultation with other relevant bodies. A retiree over 55 years old or older is required. to invest more than 300 million KRW.	The investment must be made to a Korean corporation (including a corporation that is in the midst of establishing process in Korea). No restrictions on type of business.	You are among those who have established a business venture* with excellent technical capabilities, for example, by possessing an industrial property right or intellectual property right.	The invest compan
INVESTMENT REQUIREMENT	500,000 USD	440,000 USD (500 million KRW) or 265,000 USD (300 million KRW) if applicant is above 55.	85,000 USD (100 million KRW)		85,000
RESIDENCE TYPE	Permanent Residence	Temporary Residence : 5 years to qualify for PR	Temporary Residence: 3 years to qualify for PR	Temporary Residence: 3 years to qualify for PR	Tempor
VISA ISSUED IN 2016	50 visas	8 visas and 24 visas (A55)	5912 visas	2 visas	

Business Venture and Startup receive a 2-year visa instead of the 5 years that other D-8 Corporate Investment categories receive.

activity. The investment requirement is so low that anyone looking to do business in Korea will most likely have a least that amount as a minimum investment. Therefore, the question is, why bother with other programs that pretty much give you the same offering (temporary residence) when the requirement to be approved are more difficult to comply with? Under the D-8 programs, the applicant can apply for permanent residence status if his investment has reached 300 million KWR and he employs 2 Koreans. That further

#### DRPORATED PRIVATE ENTERPRISE INVESTMENT (D-8-3)

vestment must be made to a any run by a Korean national (individual).

#### TECHNOLOGY AND BUSINESS START-UP (D-8-4)

You have a bachelor's degree or higher and are a founder of a corporation who has either an intellectual property right or equivalent skills

#### 000 USD (100 million KRW)

oorary Residence: 3 years to qualify for PR Temporary Residence: 3 years to qualify for PR

18 visas

19 visas

makes the D-8 more attractive than the F-2 Risk-based Investment by offering the applicant the possibility to qualify for PR in 3 years instead of 5; thus the extremely low intake of the program.

In conclusion, all other active immigration schemes are unable to compete with the Corporate Investment scheme. Policymakers didn't carefully analyze the inner competition that existing programs can pose and concentrated on creating programs that could fill a purpose.

Other possible inner competition can exist in the investment options within a given program. For example, the new Turkish Citizenship-by-Investment scheme that is yet to be fully completed has published its investment requirement. These are the options:

- \$1 million investment in the real estate market that cannot be sold for three years;
- \$2 million in fixed capital investment;
- \$3 million in a Turkish bank for a threeyear term or longer;
- Employ 100 Turkish citizens.

We will t look at 3 of the 4 Investment options under the forthcoming Turkish CBI to see how each option competes with the others. We have discarded the "100 Turkish employees" option, as no one is likely to attempt it. Instead, it will most likely be to able to facilitate those who are already in that situation. Additional things to consider:

- The Turkish Lira has experienced a drop of 20% in value against the USD over the past year. That drop has been more or less constant in the last few years.
- The Istanbul stock market has experienced stagnation from 2013 to 2016 and surged to record highs this year, with 30% growth in 2017 already. Whether a fixed capital investment will

INVESTMENT OPTION	AMOUNT	
Real Estate (Istanbul)	\$1,000,000 cannot be sold for 3y	Pro 11% averaç
Fixed Capital (Active)	\$2,000,000 (length not determined, but we can speculate 3 years)	20% a
Bank Deposit (Passive)	\$3,000,000 for a mon. 3-year term.	



continue to see sizable growth with further stability around the Erdogan regime is not a sure bet.

- The additional cost is an estimate of the direct costs related to the investment.
- The total cost is an estimate of the round-trip cost of the investment if it was disposed of after 3 years. This estimate is based on loose calculations and speculation.

### ADDITIONAL COSTS

perty tax: 0.6% / Transfer tax: 4% / Gross rental yield 4.66%. ge property price increase in the last few years. 0% capital gain tax on main residence, not including agent and notary fees.

nnual growth (speculative), not counting transaction fees and management fees by broker. 0% capital gains tax

5.50% interest rate (estimated)

We estimate that, for these types of schemes, a Real Estate scheme and a Passive Scheme (no interest earned) are very similar in terms of risk and reward. If living in the country is in high demand (e.g., a nice climate, low tax, good quality of life, etc...) the applicant might also like to spend time there.

In that case, a Real Estate investment could make more sense. If you are unlikely to spend any time in the country, the passive investment would make more sense.

In both cases, in our example we would lose roughly 30% of the original investment at the end of 3 years if the currency experiences the same drop in value. The 30% is not the important thing to remember in that case, as the number is purely speculative, but what we want to remember is that the estimated costs are rather similar in percentages in both investment options.

In this case, we can say that the Real Estate option and the Bank Deposit options are not far apart. Pricing the Bank Deposit option 3X higher than the Real Estate option will drive demand towards the real estate option.

Financially, the Fixed Capital investment could be the most rewarding, but also the riskiest. Maybe the option will permit you to place your money into a fund that will invest the money in the stock market and pay you interest, but this is speculation at this point. If your investment follows the positive flow of the current stock market in the next few years, you will most likely break even when you pull out. The risk you face is great, and this option will most likely be taken by those who have interest in a specific company. The "at risk" nature of the investment is a significant push factor, as it would require the investor to have a certain knowledge of the Turkish economy. Investors who are comfortable with the stock market might be more inclined to take the risk. We usually classify these types of investment as less attractive than a Real Estate one as it requires a certain expertise that is most likely lacking in the applicant. So pricing it twice as high as the Real Estate



investment will again see demand shift towards the Real Estate option.

If the program launches in its present form, we estimate that 90%, if not more, of all applications would be in Real Estate. If the goal was to have all options receive their fair share of the investment pie, then the investment options would not be in fair competition.

## Citizenship by Investment

When Turkey announced its Citizenshipby-Investment schemes, there was disbelief upon hearing that the investment requirements were in the millions of US Dollars. How the Turkish government came to the conclusion that someone needs to create 100 jobs to warrant expedited naturalisation is unknown; yet, as explained in the previous chapter, the Real Estate investment will be the most likely recipient of the entire investment through the program. So is the Turkish Citizenship worth a 1 million USD investment in Real Estate to be held for 3 years?

A few things are up for trade in a CBI scheme:

- 1. The passport and its value as a travel document;
- 2. The social benefits & quality of life;
- 3. The low-tax environment.

In the case of CBIs, schemes are really competing on the quality of the

passport. The Social benefits and the low-tax environment combined with the quality passport are very attractive, but on their own face competition from other residence schemes. Social benefits and a high quality of life can be usually obtained with Permanent Residence Schemes, whereas a low-tax environment can usually be accessed via temporary residence. In conclusion, to offer a competitive Citizenship-by-Investment scheme, you need to have a quality passport as your main offering. The other things are bonuses that can increase the value of your product. If you have none of those to offer, you will fall into the category of 2nd citizenship for the stateless; passports for those who are looking for any second citizenship (e.g., Comoros). These citizenships are lower in value, with Comoros pricing its citizenship at a \$45,000 cash donation for a single applicant. Any CBI scheme without a quality passport is basically competing with Comoros. It's hard for us to find any justification for the Cambodia CBI that requires a \$274,000 cash donation when its passport is basically of similar quality as

the Comoros one. The Cambodian passport "STC star rating" is zero, but they still decided to price their program similar to that of Caribbean CBIs that generally have a 4- to 5-star rated passport. Any rational consumer will not go for the Cambodia CBI – but that said, not all consumers are rational, and a strong sales team can sell silver for the price of gold. Which leads us to Turkey: is \$1,000,000 in property worth Turkish citizenship? It doesn't have such a market value in the current competitive environment. But it's worth pointing out that maybe this should be viewed as a facilitating scheme, and not an attractive scheme. Maybe it's to help those who have made those current investments to qualify for citizenship and not to attract further investors. Who exactly would be attracted by the Turkish CBI? Regional HNWI looking to flee conflict? It's quite easy to receive temporary residence in Turkey by simply purchasing a property. You probably won't need to pay higher than \$45,000. The only people who come to mind are regional HNWI who genuinely love spending time in Turkey and wouldn't mind buying a \$1,000,000 property. These

people might see it as an interesting proposition, but the demand is both niche and likely small. Turkey's travel document is star rated at 0.5, with only visa-free to Brazil is offering the fraction of the point.

Turkey is a beautiful country experiencing turbulent times, but its passport is not worth those of the other passport schemes it might be trying to compete with. Its pricing is that of a program that is not looking to be competitive on the international stage and is satisfied with applicants numbering in the dozens. To be competitive, the scheme would need to be in the range of \$150,000 outside of Istanbul and \$250,000 in the capital. The \$1,000,000 price tag could make sense if it allows for financing with only 15-25% cash down.

## **CARIBBEAN'S CBI REVIEW**

In this year's edition, we have decided to take a closer look at the few Caribbean CBI schemes. There is a consensus that with such a strong market share, the Caribbean should strengthen its position and reduce unhealthy competition. If another island decides to join the CBI club, they should



ease them in instead of running the risk of aggressive competition from within. Today the Caribbean islands provide nearly half of the CBI schemes on offer. They will face increased competition in the next few years with the arrival of Moldova; Turkey poses less of a challenge. The spectre of a race to the bottom – or, more credibly, a stagnation of the admission price – is worrisome for each of these economies that depend on those revenues. So how can they strengthen their position and reduce "race to the bottom" competition? The first thing is to truly understand what each is offering.

As we've stated before, the main offering is the quality of the passport as a travel document.

COUNTRY	STAR RATING	US	EUROPE	UNITED KINGDOM
Grenada	5.5		6 months	6 months
Antigua and Barbuda	4.5		6 months	6 months
Dominica	4.5		6 months	6 months
Saint Kitts and Nevis	4.5		6 months	6 months
St Lucia	4		6 months	6 months
Vanuatu	4.5		6 months	6 months
Cyprus	7		Unlimited	Unlimited
Malta	7.5	3 months	Unlimited	Unlimited
Cambodia	0			
Comoros				
Cape Verde	0			
Turkey	0.5			
Moldova	3.5		6 months	

Stars were attributed in relation to same-day travel to First World and BRIC countries.

Europe: 3 stars, United States: 2 stars, United Kingdom: 1 star, Canada: 0.5 star, Australia: 0.5 star

Brazil: 0.5 star, Russia: 0.5 star, India: 0.5 star, China: 1 star

Each of the First World and BRIC destinations will show the duration of the allowed stay under the same-day travel policy. In some cases, 90 days has been changed to 3 months and 180 days to 6 months to make it easier for the eye to compare.

AUSTRALIA	CANADA	BRAZIL	RUSSIA	INDIA	CHINA
		3 months			3 months
		3 months			
		6 months			
		3 months			
			6 months		
3 months	6 months	6 months			
3 months	6 months	6 months			
		3 months			
			6 months		

All primarily offer visa-free travel to Europe and the UK of 6 months' duration per year. To be more precise, Europe grants 3 months stay in slices of 6 months' duration. But when one has to make the decision, a Chinese applicant (whose country de jure doesn't allow for dual citizenship) might not think it important to have visa-free travel to China unless there is a risk that he will have to forfeit his Chinese citizenship. Depending on the level of economic hardship he will suffer, it's unlikely that a Chinese investor would forfeit his Chinese nationality. Chinese applicants use to find the Antigua & Barbuda passport more attractive, as it was the only one out of bunch that allowed visa-free travel to Canada. This is no longer the case - just like St Kitts & Nevis in 2015, Canada recently decided to revoked the visa-free privilege.

As mentioned before in this report, other things can weigh-in on the value of the citizenship if one is interested in spending some time in the country in which he is obtaining nationality. Given that all offer a relatively similar climate and beautiful beaches, what's is going to factor in the most for HNWI is the tax rates on offer. This will most likely make the difference if one chooses the donation, the Real Estate or the Business Investment option. A taxfriendly jurisdiction will receive a greater share of Business Investment and Real Estate Investment applications if pricing is fair for each of them.

Furthermore, wealthy Chinese nationals are not known to be heat lovers, unlike westerners. You are less likely to have a large proportion of Chinese investors showing interest in residing in the country compared to those coming from cold countries. Another important facet of the CBIs is that they allow applicants to apply to residence programs throughout the world. For example, because of the

COUNTRY	UNIVERSAL HEALTH CARE	INCOME TAX RATE	PROPERTY TAX	PROPERTY TRANSFER TAX	HNWI RESIDENCE RANKING
St Lucia	Yes	30% on local income and 0.75% foreign income	5% of rental value	10,00%	85th
Antigua and Barbuda	Yes		0.3%	10,00%	88th
Dominica	Yes	35,00%	1.25%	7.5%	94th
Grenada	No	30% on local income or remitted foreign income	0.75%	5,00%	84th
Saint Kitts and Nevis	No	0,00%	0.2%	10,00%	95th

US EB-5 backlog for Chinese applicants, the processing time has been stretched to 10 years, if not longer. Applying to the program from another citizenship can reduce the application processing time by a few years. Although there are cheaper alternatives – like the Comoros citizenship – Grenada is the only citizenship out of the 5 that allows applicants to qualify to apply for the US E-2 investor visa. The E-2 visa can be processed in 15 calendar days via the premium service.

By going through most factors, certain programs offer unique offerings that differentiate them from the others:

- Grenada: visa-free travel to China, access to the US E-1 & E-2 Visa.
- Antigua & Barbuda: visa-free travel to Canada (revoked), no tax on income, Universal Health Care
- St Kitts & Nevis: no tax on income
- St Lucia: low tax on foreign income, Universal Health Care
- Dominica: Universal Health Care

We have established that their product, although very similar, have some differences. But what about their pricing?



### **GLOBAL RESIDENCE**

**Government Report 2017** 

COUNTRY	PROGRAM	INVESTMENT TYPE DETAIL	INVEST. LENGTH	INVESTMENT AMOUNT		APPLICATION COST		TOTAL CAS	H AMOUNT	TOTAL INVES	STMENT AMOUNT	MAX AGE OF CHILD	PARENT	PROG. TOT. APPLICATION PROCESSING TIME	INTERVIEW	INELIGIBLE COUNTRIES
St Lucia	Business	Where a person proposes to make an investment in an ap-	5 years	INVESTMENT Amount (single)	\$3.500.000	Application Cost (single)	\$59.500	Total Cash (single)	See application cost	Total Invest (single)	See investment amount	U26	A65	3 months	Maybe, can	
	Investment	proved business of at least 3,500,000USD or 6M\$ if joint in- vestment (1\$M min per applicant). Approved enterprise proj-		INVESTMENT Amount (couple)	\$3.500.000	Application Cost (couple)	\$100.500	Total Cash (couple)	See application cost	Total Invest (couple)	See investment amount				be done at embassy	
		ects fall into seven (7) broad categories:Specialty Restaurants, Cruise ports and marinas, Agro-processing plants, Pharma- ceutical products, Ports, bridges, roads and highways, Re-		INVESTMENT Amount (family of 3)	\$3.500.000	Application Cost (family of 3)	\$141.500	Total Cash (family of 3)	See application cost	Total Invest (family 3)	See investment amount					
		search institutions and facilities, Offshore universities		INVESTMENT Amount (family of 4)	\$3.500.000	Application Cost (Familiy of 4)	\$167.500	Total Cash (family of 4)	See application cost	Total Invest (family 4)	See investment amount					
Antigua		Where a person proposes to make an investment in an ap-	5 years	INVESTMENT Amount (single)	\$1.500.000	Application Cost (single)	\$57.500	Total Cash (single)	See application cost	Total Invest (single)	See investment amount		Allowed	4 months	Maybe, can	Afghanistan,
and Barbuda	Investment	proved business of at least US\$ 1,500,000 on their own be- half. OR At least two persons propose to make a joint invest-		INVESTMENT Amount (couple)	\$1.500.000	Application Cost (couple)	\$115.000	Total Cash (couple)	See application cost	Total Invest (couple)	See investment amount				be done at embassy	Iran, Iraq, North Korea, Somalia,
		ment in such an approved business totalling at least US\$ 5,000,000, and each of those persons individually propose to		INVESTMENT Amount (family of 3)	\$1.500.000	Application Cost (family of 3)	\$115.000	Total Cash (family of 3)	See application cost	Total Invest (family 3)	See investment amount					Yemen, Sudan. Unless also PR
		contribute at least US\$400,000 to the joint investment an ap- plication or application for Citizenship by Investment may be submitted on his, her or their behalf through an agent.		INVESTMENT Amount (family of 4)	\$1.500.000	Application Cost (Familiy of 4)	\$115.000	Total Cash (family of 4)	See application cost	Total Invest (family 4)	See investment amount					of Canada, USA and UK.
Antigua	Donation	National Development Fund		INVESTMENT Amount (single)	\$200.000	Application Cost (single)	\$57.500	Total Cash (single)	\$257.500	Total Invest (single)	None	U26	Allowed	4 months	Maybe, can	Afghanistan,
and Barbuda				INVESTMENT Amount (couple)	\$200.000	Application Cost (couple)	\$115.000	Total Cash (couple)	\$315.000	Total Invest (couple)	None				be done at embassy	Iran, Iraq, North Korea, Somalia,
				INVESTMENT Amount (family of 3)	\$200.000	Application Cost (family of 3)	\$115.000	Total Cash (family of 3)	\$315.000	Total Invest (family 3)	None					Yemen, Sudan. Unless also PR
				INVESTMENT Amount (family of 4)	\$200.000	Application Cost (Familiy of 4)	\$115.000	Total Cash (family of 4)	\$315.000	Total Invest (family 4)	None					of Canada, USA and UK.
Dominica	Donation	Government fund		INVESTMENT Amount (single)	\$100.000	Application Cost (single)	\$60.500	Total Cash (single)	\$160.500	Total Invest (single)	None		Allowed	2-3 months	Maybe	
				INVESTMENT Amount (couple)	\$175.000	Application Cost (couple)	\$96.000	Total Cash (couple)	\$271.000	Total Invest (couple)	None					
				INVESTMENT Amount (family of 3)	\$250.000	Application Cost (family of 3)	\$103.000	Total Cash (family of 3)	\$353.000	Total Invest (family 3)	None					
				INVESTMENT Amount (family of 4)	\$250.000	Application Cost (Familiy of 4)	\$106.000	Total Cash (family of 4)	\$356.000	Total Invest (family 4)	None					
Grenada	Donation	National Transformation Fund (NTF)		INVESTMENT Amount (single)	\$200.000	Application Cost (single)	\$8.000	Total Cash (single)	\$208.000	Total Invest (single)	None	U26	Allowed	3 months	No	
				INVESTMENT Amount (couple)	\$200.000	Application Cost (couple)	\$16.000	Total Cash (couple)	\$216.000	Total Invest (couple)	None					
				INVESTMENT Amount (family of 3)	\$200.000	Application Cost (family of 3)	\$24.000	Total Cash (family of 3)	\$224.000	Total Invest (family 3)	None					
				INVESTMENT Amount (family of 4)	\$200.000	Application Cost (Familiy of 4)	\$28.000	Total Cash (family of 4)	\$228.000	Total Invest (family 4)	None					
	Donation	Contribution to the Sugar Industry Diversification Foundation		INVESTMENT Amount (single)	\$250.000	Application Cost (single)	\$75.000	Total Cash (single)		Total Invest (single)	None		A55	2 months	Maybe	Iraq, Yemen
and Nevis		(SIDF). The SIDF is a public charity tasked with diversifying St. Kitts and Nevis' economy. Single applicant: a non-refundable contribution of USSara non-is manufact. Main applicant with		INVESTMENT Amount (couple)	\$300.000	Application Cost (couple)	\$79.000	Total Cash (couple)		Total Invest (couple)	None					and Nigeria are not eligible for the accelerated
		contribution of US\$250,000 is required. Main applicant with up to three dependents (for example, a spouse and two chil- dren); a non-refundable contribution of US\$300,000 is re-		INVESTMENT Amount (family of 3)	\$300.000	Application Cost (family of 3)	\$83.000	Total Cash (family of 3)		Total Invest (family 3)	None					the accelerated process (60 days).
		quired. Additional dependents, regardless of Age: US\$25,000		INVESTMENT Amount (family of 4)	\$300.000	Application Cost (Familiy of 4)	\$83.000	Total Cash (family of 4)		Total Invest (family 4)	None					
St Lucia	Donation	Saint Lucia National Economic Fund:qualifying investments of cash for funding government sponsored projects.		INVESTMENT Amount (single)	\$100.000	Application Cost (single)	\$9.500	Total Cash (single)	\$109.500	Total Invest (single)	None	U26	A65	3 months	Maybe, can be done at	
		or cash for funding government sponsored projects.		INVESTMENT Amount (couple)	\$165.000	Application Cost (couple)	\$15.500	Total Cash (couple)	\$180.500	Total Invest (couple)	None				embassy	
				INVESTMENT Amount (family of 3)	\$180.000	Application Cost (family of 3)	\$21.500	Total Cash (family of 3)	\$201.500	Total Invest (family 3)	None					
				INVESTMENT Amount (family of 4)	\$180.000	Application Cost (Familiy of 4)	\$22.500	Total Cash (family of 4)	\$202.500	Total Invest (family 4)	None					
St Lucia	Government Bonds	The purchase of non-interest-bearing Government bonds. These bonds must be registered and remain in the name of	5 years	INVESTMENT Amount (single)	\$500.000	Application Cost (single)	\$59.500	Total Cash (single)	See application cost	Total Invest (single)	See investment amount		A65	3 months	Maybe, can be done at	
		the applicant for a five (5) year holding period from the date of first issue and not attract a rate of interest.		INVESTMENT Amount (couple)	\$535.000	Application Cost (couple)	\$65.500	Total Cash (couple)	See application cost	Total Invest (couple)	See investment amount				embassy	
				INVESTMENT Amount (family of 3)	\$550.000	Application Cost (family of 3)	\$71.500	Total Cash (family of 3)	See application cost	Total Invest (family 3)	See investment amount					
				INVESTMENT Amount (family of 4)	\$550.000	Application Cost (Familiy of 4)	\$72.500	Total Cash (family of 4)	See application cost	Total Invest (family 4)	See investment amount					
Antigua and	Real Estate	Designated area and project (can be more than minimum amount)	5 years	INVESTMENT Amount (single)	\$400.000	Application Cost (single)	\$57.500	Total Cash (single)	See application cost	Total Invest (single)	See investment amount	U26	Allowed	4 months	Maybe, can be done at	Afghanistan, Iran, Iraq, North
Barbuda		amount		INVESTMENT Amount (couple)	\$400.000	Application Cost (couple)	\$115.000	Total Cash (couple)	See application cost	Total Invest (couple)	See investment amount				embassy	Korea, Somalia, Yemen, Sudan.
				INVESTMENT Amount (family of 3)	\$400.000	Application Cost (family of 3)	\$115.000	, -		, -	See investment amount					Unless also PR of Canada, USA
				INVESTMENT Amount (family of 4)	\$400.000	Application Cost (Familiy of 4)	\$115.000	Total Cash (family of 4)	See application cost	Total Invest (family 4)	See investment amount					and UK.
Dominica	Real Estate	Authorized Real Estate project		INVESTMENT Amount (single)	\$200.000	Application Cost (single)	\$60.500	Total Cash (single)	See application cost	Total Invest (single)	See investment amount		Allowed	2-3 months	Maybe	
				INVESTMENT Amount (couple)	\$200.000	Application Cost (couple)	\$96.000	Total Cash (couple)	See application cost	Total Invest (couple)	See investment amount					
				INVESTMENT Amount (family of 3)	\$200.000	Application Cost (family of 3)	\$103.000				See investment amount					
				INVESTMENT Amount (family of 4)	\$200.000	Application Cost (Familiy of 4)	\$106.000	Total Cash (family of 4)	See application cost	Total Invest (family 4)	See investment amount					

**GLOBAL RESIDENCE** 

**Government Report 2017** 

#### **GLOBAL RESIDENCE**

**Government Report 2017** 

COUNTRY	PROGRAM	INVESTMENT TYPE DETAIL	INVEST. LENGTH	INVESTMENT AMOUNT		APPLICATION COST		TOTAL CAS	HAMOUNT	TOTAL INVES	STMENT AMOUNT	MAX AGE OF CHILD	PARENT	PROG. TOT. APPLICATION PROCESSING TIME	INTERVIEW	INELIGIBLE COUNTRIES				
Grenada	Real Estate	Approved project consists of real estate developments on	3 years	INVESTMENT Amount (single)	\$350.000	Application Cost (single)	\$58.000	Total Cash (single)	See application cost	Total Invest (single)	See investment amount	U26	Allowed	3 months	No					
		the island of Grenada. These include luxury hotels, resorts, and villas.		INVESTMENT Amount (couple)	\$350.000	Application Cost (couple)	\$66.000	Total Cash (couple)	See application cost	Total Invest (couple)	See investment amount									
				INVESTMENT Amount (family of 3)	\$350.000	Application Cost (family of 3)	\$74.000	Total Cash (family of 3)	See application cost	Total Invest (family 3)	See investment amount									
				INVESTMENT Amount (family of 4)	\$350.000	Application Cost (Familiy of 4)	\$78.000	Total Cash (family of 4)	See application cost	Total Invest (family 4)	See investment amount									
	Real Estate	Applicants may qualify for citizenship through an investment	5 years	INVESTMENT Amount (single)	\$400.000	Application Cost (single)	\$57.500	Total Cash (single)	See application cost	Total Invest (single)	See investment amount	U30	A55	3 months	Maybe	Iraq, Yemer				
nd Nevis		in a pre-approved real estate project, which may include ho- tel shares, villas, and condominium units.		INVESTMENT Amount (couple)	\$400.000	Application Cost (couple)	\$86.500	Total Cash (couple)	See application cost	Total Invest (couple)	See investment amount					and Nigeria a not eligible f				
				INVESTMENT Amount (family of 3)	\$400.000	Application Cost (family of 3)	\$140.500	Total Cash (family of 3)	See application cost	Total Invest (family 3)	See investment amount					the accelerate process (60				
				INVESTMENT Amount (family of 4)	\$400.000	Application Cost (Familiy of 4)	\$169.500	Total Cash (family of 4)	See application cost	Total Invest (family 4)	See investment amount					days).				
t Lucia	Real Estate	Approved real estate projects fall into two broad categories:	5 years	INVESTMENT Amount (single)	\$300.000	Application Cost (single)	\$59.500	Total Cash (single)	See application cost	Total Invest (single)	See investment amount		A65	3 months	Maybe, can					
		High-end branded hotels and resorts AND High-end bou- tique properties		INVESTMENT Amount (couple)	\$300.000	Application Cost (couple)	\$100.500	Total Cash (couple)	See application cost	Total Invest (couple)	See investment amount				be done at embassy					
				INVESTMENT Amount (family of 3)	\$300.000	Application Cost (family of 3)	\$141.500	Total Cash (family of 3)	See application cost	Total Invest (family 3)	See investment amount									
				INVESTMENT Amount (family of 4)	\$300.000	Application Cost (Familiy of 4)	\$167.500	Total Cash (family of 4)	See application cost	Total Invest (family 4)	See investment amount									
'anuatu	Capital	Donation to specific government fund		INVESTMENT Amount (single)	\$260.000	Application Cost (single)	\$250	Total Cash (single)	\$260.250	Total Invest (single)	None	U22	None	3 months	Oath in country					
	Investment Immigration			INVESTMENT Amount (couple)	\$260.000	Application Cost (couple)	\$250	Total Cash (couple)	\$260.250	Total Invest (couple)	None									
	Plan			INVESTMENT Amount (family of 3)	\$304.250	Application Cost (family of 3)	\$250	Total Cash (family of 3)	\$304.500	Total Invest (family 3)	None									
				INVESTMENT Amount (family of 4)	\$304.250	Application Cost (Familiy of 4)	\$250	Total Cash (family of 4)	\$304.500	Total Invest (family 4)	None									
	Real Estate	Investment in real estate, land development and infrastruc-		INVESTMENT Amount (single)	€ 2.500.000,00	Application Cost (single)	€ 7.000,00	Total Cash (single)	See application cost	Total Invest (single)	See investment amount		Allowed (2X		Oath in country					
		ture projects. Investment in land under development is in- cluded in this criterion, provided that an investment plan for the development of the purchased land will be included in the application.		ture projects. Investment in land under development is in-	ture projects. Investment in land under development is in- cluded in this criterion, provided that an investment plan for	cluded in this criterion, provided that an investment plan for		INVESTMENT Amount (couple)	€ 2.500.000,00	Application Cost (couple)	€ 14.000,00	Total Cash (couple)	See application cost	Total Invest (couple)	See investment amount		investment required)			
				INVESTMENT Amount (family of 3)	€ 2.500.000,00	Application Cost (family of 3)	€ 21.000,00	Total Cash (family of 3)	See application cost	Total Invest (family 3)	See investment amount									
			for life	INVESTMENT Amount (family of 4)	€ 2.500.000,00	Application Cost (Familiy of 4)					See investment amount									
yprus	Financial	2.000.000EURO Investment + 500.000EURO (property). Al		2,000,000EURO Investment + 500,000EURO (property). Al-	3 years,	INVESTMENT Amount (single)	€ 2.500.000,00	Application Cost (single)	€ 7.000,00	Total Cash (single)	See application cost	Total Invest (single)	See investment amount	U28	Allowed (2X	9 months	Oath in country			
71	assets	ternative Investment Funds (AIFs), whose investments should be made exclusively in the Republic of Cyprus, should be established in the Republic of Cyprus and licensed and su-	ternative Investment Funds (AIFs), whose investments should be made exclusively in the Republic of Cyprus, should be established in the Republic of Cyprus and licensed and su- pervised by the Cyprus Securities and Exchange Commission	ternative Investment Funds (AIFs), whose investments should be made exclusively in the Republic of Cyprus, should be	mative Investment Funds (AIFs), whose investments should made exclusively in the Republic of Cyprus, should be	property is	INVESTMENT Amount (couple)		Application Cost (couple)	€ 14.000,00	Total Cash (couple)	See application cost	Total Invest (couple)	See investment amount		investment required)	Ŭ	,		
					INVESTMENT Amount (family of 3)	€ 2.500.000,00	Application Cost (family of 3)	€ 21.000,00	Total Cash (family of 3)	See application cost	Total Invest (family 3)	See investment amount								
		(CySec). Investments should be kept for at least 3 years. It is noted that the purchase by an AIF of units of other AIFs is not		INVESTMENT Amount (family of 4)	€ 2.500.000,00	Application Cost (Familiy of 4)	€ 21.080,00	Total Cash (family of 4)	See application cost	Total Invest (family 4)	See investment amount									
		considered eligible. The purchase of financial assets of Cy- priot companies or organizations (bonds, bills and securities) should be issued with the approval of the CySec, by com- panies that have proven physical presence and substantial economic activity in the Republic of Cyprus.																		
	Business Investment	2,000,000EURO Investment + 500,000EURO (property). These companies or organizations should have proven physi-	3 years, property is	INVESTMENT Amount (single)	€ 2.500.000,00	Application Cost (single)	€ 7.000,00	Total Cash (single)	See application cost	Total Invest (single)	See investment amount		Allowed (2X investment	9 months						
		cal presence in Cyprus, with significant activity and turnover and employ at least 5 Cypriot or citizens of European Union	for life	INVESTMENT Amount (couple)	€ 2.500.000,00	Application Cost (couple)	€ 14.000,00	Total Cash (couple)	See application cost	Total Invest (couple)	See investment amount		required)							
		member-states. The invested funds shall be channelled to- wards the financing of the investment objectives of these		INVESTMENT Amount (family of 3)	€ 2.500.000,00	Application Cost (family of 3)	€ 21.000,00	Total Cash (family of 3)	See application cost	Total Invest (family 3)	See investment amount									
		companies exclusively in Cyprus, based on a specific invest- ment plan. The employees of the companies need to have legally and continuously resided in Cyprus during the 5 years preceding the application submission date		INVESTMENT Amount (family of 4)	€ 2.500.000,00	Application Cost (Familiy of 4)	€ 21.080,00	Total Cash (family of 4)	See application cost	Total Invest (family 4)	See investment amount									
yprus	Combination	2,000,000EURO Investment + 500,000EURO (property). This		INVESTMENT Amount (single)	€ 2.500.000,00	Application Cost (single)	€ 7.000,00	Total Cash (single)	See application cost	Total Invest (single)	See investment amount	U28		9 months	Oath in country					
		combination may also include investment in government bonds of up to $\in$ 500,000, issued by the Public Debt Man-		INVESTMENT Amount (couple)	€ 2.500.000,00	Application Cost (couple)	€ 14.000,00	Total Cash (couple)	See application cost	Total Invest (couple)	See investment amount		investment required)							
		agement Office of the Ministry of Finance. These bonds must be retained for a 3-year period. Investments in government		INVESTMENT Amount (family of 3)	€ 2.500.000,00	Application Cost (family of 3)	€ 21.000,00	Total Cash (family of 3)	See application cost	Total Invest (family 3)	See investment amount									
		bonds through the secondary market are not considered eli- gible.		INVESTMENT Amount (family of 4)	€ 2.500.000,00	Application Cost (Familiy of 4)	€ 21.080,00	Total Cash (family of 4)	See application cost	Total Invest (family 4)	See investment amount									
lalta		Buy of lease property + Donation to the National Devel-	5 years for	INVESTMENT Amount (single)	€ 1.175.000,00	Application Cost (single)	€ 7.700,00	Total Cash (single)	€ 657.700,00	Total Invest (single)	€ 500.000		A55	13 months	Oath in country	Afghanistar				
	(Combination)	opment and Social Fund + Investment in stocks, bonds or special purpose vehicles to be identified by Identity Malta.	property &			Application Cost (couple)	€ 13.900,00	Total Cash (couple)	€ 688.900,00	Total Invest (couple)	€ 500.000					Iran and Nor Korea, or oth				
		Property: 350,000eur or 16,000 in rent a year(property), Do- nation: 650,000euro + 25,000euro for spouse and minor child		INVESTMENT Amount (family of 3)				Total Cash (family of 3)		Total Invest (family 3)	€ 500.000					nationals tha reside, do				
		and 50,000euro for other dependents, Passive Investment :150,000euro		INVESTMENT Amount (family of 4)						Total Invest (family 4)	€ 500.000					business, hav significant ties				
		accelerated process and charges an additional 2														or connection to these countries				

St Kitts developed the accelerated process and charges an additional 25000USD to save you 1 month in the process. We have not listed the accelerated process in our table, as it's an outlier compared to other programs. St Lucia offers the possibility of investing 6M\$ in a business if it is a joint investment (instead of 3.5m per applicant) with a minimum of 1\$M min per applicant for groups above 6. Cyprus allows parents but requires an additional property to be purchased or property investment of at least 1M\$.

**GLOBAL RESIDENCE** 

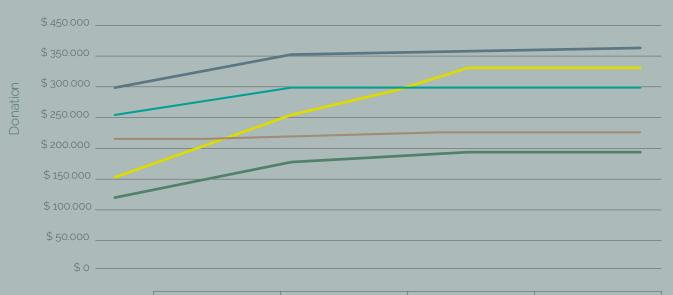
**Government Report 2017** 

## **ON DONATION**

Every Caribbean country has a donation option, with a significant price difference if the applicant is alone or with family members. St Lucia reduced its donation amount last year by half, to start the application cost at a total of \$109,500. This number is 50% less than its closest competitor (Dominica, at \$160,500). Although St Lucia's passport has slightly less value than the rest, it doesn't warrant pricing so low in comparison to its competitors, and we can say with confidence that St Lucia is undercutting the competition. Since the closest competitor to the Caribbean is currently Vanuatu, which has a new and untested scheme starting at \$260,000, we fail to see why any of these schemes should start under \$200,000.

In every price category, St Lucia is the cheapest option, and St Kitts & Nevis is the most expensive. The other 3 schemes interchange positions depending on the number of dependants, with Dominica becoming less attractive as more applicants are included and Grenada more attractive with more dependants.

## **Donation option**



	Single	Couple	Family of 3	Family of 4
Antigua & Barduda	\$ 275.500	\$ 315.00	\$ 315.000	\$ 315.000
Dominica	\$ 160.500	\$ 271.000	\$ 353.000	\$ 356.000
Grenada	\$ 208.000	\$ 216.000	\$ 224.000	\$ 228.000
St Kitts & Nevis	\$ 325.000	\$ 379.000	\$ 383.000	\$ 383.000
St Lucia	\$ 109.500	\$ 108.500	\$ 201.500	\$ 202.500

## **ON BUSINESS INVESTMENT**

Only 2 countries offers it in the Caribbean: St Lucia and Antigua & Barbuda. St Lucia prices it roughly twice as expensively as Antigua & Barbuda. We don't see the argument to justify this, since taxation in St Lucia is less attractive in comparison to Antigua & Barbuda's. Therefore, we can conclude that St Lucia's Business Investor option is not competitive. We can extend that and say that none are very attractive when compared to the donation schemes, since the application cost is already a sizeable amount.

	INCOME TAX	CORPORATE TAX	SOCIAL SECURITY TOTAL
St Lucia	30%	33%	10%
Antigua & Barbuda		25%	22%

## **GOVERNMENT BOND**

St Lucia is the only Caribbean nation to offer this option. We roughly estimate the cash value of passive non-interest bearing and very low risk bonds to be 5% a year, meaning that a \$500,000 investment for 5 years would have a cash equivalent of \$125,000. The option starts to become more interesting as more dependents are included, but because the application cost is so high it never becomes cost-efficient to choose the Government bond option. However, the positive part of this scheme is that the during that 5-year period, the USD could gain value in comparison to the home currency of the investor. That can itself bear profit.

## **REAL ESTATE**

All Real Estate schemes work with authorized development projects. The minimum holding period for a property is 5 years for most, and 3 years for Grenada and Dominica. A shorter minimum holding period reduces the risk and operating costs of the investor. Therefore, they can be priced higher. It should be known that the minimum investment required doesn't necessarily match the lowest property for sale, meaning that the investment requirement can start at \$200,000, but an investor wouldn't be able to find any properties under \$300,000, for example. This can be also true when a family of 4 is looking for a 3 or 4-bedroom apartment, but only a studio apartment can be found at the minimum investment requirement. Therefore, it is hard to truly compare the schemes. On paper, it makes sense that Dominica is the cheapest option, as the tax on personal income is higher than it is in the other jurisdictions. Grenada taxes foreign income based on remittances to the island. Therefore, a 3-year hold can reflect the tax liability in comparison to the others. St Lucia's Real Estate option can be viewed as fairly priced, as foreign income is taxed at an extremely low rate.

Of all the investment options, the Real Estate one seems to have the most balanced competition across countries. The St Kitts & Nevis Real Estate investment is more attractive than its Donation option.

The rest of the program variables are not very far apart. All programs allow parents to apply as dependants, and the maximum admissible age of a student child is 25 years old (except for St Kitts & Nevis, which goes as far as 29 years old). Processing times can vary from 2 to 4 months, but this is unlikely to have a significant effect on demand since they are reasonably low. The last thing that can have a tremendous impact on performance is the partnership with the Residence & Citizenship firms in charge of selling the programs. We are not in possession of the information to make comparisons, so we cannot speculate on how much they affect the competitiveness of each program.

## **PROGRAM PERFORMANCE**

Only Grenada and Antigua & Barbuda publish the results for their program, while the rest keep them secret. Nevertheless, annual Budget Report can permit us to estimate with a tolerable margin of error the number of annual applications approved. We have compiled the estimated number of approved applications for the last 3 years. Its allows us to see great performance in the Antigua & Barbuda program in the last few years.

COUNTRY	PROGRAM	2014 APPROVED	2015 APPROVED	2016 APPROVED	NOTE
Antigua Barbuda	CBI	252	655	1016	Number of passport issued under the program. 77% of investment (in 2016) were in donation, 13.6% in Real Estate and 8.8% in Business Investment.
Dominica	CBI	306	400	516	Estimated number of main applicants from gov budget, fiscal year
Grenada	CBI- NTF	6	14	27	
Grenada	CBI- Real Estate	7	73	37	
St Kitts & Nevis	CBI - Real Estate	400	430	400	Estimates from gov budget.
St Kitts & Nevis	CBI - SFI	250	185		Estimates from gov budget.
St Lucia	CBI			419	Taken from budget, the budget reported conflicting numbers. 2016 is the fiscal year 2015/2016. Includes all Citizenship application.

匮

Now that Canada has revoked the Antigua & Barbuda visa-free travel privilege, we can see it affecting the demand for the program in the next few years. What it did is more or less level the playing field for countries with a similar passport to offer.

In conclusion, the Caribbean CBIs would gain tremendously if they collaborated together in price-fixing. Since they are such a sizeable part of the supply, they can fix prices to have healthier competition between and among each other, increase gains, better negotiate commissions and fight off competition from abroad. Such associations might be detrimental at first to countries that have a well-performing program (Antigua and Barbuda) and beneficial to lower-performing programs (Grenada). Compromises can be made, but overall the region has much to gain from it.

# Website

Navigating official government websites and digging for information about their immigration programs allowed us to evaluate each of them according to numerous criteria. We have experienced official websites that are constantly down, a few whose news feed hadn't been updated for more than 7 years, and far too many that were extremely painful to navigate. France's immigration website was particularly painful to navigate, not because it was outdated, but because the country is so heavy on procedure that the organization is bordering on chaotic. We have found 5 different official websites that offer information, each with different levels of authority, but none of them give complete and coherent information or are so buried under a pile of laws that it takes a painful amount of effort to go through it.

Switzerland is surprisingly painful to obtain information from. The federal website is lacking clear information about the different procedures. You will need to refer to the canton or communal website. None have abundant information, and in most cases it's incomplete and not up to standard. Many countries get low grades, but they can be excused to a certain extent as they don't possess the resources of richer countries and are not necessarily an "immigration" destination.

This year's highest grade goes to St Lucia's brand-new CBI website. It's the only website to receive full marks in all 3 categories. Following this, you will see the official immigration website of the

COUNTRY	PROGRAM	WEBSITE	VISUAL	FACILITY TO NAVIGATE	INFORMATION AVAILABLE	PROCESSING TIME	STATISTICS	EMAIL CON- TACTS	ENGLISH WEBSITE	NOTE
Andorra	Residence without Work	http://www.immigracio.ad/	4	5	3	n	yes, but not precise	У	n	
Anguilla	PPR	http://www.gov.ai/immigration.php	3	3	2	yes, but incomplete	n	У	У	
Antigua and Barbuda	CBI	http://cip.gov.ag/	5	5	4	n	yes, but incomplete	У	У	
Argentina	Investor	www.migraciones.gov.ar	3	2	2	n	У	У	n	
Australia	Business Innovation	http://www.border.gov.au/	4	4	5	У	У	У	У	
Austria	Gainful employment Excepted	http://www.migration.gv.at/	3	3	2	n	У	n	У	
Bahamas	PR	http://www.bahamas.gov.bs/	3	3	2	У	n	У	У	
Barbados	Special Entry and Reside Permit	http://www.immigration.gov.bb/	2	3	1	n	n	У	У	
Belgium	Self Employed	http://www.werk-economie-emploi.irisnet.be	3	2	1	n	n	У	У	
Bermuda	Residential Certificates	http://www.gov.bm/portal/server.pt	4	3	2	n	n	У	У	
British Virgin Islands	Self-Employed	http://www.bvi.gov.vg	4	2	2	У	n	У	У	
Bulgaria	Entrepreneur	http://migration.mvr.bg	1	1	0	n	n	У	У	
Bulgaria	Investor program	http://www.investbulgaria.eu/	1	1	0	n	n	У	У	

Main Anglo 5 immigration countries: Canada, the US, Australia, UK and New Zealand. The websites of specific programs like Italy's new Start-up visa and Malta's Individual Investor Program are also very well rated. Northern European countries also generally have very wellorganized websites, making the search for information quick and effortless.

Many still do not have an English-language website or even email contacts, which in this day in age is a minimum standard.

COUNTRY	PROGRAM	WEBSITE	VISUAL	FACILITY TO NAVIGATE	INFORMATION AVAILABLE	PROCESSING TIME	STATISTICS	EMAIL CON- TACTS	ENGLISH WEBSITE	NOTE
Cambodia	CBI	http://news.gdi.gov.kh/dept6/	2	2	1	n	n	У	n	
Canada	BC- Immigrant Entrepreneur	https://www.welcomebc.ca/	4	5	5	У	n	У	У	
Canada	Federal Start-up Visa	http://www.cic.gc.ca/	4	5	5	У	У	У	У	
Canada	Ontario- Immigrant Entrepreneur	http://www.ontarioimmigration.ca/	4	5	4	n	n	У	У	
Canada	Quebec Entrepreneur Program	http://www.micc.gouv.qc.ca/	2	3	4	У	У	У	У	
Cayman Islands	Independent Means	http://www.immigration.gov.ky	4	4	4	n	n	У	У	
Chile	Investor Capital Area	http://www.extranjeria.gob.cl/	3	3	2	У	У	n	n	
Comoros	CBI	http://gouvernement.km/	4	4	4	У	n	n	У	
Costa rica	Investor	http://www.migracion.go.cr/	3	3	2	У	У	У	n	
Cyprus	CBI	http://www.moi.gov.cy	1	3	4	У	n	У	У	
Czech Republic	Long term Visa	http://www.mvcr.cz/	2	3	4	У	n	У	У	
Denmark	Start up (Self-employed)	http://www.nyidanmark.dk/	3	4	5	У	У	У	У	
Dominica	CBI	http://cbiu.gov.dm/	3	4	4	У	n	У	У	
Fiji	Assured Income	http://www.immigration.gov.fj/	2	2	1	n	n	У	У	
Finland	Self Employed	http://www.migri.fi/	4	4	4	У	У	У	У	Finland
France	CRCEE	http://www.immigration-professionnelle.gouv.fr/	4	2	2	n	n	n	У	
France	Passport Talent	http://vosdroits.service-public.fr/	3	3	1	n	n	n	n	The most that offe informat too heav to acces
Germany	Self Employed	http://www.bamf.de/	4	4	1	n	У	У	У	The fede
Germany	Self Employed	http://www.berlin.de/	3	3	2	У	n	У	n	The fede
Gibraltar	HNWI Residence	info@financecentre.gov.gi	4	3	2	У	n	У	У	
Greece	Golden Visa	http://www.investingreece.gov.gr/	4	4	4	У	У	У	У	The Inve informat to naviga
Grenada	CBI	http://www.grenadacbi.org/	4	4	4	У	n	У	У	
Hong Kong	Entrepreneur	http://www.immd.gov.hk/	3	4	4	У	У	У	У	
Hungary	Settlement Permit	http://www.bmbah.hu/	3	4	3	У	n	У	У	
Iceland	Work Permit	http://utl.is/	4	4	4	У	У	У	У	Since the permit p
Indonesia	Investor	http://www.imigrasi.go.id/	2	3	2	У	n	У	У	Few link
Ireland	Immigrant Entrepreneur Programme	http://www.inis.gov.ie/	3	3	4	У	n	У	У	
Italy	Elective residence	http://www.esteri.it/	3	2	1	У	У	У	У	
Italy	Self-Employed - Start-up	http://italiastartupvisa.mise.gov.it	5	5	4	У	У	У	У	
Japan	Business Manager	http://www.immi-moj.go.jp/	4	2	3	У	n	У	У	
Jersey	High Value Residency	http://www.locatejersey.com/	5	4	3	У	n	У	У	Stats we
Latvia	Individual Merchant	http://www.pmlp.gov.lv/	3	3	4	У	У	У	У	
Liechstenstein	Residency without gainful employment	http://www.llv.li	4	4	2	У	n	У	n	
Luxembourg	Private Reasons	http://www.guichet.public.lu	4	4	4	У	У	У	У	

## GLOBAL RESIDENCE Government Report 2017

stat system is great.	stat	syste	m is	great.
-----------------------	------	-------	------	--------

nost painful website to navigate. There are 4-5 different website offer information, each with different level of authority. Looking for nation on them is a paraidox because information is either scarce or eavy as they just dump reference links to the law at every turn, easy cess or terribly hard to find.

ederal immigration website is greatly lacking in information.

deral immigration website is greatly lacking in information.

vestment Greece site provides pamphlet with all the required ation. The government website for immigration is a bit more painful gate and is not in English. It does provide statistics.

here isn't a specific program, self-employed fall into the work pool.

nks to pages didn't work. Stats never loaded properly.

vere provided on demand

COUNTRY	PROGRAM	WEBSITE	VISUAL	FACILITY TO NAVIGATE	INFORMATION AVAILABLE	PROCESSING TIME	STATISTICS	EMAIL CON- TACTS	ENGLISH WEBSITE	NOTE
Macau	Major Investment	http://www.ipim.gov.mo/	3	4	3	n	У	У	У	Process
Malaysia	Investor	http://www.imi.gov.my/	3	2	1	n	n	n	У	
Malaysia	Malaysia My Second Home	http://www.mm2h.gov.my/	3	4	4	У	У	У	У	
Malta	Global Residence Programme	ird.gov.mt/	2	5	4	У	n	У	У	
Malta	Individual Investor Programme	http://iip.gov.mt/	5	5	4	У	n	У	У	
Mauritius	Investor	http://www.investmauritius.com/	4	3	3	У	n	У	У	
Mauritius	Property Development Scheme	op.investmauritius.com	2	3	3	n	n	У	У	
Monaco	Carte de Sejour	http://en.service-public-particuliers.gouv.mc/	4	5	4	У	n	У	У	
Morocco	Carte de Sejour	http://www.service-public.ma	2	3	1	n	n	n	У	
Netherlands	Wealthy Foreign National	www.ind.nl	4	4	5	У	n	n	У	Email co
New Zealand	Global Impact Entrepreneur	https://www.ehf.org/	5	4	5	У	У	n	У	Email co
New Zealand	Investor	http://www.immigration.govt.nz/	5	4	5	У	У	У	У	
Norway	Self Employed	http://www.udi.no/	4	5	4	У	У	У	У	Applicat situation
Panama	Investor	http://www.migracion.gob.pa/	2	2	2	n	У	n	n	
Peru	Investor	www.migraciones.gob.pe	2	3	2	У	n	У	y∕n	The web contact
Portugal	Golden Residency	http://www.sef.pt/	2	3	3	У	У	У	У	
Romania	Residence for Commercial Activities	http://igi.mai.gov.ro	2	2	2	У	n	У	У	Stats are
Russia	Entrepreneur	http://www.fms.gov.ru/	4	4	2	У	n	n	n	There ar
Saint Kitts and Nevis	CBI	http://www.ciu.gov.kn/	4	4	4	У	n	У	У	
Seychelles	Investor	http://www.ics.gov.sc/	3	4	2	У	n	У	У	No proc
Singapore	GIP	contactsingapore.sg	4	4	4	У	n	У	У	
Slovakia	Temporary Residence-Business	http://www.foreign.gov.sk/	3	2	2	У	У	У	У	Stats giv permit is
South Korea	Big Investor	www.visa.go.kr	5	5	1	n	У	n	У	There ar subject. informat
Spain	Startup	http://www.investinspain.org	2	2	2	У	У	У	У	Stats ab
St Lucia	CBI	https://www.cipsaintlucia.com	5	5	5	У	У	У	У	
Sweden	Self Employed	www.migrationsverket.se	4	4	4	У	У	У	У	
Switzerland	Self-Employed (Geneva)	http://www.ge.ch/	2	2	2	n	n	У	n	The fede cantons
Switzerland	Self-Employed (Lausanne)	http://www.vd.ch/	2	2	1	n	n	n	n	The fede cantons
Switzerland	Self-Employed (Zurich)	http://www.ma.zh.ch/	4	2	1	n	n	У	n	The fede
Taiwan	Investor	https://www.immigration.gov.tw	2	3	2	n	n	n	У	Numero
Thailand	Investor	http://www.immigration.go.th/	2	3	3	У	n	n	У	Numero
Turks and Caicos Islands	PRC	https://www.gov.tc/bordercontrol/	4	4	3	У	n	У	У	

sing time for investment project proposal is not listed.

contact is an online form

contact is an online form

ation can be moved in front of the queue for life threatning ons. Stats are abondant but not precise enough.

ebsite facilitate google translate on its page. No general email t

re not up to date

are no specific category for the stats

ocessing time for PR or citizenship

give total # of permit in circulation under business and not the # of it issued per year

are 5-6 differents government website offering information on the t. None of them offering sufficient information. Some of the websites ation are not up-to-date and causes confusion.

about the number of permit in circulation

deral website barely has any information and refers you to the s. Who's information is scarce and painful to acces.

ederal website barely has any information and refers you to the ns. Who's information is scarce and painful to acces.

deral website barely has any information and refers you to the s. Who's information is scarce and painful to acces.

erous stats were available but none we were looking for

rous stats were available but none we were looking for

COUNTRY	PROGRAM	WEBSITE	VISUAL	FACILITY TO NAVIGATE	INFORMATION AVAILABLE	PROCESSING TIME	STATISTICS	EMAIL CON- TACTS	ENGLISH WEBSITE	NOTE
UAE	Business Investor	http://www.adnrd.ae	2	1	1	n	n	У	limited	
UAE	Business Investor	http://dnrd.ae/	1	1	1	n	n	У	limited	The both the Real when it c make the very pain accessib
UK	Tier 1 - Investor & Entrepreneur	www.gov.uk	4	4	5	У	У	n	У	
Uruguay	Retirement	migracion.minterior.gub.uy	2	3	0	n	n	У	n	
US	EB-5	http://www.uscis.gov/	4	5	5	У	У	У	У	
Vanuatu	Capital Investment Immigration Plan	http://vancitizenship.gov.vu/	3	4	2	У	n	У	У	



## GLOBAL RESIDENCE Government Report 2017

oth scheme are well establish but no information is available on eal Estate scheme. The business investor scheme is well explained it comes to setting up a business but hardly anything is available to the link between settingup and residence. The UAE websites are ainful to navigate, specially Dubai's Foreigners Affairs which was not sible when we tried and close to impossible to navigate.





Stephane Tajick Consulting 1414 Chomdey, 1033 Montreal, Oc H3H 0A2, Canada www.stephanetconsulting.com st@stephanetconsulting.com

www.globalresidenceindex.com info@qlobalresidenceindex.com

#### Disclamer

Stephane Tajick Consulting and Best Development Group Ltd, (the 'business') is a provider of demographic consultancy data for relocating purposes.

The business, publishing this report, shall not be held liable under any law of tort or contract for the inaccuracy or misinterpretation of any statements contained in its website or articles, or obtained through use of any of its de facto representative media pages. While Stephane Tajick Consulting strives to ensure all information and specifications, including but not limited to cost of programs and the different tax rates. Any inaccuracies, misrepresentations or outdated information put forward by Stephane Tajick Consulting and any statement provided which is not addressed to you in direct communication with the business will not, to any degree, be cause for any claim to be brought against it. You hereby unconditionally waive your right to hold the business accountable for any such outdated information and accept that any information is liable to change without prior notice, including but not exclusive to demographic data, photos, images, service and price factors which were not personally and expressly communicated to you. Changes in nation's laws and regulations are subject to certain factors which lie beyond the control of the respective owners and/or representatives. You hereby unconditionally agree to hold harmless Stephane Tajick Consulting and all related bodies and representatives, whether direct or indirect, for all of the above inaccuracy or misinterpretation of any statements contained in its website or articles, or obtained through use of any of its de facto representative media pages.